

**Transcriber's Note:** Please note that this book was published decades ago and nutritional opinion has changed in some ways. In particular, people are now generally advised not to eat raw eggs. Please use caution when following these recipes.

Arranged on a unique plan, combining helpful suggestions for appetizing, well-balanced menus, with all the newest ideas and latest discoveries in the preparation of tasty, wholesome cookery.

Written and Compiled by

### MRS. ELIZABETH O. HILLER

Founder and Principal of the Chicago Domestic Science School, and a noted writer and lecturer on culinary subjects

And the passage of years shall not dim in the least
The glory and joy of our Sabbath-day feast.
—Eugene Field

[3]

# **INTRODUCTION**



O the modern wide-awake, twentieth-century woman efficiency in household matters is quite as much a problem as efficiency in business is to the captains of industry.

How to make pure food, better food and to economize on the cost of same is just now taxing the attention and ingenuity of domestic science teachers and food experts generally. The average housewife is intensely interested in the result of these findings, and must keep in touch with them to keep up with the times and run her home in an intelligent and economical as well as healthful routine.

The eternal feminine question is, "What shall we have for dinner to-day?" It is not always the easiest thing in the world to think of a seasonable menu, nor to determine just the right combination that will furnish a meal appetizing and well-balanced in food values. Furthermore, both the expense and the amount of work entailed in preparation must be considered.

This Cook Book is especially designed to meet just that pressing daily need of the housewife. It presents for her guidance a menu for every Sunday dinner in the year; it suggests dishes which are seasonable as well as practical; it tells in a simple, intelligent manner just how these dishes can be made in the most wholesome and economical form; and the recipes have all been especially made for this book and tested by that eminent expert, Mrs. Elizabeth O. Hiller.

The title of "52 Sunday Dinners" has been given the book because Sunday dinners as a rule are a little more elaborate than the other dinners of the week, but from these menus may be gleaned helpful hints for daily use.

While climatic conditions differ somewhat in various sections of the country, we have tried to approximate the general average, so[4] that the suggestions might be as valuable to the housewife in New England as to the housewife in the West or South, or vice versa.

Simplicity, economy and wholesomeness have been given preferred attention in the preparation of these recipes, many of which are here presented for the first time.

In the interest of health and economy a number of the recipes suggest the use of Cottolene—a frying and shortening medium of unquestioned purity—in place of butter or lard. Cottolene is a vegetable shortening, pure in source and manufactured amid cleanly favorable surroundings. It is no new, untried experiment, having been used by domestic science experts and thousands of housewives for nearly twenty years; to them Cottolene for shortening and frying is "equal to butter at half the price, better and more healthful than lard—and more economical than either." We, therefore, offer no apologies for the small proportion of recipes specifying the use of Cottolene, and suggest that a trial will convince any housewife that Cottolene makes better food than either butter or lard, and is preferable from the standpoints of efficiency, economy and healthfulness.

We commend this book to your critical inspection and test, believing you will find it convenient, helpful, unique and pointing the way to better and more economical living.

THE N. K. FAIRBANK COMPANY.

# For All Shortening and Frying Use COTTOLENE



EARS ago nothing but butter or lard were used for shortening and frying; to-day the visible supply of these two products is insufficient to supply the demand, taking into consideration the amount of butter required for table use. Furthermore, as the demand increased it outgrew the supply of butter and lard, with the result that prices were materially advanced; and, incidentally, the quality has been lowered. Naturally, under such conditions scores of substitutes have been offered as shortening and frying mediums—some meritorious, but mostly inferior.

Cottolene is not offered the housewife as a cheap imitation of either butter or lard, but as a vegetable product which is superior to either for cooking purposes. Because it happens to be about half the price of butter, or less, is but an additional reason, from a purely economical standpoint, for its use. The main argument for the use of Cottolene is the purity of its ingredients and the wholesomeness of the food prepared with it.

There isn't an ounce of hog fat in Cottolene, and from cottonfield to kitchen human hands never touch the product. It is pure and absolutely free from taint or contamination from source to consumer. Packed in our patent, air-tight tin pails, Cottolene reaches you as fresh as the day it was made. Lard and butter are sold in bulk, and do not have this protection.

Cottolene is always uniform in quality, and because of its freedom from moisture it goes one-third farther than butter or lard, both of which contain about 20% of water. It is much more economical than lard: about 50% more so than butter.

Cottolene contains no salt, and is richer in shortening <u>properties</u> than either butter or lard. Two-thirds of a pound of Cottolene will give better results than a pound of either butter or lard.

Because Cottolene is made from sweet and pure oils, refined by our own special process, it makes food more digestible. Its use insures light, flaky pie-crust; it makes deliciously crisp, tender doughnuts; for cake-making it creams up beautifully and gives results equal to the best cooking butter; muffins, fritters, shortcake and all other pastry are best when made with Cottolene; it makes food light and rich, but never greasy. Cottolene heats to a higher temperature than butter or lard, and cooks so quickly the fat has no chance to soak in.

You can fry fish in Cottolene and use the remaining fat for frying potatoes or other food. The odor of fish will not be imparted to the other food fried in the fat. Cottolene is just as pure and healthful as olive oil, and is unqualifiedly recommended by leading physicians, domestic science authorities and culinary experts as wholesome, digestible and economical. The use of Cottolene in your frying and shortening will both save you money and give you better results.

# **HOW TO USE COTTOLENE**

# **The General Care of Cottolene**

Exercise the same care and judgment with Cottolene as you would with butter, lard or olive oil; keep it in a moderately cool place when not in use, just as you would butter—so that its best qualities may be preserved.

Moreover, just because you occasionally buy strong butter or rancid lard which your grocer has kept in too warm a place, you do not denounce all butter or lard and give up their use; neither would it be fair to condemn Cottolene simply because your grocer may not have kept it properly. No fat will keep sweet indefinitely without proper care.

# The Use of Cottolene for Shortening

Of course, the recipes in this book indicate the exact amount of Cottolene to be used. In your other recipes, however, a general, *and important*, rule for the use of Cottolene is:

### Use one-third less Cottolene than the amount of butter or lard given in your recipe.

For cake-baking, cream the Cottolene as you would butter, adding a little salt; *Cottolene contains no salt*. For other pastry handle exactly the same as directed for either butter or lard, using one-third less.

# The Use of Cottolene in Frying

In *sautéing*, *browning* or "*shallow frying*" (as it is sometimes called) use only enough Cottolene to grease the pan. The Cottolene should be put into the pan *while cold* and, after the bottom of the pan is once covered with the melted Cottolene, more can be added as desired. Add more fat when you turn the food.

Cottolene can be heated to a much higher temperature without burning than either butter or lard, but—unless allowed to heat gradually—the[7] Cottolene may burn and throw out an odor, just as would any other cooking-fat.

For *deep frying*, have Cottolene at least deep enough to cover, or float, the article being fried, heating slowly. For uncooked mixtures, such as doughnuts, fritters, etc., test with one-inch cubes of stale bread. The cubes of bread should brown a golden brown in one minute; or test with a bit of dough, which should rise at once to the top with some sputtering. Make this test always,—never trust your eye. The fat should be kept at an even temperature. For cooked mixtures, such as croquettes, fish balls, etc., the cube of bread should brown a golden brown in 40 seconds.

Uncooked fish and meat are better when covered with bread crumbs, to keep the crisp crust desired in frying food (see note on Egging and Crumbing under Culinary Hints, <u>Page 12</u>). The fat should be hot at first, that it may not penetrate; then reduce the heat, that the food may cook till done, without burning.

Crumbed food is usually arranged in a croquette basket before placing it in the hot fat. This prevents the food from moving about, which sometimes causes the crust to loosen from the food, allowing it to absorb the fat.

Never let the fat heat to smoking point, for then it is burning hot, and the food will burn on the outside while the inside remains raw and uncooked. Cook only three or four pieces at once, for more will chill the fat and prevent perfect frying.

After the food has been cooked by this frying method it should be carefully removed at once from the fat and drained on brown paper.

# **Care of Cottolene After Frying**

After the frying is done, the fat should be allowed to stand in a cool place to permit any sediment to settle. When cool, pour the fat carefully through a double fold of cheesecloth, or through a fine strainer. It is then ready for use.

Cottolene does not retain the taste or odor from any article whatever that may be fried in it, and it may be used over and over again. You may from time to time, add fresh Cottolene to it as your quantity diminishes, but the frying qualities of the Cottolene are not affected by the shrinkage of the fat.

[8]

# What Noted Cooking Experts Think of Cottolene.



HE high regard in which Cottolene is held by all those who have made a careful study of food preparation and food values is conclusively shown by the following testimonials received from famous authorities on Domestic Science:

# Mrs. Sarah Tyson Rorer

Principal Philadelphia Cooking School and Culinary Editor "The Ladies' Home Journal."

"I use Cottolene in every and all the ways that one would use lard, also in the preparation of sweet cakes. I consider it an important frying medium and a much more healthful product than lard."

### **Marion Harland**

Author of the famous "Marion Harland Cook Book."

"Many years ago I discontinued the use of lard in my kitchen and substituted for it—as an experiment—Cottolene, then comparatively a new product. Since my first trial of it I can truly say that it has given complete satisfaction, whether it is used alone, as 'shortening,' or in combination with butter in pastry, biscuit, etc., or in frying. I honestly believe it to be the very best thing of its kind ever offered to the American housekeeper."

# Mrs. Janet M. Hill

Editor "Boston Cooking School Magazine."

"For several years I have used Cottolene in my own kitchen and find it very satisfactory. I am glad to commend it."

### **Miss Jennie Underwood**

Superintendent The New York Cooking School.

"We have used Cottolene for some time in our classes here and are more than pleased with the results, all agreeing that it is a very valuable article. As a shortening agent in pastry, biscuit, etc., it has proved all that you claim for it, and as a frying agent it is entirely satisfactory."

# **Miss Mary Arline Zurhorst**

Principal National School Domestic Arts and Science, Washington, D. C.

"Not only have we found Cottolene invaluable as a frying agent, no matter how delicate the composition of the article to be cooked, but also as a substitute for the shortening in pastries and sweets it has no equal."

These are but a few. Other well known authorities who have tested Cottolene and recommend its use are:

# Mrs. F. A. Benson Mrs. Emma P. Ewing and Mrs. Christine Terhune Herrick

[9]

# **Eminent Physicians Endorse the Wholesomeness of Cottolene**



INE-TENTHS of all human ailments are due primarily to indigestion or are aggravated because of it. The chief cause of indigestion is food prepared with lard. The following are but brief extracts from letters received, showing the high esteem in which Cottolene is regarded as a cooking medium by physicians ranking among the highest in the profession.

# J. Hobart Egbert, A. M., M. D., Ph. D.

From an article in the "Medical Summary," entitled, "Available Facts for Consumptives and Others with Wasting Diseases."

"In cooking food, we would recommend the preparation known as 'Cottolene,' a wholesome combination of fresh beef suet and purest cottonseed oil. This preparation is both economical and convenient, free from adulteration and impurities, and dietetic experiments conclusively show that incorporated in food it yields to the body available nourishment."

# R. Ogden Doremus, M. D., LL. D.

Professor of Chemistry, Toxicology and Medical Jurisprudence, Bellevue Hospital Medical College, New York.

"As a substitute for lard, which is its purpose, Cottolene possesses all the desirable qualities of lard without having the objectionable features inherent in all products obtained from swine."

# **Dr. James Page Emery**

From an article in the "American Housekeeper" entitled "The Most Healthful of All Cooking Fats."

"Cottolene, being essentially a vegetable product, forms the most healthful and nutritious cooking medium known to the food experts and medical profession."

# Wm. Jago, F. I. C., F. C. S.

That eminent chemist, William Jago, than whom there is no higher authority on cooking fats, reports as follows from Brighton, England:

"I find Cottolene to consist practically of 100 per cent pure fat, the following being the actual results obtained by analysis: Percentage of Pure Fat, 99.982. I found the 'shortening' effect of 12 ozs. of Cottolene practically equal to that of 1 lb. best butter. For hygienic reasons, Cottolene may be used with safety as a perfectly harmless and innocuous substitute for other fats employed for dietetic purposes."

Other eminent physicians who have endorsed and recommended Cottolene are: **Henry Seffmann, M.D.**, Professor of Chemistry, Woman's Medical College of Pennsylvania, Philadelphia; **Prof. Jesse P. Battershall, Ph.S., F.C.S.**, Chemist U.S. Laboratory, New York; **Dr. Allen McLane Hamilton**, New York, N.Y.; **Dr. Edw. Smith**, Analyst New York State Board of Health.

[10]

# **HOW TO MEASURE**



NE cup, or one tablespoon, or one teaspoon, means a full measure—all it will hold of liquid, and even with the rim, or edge, of dry material. All measurements in this book are level unless otherwise stated, and *the quantities indicated are designed for a family of six persons*.

Stir up all packed materials, like mustard in its box, and sift flour before measuring. Fill cup without shaking down, and dip spoon in material, taking up a heaped measure, then with a knife scrape off toward the tip till you have level measure. Pack butter or Cottolene in cup so there will be no air spaces. A scant cup means one-eighth less and a heaped cup about one-eighth more than a level cup.

Divide a level spoon lengthwise for a half measure, and a half spoon crosswise for quarters or eighths. A pinch means about one-eighth, so does a saltspoon; less means a dash or a few grains.

A rounded tablespoon means filled above the rim as much as the spoon hollow below, and equals two of level measure. It also equals one ounce in weight, and two rounded tablespoons if put together would heap a tablespoon about as high as would an egg, giving us the old-time measure of "butter size of an egg," or two ounces, or one-fourth the cup.

Except in delicate cake, or where it is creamed with sugar, and in pastry—where it should be chilled to make a flaky crust, COTTOLENE or butter may be most quickly and economically measured after it is melted. Keep a small supply in a granite cup, and when needed, stand the cup in hot water, and when melted, pour the amount desired into the spoon or cup. For all kinds of breakfast cakes, it is especially helpful to measure it in this way.

Soda, baking powder, spices, etc., are generally measured with a teaspoon, level measure, for this gives the proportional amount needed for the cup measure of other materials.

### STANDARD TABLE OF WEIGHTS AND MEASURES

(All measurements are made level)

#### Liquids

60 drops	= 1 teaspoon
3 teaspoons	= 1 tablespoon
1 tablespoon	= ½ ounce
4 tablespoons	= 1/4 cup or 1/2 gill
2 gills	= 1 cup
2 cups	= 1 pint
2 cups milk or water	= 1 pound

#### **Solids**

2 tablespoons flour	= 1 ounce
4 cups flour	= 1 pound or 1 quart
2 solid level cups of butter or Cottolene	= 1 pound
½ solid level cup butter	$= \frac{1}{4}$ pound
2 tablespoons granulated sugar	= 1 ounce
2 cups granulated sugar	= 1 pound
2½ cups powdered sugar	= 1 pound
2 solid cups chopped meat	= 1 pound
2 tablespoons butter (solid and level)	= 1 ounce

4 tablespoons butter (solid and level)  $= \frac{1}{4}$  cup 4 tablespoons coffee = 1 ounce 9 large eggs = 1 pound

[11]

# **Time Tables for Cooking**

Baking Bread, Cakes and Puddings

Daking Dicau, Cakes and I dddings					
Loaf bread	40 to	60 m.			
Rolls, Biscuit	10 to	20 m.			
Graham gems		30 m.			
Gingerbread	20 to	30 m.			
Sponge-cake	45 to	60 m.			
Plain cake	30 to	40 m.			
Fruit cake	2 to	3 hrs.			
Cookies	10 to	15 m.			
Bread pudding		1 hr.			
Rice and Tapioca		1 hr.			
Indian pudding	2 to	3 hrs.			
Plum pudding	2 to	3 hrs.			
Custards	15 to	20 m.			
Steamed brown-bread		3 hrs.			
Steamed puddings	1 to	3 hrs.			
Pie-crust	abou	t 30 m.			
Potatoes	30 to	45 m.			
Baked beans	6 to	8 hrs.			
Braised meat	3 to	4 hrs.			
Scalloped dishes	15 to	20 m.			
<b>Baking Meats</b>					
Beef, sirloin, rare, per lb.	8 to	10 m.			
Beef, sirloin, well done, per lb.	12 to	15 m.			
Beef, rolled rib or rump, per lb.	12 to	15 m.			
Beef, long or short fillet	20 to	30 m.			
Mutton, rare, per lb.		10 m.			
Mutton, well done, per lb.		15 m.			
Lamb, well done, per lb.		15 m.			
Veal, well done, per lb.		20 m.			
Pork, well done, per lb.		30 m.			
Turkey, 10 lbs. wt.		3 hrs.			
Chickens, 3 to 4 lbs. wt. 1 to 1½					
Goose, 8 lbs.		2 hrs.			
Tame duck	40 to	60 m.			

	20.	40				
Game duck	30 to					
Grouse, Pigeons		30 m.				
Small birds	15 to					
Venison, per lb.		15 m.				
Fish, 6 to 8 lbs.; long, thin fish		1 hr.				
Fish, 4 to 6 lbs.; thick Halibut		1 hr.				
Fish, small	20 to	30 m.				
<u>Freezing</u>						
Ice Cream		30 m.				
Boiling						
Coffee	3 to	5 m.				
Tea, steep without boiling		5 m.				
Cornmeal		3 hrs.				
Hominy, fine		1 hr.				
Oatmeal, rolled		30 m.				
Oatmeal coarse, steamed		3 hrs.				
Rice, steamed	45 to					
•						
Rice, boiled	15 to					
Wheat Granules	20 to					
Eggs, soft boiled	3 to					
Eggs, hard boiled	15 to					
Fish, long, whole, per lb.	6 to					
Fish, cubical, per lb.		15 m.				
Clams, Oysters	3 to	5 m.				
Beef, corned and à la mode	3 to					
Soup stock	3 to	6 hrs.				
Veal, Mutton	2 to	3 hrs.				
Tongue	3 to	4 hrs.				
Potted pigeons		2 hrs.				
Ham		5 hrs.				
Sweetbreads	20 to	30 m.				
Sweet corn	5 to	8 m.				
Asparagus, Tomatoes, Peas	15 to	20 m.				
Macaroni, Potatoes, Spinach, Squash,						
Celery, Cauliflower, Greens	20 to	30 m.				
Cabbage, Beets, young	30 to	45 m.				
Parsnips, Turnips	30 to	45 m.				
	30 to	60 m.				
Carrots, Onions, Salsify		2 hrs.				
Beans, String and Shelled	1 to					
Puddings, 1 quart, steamed		3 hrs.				
Puddings, small		1 hr.				
Frying 1						
Croquettes, Fish Balls	2 :	1 m.				
Doughnuts, Fritters	3 to	5 m.				
Bacon, Small Fish, Potatoes	2 to	5 m.				
Breaded Chops and Fish	5 to	8 m.				

<u>Broiling</u>	
Steak, one inch thick	4 m.
Steak, one and a half inch thick	6 m.
Small, thin fish 5 to	8 m.
Thick fish 12 to	15 m.
Chops broiled in paper 8 to	10 m.
Chickens	20 m.
Liver, Tripe, Bacon 3 to	8 m.

[12]

# **HELPFUL CULINARY HINTS**

### On Methods of Cooking

Water *boiling* slowly has the same temperature as when boiling rapidly, and will do just the same amount of work; there is, therefore, no object in wasting fuel to keep water boiling violently.

Stewing is the most economical method of cooking the cheaper and tougher cuts of meats, fowl, etc. This method consists in cooking the food a long time in sufficient water to cover it—at a temperature slightly below the boiling point.

*Braising*. In this method of cooking, drippings or fat salt pork are melted or tried out in the kettle and a bed of mixed vegetables, fine herbs and seasoning placed therein. The article being cooked is placed on this bed of vegetables, moisture is added and the meat cooked until tender at a low temperature. The last half hour of cooking the cover is removed, so that the meat may brown richly.

In *broiling* and *grilling*, the object is first to sear the surface over as quickly as possible, to retain the rich juices, then turn constantly until the food is richly browned. *Pan-broiling* is cooking the article in a greased, hissing-hot, cast-iron skillet, turning often and drawing off the fat as it dries out.

*Sautéing* is practically the same as pan-broiling, except that the fat is allowed to remain in the skillet. The article is cooked in a small amount of fat, browning the food on one side and then turning and browning on the other side.

*Frying*. While this term is sometimes used in the sense of sautéing it usually consists of cooking by means of immersion in deep, hot fat. When frying meats or fish it is best to keep them in a warm room a short time before cooking, then wipe dry as possible. As soon as the food has finished frying, it should be carefully removed from the fat and drained on brown paper.

### **Egging and Crumbing Food**

Use for this dry bread crumbs, grated and sifted, crackers rolled and sifted, or soft stale bread broken in pieces and gently rubbed through croquette basket; the eggs should be broken into a shallow plate and slightly beaten with a fork to mix the white thoroughly. Dilute the eggs in the proportion of two tablespoons cold milk or water to every egg. The crumbs should be dusted on the board; the food to be fried should be lightly crumbed all over, then dipped into egg so as to cover the article entirely, then rolled again in bread crumbs. Sometimes, as in cooking fish, flour is used for the first coating in place of the crumbs, the article being then dipped into the egg mixture, then with crumbs and then fried.

### Larding

Consists of introducing small strips of fat, salt pork or bacon through uncooked meat. To lard, introduce one end of the lardoon (the small strip of fat) into a larding needle and with the pointed end take up a stitch one-half inch deep and one-half inch wide. Draw the needle through carefully so that the ends of the lardoon may project evenly over the surface of the meat. Oftentimes, however, thin slices of fat, salt pork or bacon are placed over the meat as a substitute for larding, although it does not give quite the same delicious flavor or look so attractive.

# **Marinating**

Consists of adding a pickle, composed of vinegar and oil, to the ingredients of some combination used in salad making.

### **Cleaning Cooking Utensils**

For washing dishes and cleaning pots and pans use a solution made by dissolving a teaspoonful or so of Gold Dust Washing Powder in a dish-pan full of water. If the cooking utensils have become charred or stained in cooking, sprinkle some Polly Prim Cleaner on a damp cloth and rub utensil thoroughly. After scouring, rinse the article well in hot water, and wipe dry. Use Polly Prim Cleaner also, for cleaning cutlery and for keeping the refrigerator clean and sweet.

[13]

Till music echoes o'er the dells, Play merry tunes, sing merry songs, For joy to this New Year belongs. —Raymond.

[14]

# EDITOR'S NOTE:

This menu—the first of the year—has been prepared rather more elaborately than the customary Sunday menus, with the thought that it might serve also as suggestion for a New Year's Dinner.

January First Sunday



MANGOES

SALTED NUTS

**OLIVES** 

CONSOMMÉ DUCHESS—IMPERIAL STICKS

CRAB MEAT IN TIMBALE CASES

"GREEN" GOOSE ROASTED—POTATO AND NUT STUFFING

CHANTILLY APPLE SAUCE

ONIONS AU GRATIN

ENDIVE, CELERY AND GREEN PEPPER SALAD

VANILLA ICE CREAM—CHOCOLATE SAUCE

COCOANUT CUBES—CHOCOLATE NUT CAKE

FRUIT

RAISINS

Nuts

ROQUEFORT CHEESE—WATER BISCUIT

CAFÉ NOIR

OYSTERS ON THE HALF SHELL

3 dozen oysters.

2 lemons cut in quarters.

Salt, pepper, Tobasco, horseradish and Tomato catsup.

PROCESS: If possible, have the little Blue Points. Open, loosen, and leave them on the lower shell. Fill soup plates with shaved ice and arrange shell on ice having the small end of shells point toward center of the plate. Wash lemons, cut in quarters, remove seeds and serve one-quarter in center of each plate. Garnish with sprays of parsley arranged between the shells. Pass

remaining ingredients on a small silver tray, or a cocktail dressing may be made and served in a small glass dish and passed to each guest.[15]

# **CONSOMMÉ DUCHESS**

Consommé served with a meringue, prepared as follows: Beat the whites of eggs very stiff and drop by heaping tablespoonsful into milk heated to the scalding point in a shallow vessel (a dripping pan is the best), using care that milk does not scorch. Turn each spoonful, allowing it to cook, until it sets. Place one of these individual meringues on the top of each service of consommé, and sprinkle with finely chopped parsley. Serve with Imperial Sticks.

### **IMPERIAL STICKS**

Cut stale bread in one-third inch slices, remove the crusts. Spread thinly with butter. Cut slices in one-third inch strips, put on a tin sheet and bake until a delicate brown in a hot oven. Pile "log cabin" fashion on a plate covered with a doily, or serve two sticks on plate by the side of cup in which soup is served.

### **CRAB MEAT IN TIMBALE CASES**

8 Timbale cases.

2 cups crab meat.

3 tablespoons butter.

3 tablespoons flour.

Yolks 2 eggs.

1 tablespoon onion finely chopped.

Salt, pepper, paprika.

Few grains each cayenne, mustard and nutmeg.

2 cups hot thin cream.

PROCESS: Melt butter in a sauce pan, add onion and cook five minutes without browning, stirring constantly. Add flour and stir until well blended. Add hot cream gradually, continue stirring, add seasoning to taste. Remove from range and add egg yolks slightly beaten. Reheat crab meat in sauce (over hot water). Serve in Swedish Timbales.

### **SWEDISH TIMBALES**

1 cup flour.

½ teaspoon salt.

1 teaspoon sugar.

1 egg.

 $^{2}/_{3}$  cup milk.

1 tablespoon olive oil.

PROCESS: Mix and sift flour, salt and sugar, add milk slowly, stirring constantly, add well beaten egg and olive oil. Mixture should be very smooth, strain and let stand over night. Heat a[16] timbale iron in hot Cottolene, drain and dip iron into batter, (having batter in a small pitcher), place in hot Cottolene and fry until crisp and delicately browned. Remove from iron and invert on brown paper. These dainty cases are for all kinds of creamed mixtures. They are used instead of patty shells or croustades.

# ROAST GOOSE PREPARING THE GOOSE FOR THE OVEN

Singe, and remove all pin feathers. Before drawing the bird give it a thorough scrubbing with a brush, in a warm Fairy soap solution. This is very necessary for it cleans off all dirt that becomes mixed with the oily secretions, and opens and cleanses the pores that the oil may be more readily extracted. Draw and remove everything that can be taken out, then rinse thoroughly and wipe inside and out, with a clean crash towel; sprinkle the inside lightly with salt, pepper, and powdered sage. (The latter may be omitted.)

Stuff with the following mixture and truss as turkey.

### POTATO AND NUT STUFFING

(FOR ROAST GOOSE OR DUCK)

4 cups hot mashed potatoes.

2½ tablespoons finely chopped onion or chives.

1 cup English Walnut meats chopped moderately.

½ teaspoon paprika.

11/4 teaspoon salt.

½ cup cream.

2 tablespoons butter.

Yolks of 2 eggs.

1 teaspoon sweet herbs if the flavor is desired.

PROCESS: Mix the ingredients in the order given and fill the body of the goose.

# **ROASTING THE BIRD**

After trussing, place the goose on a rack in a dripping pan, sprinkle with salt, cover the breast with thin slices of fat salt pork, and place in the oven. Cook three-quarters of an hour, basting often with the fat in the pan. Then remove pan from oven and drain off all the fat. Remove the slices of pork and sprinkle again with salt and dredge with flour and return to oven. When the flour is delicately browned, add one cup of boiling water and baste often;[17] add more water when necessary. Sprinkle lightly with salt and again dredge with flour. Cook until tender, from one and one-half to three hours, according to the age of the bird. If you have a very young goose it is infinitely better to steam or braise it until tender, then dredge it with salt and flour and brown it richly in the oven. Serve on a bed of cress, garnish with Baked Snow or Jonathan apples.

### **CHANTILLY APPLE SAUCE (WITH HORSERADISH)**

Pare, core and cut in quarters, five medium-sized Greenings. Cook with very little water; when quite dry, rub through a fine purée strainer. To the pulp add one-half cup granulated sugar, five tablespoons grated horseradish, then fold in an equal quantity of whipped cream. Serve at once with roast goose, ducks or goslings.

## **ONIONS AU GRATIN**

Cook one quart of uniform-sized, silver-skinned onions in boiling salted water. When quite tender, drain and turn into a baking dish; cover with Cream Sauce (see <u>Page 151</u>), sprinkle the top with fine buttered cracker crumbs and finish cooking. Brown crumbs delicately.

## ENDIVE, CELERY AND GREEN PEPPER SALAD

Select crisp, well-bleached heads of endive, separate the leaves, keeping the green leaves separate from the bleached; wash and dry. Dispose the leaves on individual plates of ample size. Arrange the green leaves first, then the bleached leaves until a nest has been formed; fill the centers with the hearts of celery cut in one-half inch pieces. Cut a slice from the stem end of crisp red and green peppers, remove the seeds and veins and cut in the thinnest shreds possible, using the shears. Strew these shreds over each portion and, just before serving, marinate each with French Dressing.

## **VANILLA ICE CREAM**

3/4 cup sugar.
 1/3 cup water.
 1 quart cream.
 11/2 tablespoons vanilla.
 [18]

PROCESS: Make a syrup by boiling sugar and water three minutes. Cool slightly and add to cream, add vanilla and freeze in the usual way. Pack in a brick-shape mold. Bury in salt and ice, let stand several hours. Remove from mold to serving platter and pour around each portion Hot Chocolate Sauce.

### **HOT CHOCOLATE SAUCE**

Melt two squares chocolate in a sauce-pan, add one cup sugar, one tablespoon butter and two-thirds cup boiling water. Simmer fifteen minutes. Cool slightly and add three-fourths teaspoon vanilla.

### **COCOANUT CUBES**

Use recipe for Bride's Cake (see recipe on <u>Page 175</u>). Bake in a sheet. When cool cut in two-inch cubes and cover each cube with Boiled Frosting; sprinkle thickly with fresh grated cocoanut.

### CHOCOLATE NUT CAKE

<sup>1</sup>/<sub>3</sub> cup Cottolene.

2 cups sugar.

4 eggs.

1 cup milk.

 $2^{1}/_{3}$  cups flour.

4 teaspoons baking powder.

¼ teaspoon salt.

2 squares chocolate melted.

<sup>3</sup>/<sub>4</sub> cup English walnut meats broken in pieces.

½ teaspoon vanilla.

PROCESS: Cream Cottolene, add gradually one cup sugar, stirring constantly. Beat egg yolks thick and light, add gradually remaining cup of sugar; combine mixtures. Add melted chocolate. Mix and sift flour, baking powder and salt; add to first mixture alternately with milk. Add nut meats and vanilla, then cut and fold in the whites of eggs beaten stiff. Turn into a well-greased tube pan and bake forty-five minutes in a moderate oven. Cool and spread with boiled frosting.[19]

January Second Sunday



CONSOMMÉ WITH EGG BALLS

CELERY

**OLIVES** 

Breaded Sea Bass—Sauce Tartare

NORWEGIAN POTATOES

STEWED TOMATOES

CABBAGE RELISH

LEMON PIE

CHEESE

CAFÉ NOIR

# CONSOMMÉ WITH EGG BALLS

To six cups of hot Consommé add egg balls, serving three or four in each portion.

### **EGG BALLS**

1 hard cooked egg.

1/8 teaspoon salt.

Few grains pepper.

Few drops onion juice.

1 teaspoon thick cream.

½ teaspoon finely chopped parsley.

PROCESS: Mash yolk, rub through a sieve, add finely chopped white, seasonings, parsley and cream. Moisten with some of the yolk of a raw egg until of the consistency to handle. Shape with the hands in tiny balls and poach two minutes in boiling water or a little consommé. Remove with skimmer. Serve at once.

### **BREADED SEA BASS**

Remove the skin from a sea bass, bone and cut fillets in pieces for serving. Rub over with the cut side of a lemon, sprinkle with salt, pepper, dredge with flour. Dip in egg (diluted with two tablespoons cold water) then in fine cracker crumbs; repeat. Place in croquette basket and fry in deep, hot Cottolene. Drain, arrange on hot serving platter. Garnish with Norwegian Potatoes, parsley and slices of lemon. Serve Sauce Tartare in a sauce boat.

(For recipe for Sauce Tartare see page 84.)[20]

### NORWEGIAN POTATOES

Wash, scrub and pare six medium size potatoes. Cook in boiling salted water until tender. Drain, pass through ricer. Add six anchovies drained from the oil in bottle and cut in one-fourth inch pieces, one-half teaspoon finely chopped parsley, one-half teaspoon French mustard, salt if necessary, one-eighth teaspoon pepper, a few grains nutmeg, two tablespoons butter, and yolks two eggs slightly beaten. Beat thoroughly, place on range and cook slowly three minutes, stirring constantly. Remove from range, spread mixture on plate to cool, then mold like small eggs. Roll in crumbs, egg and crumbs. Arrange in croquette basket and fry a golden brown in deep, hot Cottolene.

### STEWED TOMATOES

To one can of hot tomatoes add two-thirds cup toasted bread crumbs. Season with salt, few drops Tobasco sauce, two tablespoons sugar, and one-fourth cup butter. Heat to boiling point and turn into hot serving dish.

### **CABBAGE RELISH**

Chop crisp, white cabbage very fine (there should be two cups). Chop one green pepper and one medium-sized Bermuda onion the same. Mix well and season with one teaspoon salt, one-eighth teaspoon black pepper, one teaspoon celery seed and three tablespoons sugar. Dilute one-fourth cup vinegar with two tablespoons cold water; add to relish. Chill and serve in crisp lettuce leaves.

### **LEMON PIE**

3/4 cup sugar.

1 cup boiling water.

2 tablespoons cornstarch.

2 tablespoons flour.

2 egg yolks slightly beaten.

4 tablespoons lemon juice. Grated rind one lemon. 1 teaspoon butter. Few grains salt.

PROCESS: Mix sugar, cornstarch, flour and salt, add boiling water gradually, stirring constantly. Cook over hot water until mixture thickens; continue stirring. Add lemon juice, rind, butter,[21] and egg yolks. Line a pie pan with Rich Paste, wet edges, and lay around a rim of pastry one inch wide; flute edge. Cool mixture and turn in lined pan. Bake in a moderate oven until crust is well browned. Remove from oven, cool slightly, spread with meringue, return to oven to bake and brown meringue.

### **MERINGUE**

Whites 2 eggs. 2 tablespoons powdered sugar.

½ teaspoon lemon or orange extract.

PROCESS: Beat whites until stiff and dry; add sugar by the teaspoonful; continue beating. Add flavoring, drop by drop. Spread unevenly over pie and bake fifteen minutes in a slow oven; brown the last five minutes of baking.

# CAFÉ NOIR (AFTER-DINNER COFFEE)

To prepare after-dinner coffee, use twice the quantity of coffee or half the quantity of water, given in recipe for Boiled Coffee (see <u>Page 30</u>). This coffee may be prepared in the Percolator, following the directions given in the foregoing. Milk or cream is not served with black coffee. Serve in hot after-dinner coffee cups, with or without cut loaf sugar.

[22]			
January Third Sunday			



NOODLE SOUP

BOILED BEEF—HORSERADISH SAUCE

**BAKED POTATOES** 

MACARONI WITH TOMATO SAUCE

#### CHIFFONADE SALAD

#### STEAMED COTTAGE PUDDING

BANANA SAUCE

Coffee Tea

### **NOODLE SOUP**

2 quarts Chicken Consommé.1 teaspoon finely chopped parsley.1 recipe noodles cut very fine (see below).

PROCESS: Cook fowl same as for Boiled Fowl (do not tie in cheese cloth). Drain fowl from stock, and strain. When cold, remove fat, and clear. Reheat, add noodles, and simmer twenty minutes. Sprinkle with parsley and serve very hot.

## **NOODLES**

1 egg. ½ teaspoon salt. Flour. Few grains nutmeg.

PROCESS: Beat egg slightly, add seasonings, add flour enough to make a stiff dough. Knead on a floured board until smooth and elastic. Roll out on a sheet as thin as paper, cover and let stand for half an hour. Roll loosely and cut the desired width, either in threads or ribbons, unroll and scatter over board; let lay half an hour. Cook in boiling, salted water fifteen minutes, drain and add to soup. Noodles may be cooked in Consommé twenty minutes but the soup will not be as clear as when noodles are cooked previously.[23]

#### **BOILED BEEF**

Have five pounds of beef, cut from the face of the rump. Wipe meat, sprinkle with salt, pepper, and dredge with flour. Brown richly in an iron skillet in some of its own fat tried out, turning often. Remove to kettle and cover with boiling water. Add one tablespoon salt, one-half teaspoon peppercorns, a bit of bay leaf, one carrot sliced, one turnip sliced, and one-half onion sliced. Add two sprays each of parsley and thyme and one of marjoram. Cover and heat to boiling point. Skim when necessary. Reduce heat and simmer until meat is tender (four or five hours). Remove to serving platter. Strain stock and use for soup or sauces. Serve meat with hot Horseradish Sauce. (For recipe see page 51.)

### MACARONI WITH TOMATO SAUCE

Cook one cup macaroni, broken in inch pieces, in boiling salted water twenty minutes. Drain, and pour over cold water to separate pieces. Mix with one and one-half cups Tomato Sauce. Add one-half cup grated cheese. Turn into a buttered baking dish, cover with buttered crumbs, bake twenty minutes in a hot oven.

# **TOMATO SAUCE**

1 half can tomatoes.

<sup>1</sup>/<sub>8</sub> teaspoon soda.

1 teaspoon sugar.

6 peppercorns.

2 cloves.

Slice onion.

Bit of bay leaf.

½ teaspoon salt.

Few grains cayenne.

4 tablespoons butter.

3 tablespoons flour.

1 cup Brown Stock.

PROCESS: Heat tomatoes to boiling point; add soda and the seven ingredients following. Cook twenty minutes. Rub through a purée strainer, add stock. Brown butter in a sauce-pan, add flour and continue browning, stirring constantly. Add hot tomato mixture slowly, mix well, and pour over Macaroni.

### **CHIFFONADE SALAD**

Cut the hearts of celery in one-inch pieces, cut pieces in straws to fill one cup. Remove the pulp from grape fruit, leaving each[24] half-section in its original shape. There should be one cup. Peel and chill four medium-sized tomatoes (Southern or hot-house at this season), cut in slices. Cut the bleached leaves of Chicory in pieces for serving, arrange in nests on serving dish, and arrange other ingredients in separate mounds in the nests. Marinate with French Dressing, and garnish each with chopped parsley, green and red sweet peppers cut in thread-like strips, and sprays of pepper-grass or parsley. Pass Mayonnaise Dressing.

### **STEAMED COTTAGE PUDDING**

3 tablespoons Cottolene.

1 cup sugar.

2 eggs.

1 cup milk.

2 cups flour.

3 teaspoons baking powder.

¼ teaspoon salt.

PROCESS: Cream Cottolene, add sugar gradually, stirring constantly, add yolks of eggs beaten very light. Mix and sift flour, baking powder and salt, add to first mixture alternately with milk;

cut and fold in the stiffly beaten whites of eggs. Turn in a well-buttered tube mold, and steam one and one-half hours. Serve with Vanilla, Strawberry, or Banana Sauce.

# **BANANA SAUCE**

1 cup water.
½ cup sugar.
Pulp 3 bananas.
3 tablespoons lemon juice.
2 eggs well beaten.
Few grains salt.
Few gratings lemon rind.

PROCESS: Make a syrup by boiling water and sugar ten minutes. Rub bananas through a sieve, add remaining ingredients and beat until well blended and light. Pour on hot syrup slowly, beating constantly. Serve hot. Pulp of peaches or apricots may be used in place of bananas.

[25]			
January Fourth Sunday			



CORN CHOWDER

CRISP SODA CRACKERS

OX JOINTS EN CASSEROLE

BOILED RICE PARSNIPS SAUTÉD IN BUTTER

CHEESE AND PIMENTO SALAD

AMBROSIA ANISE WAFERS

**C**OFFEE

### **CORN CHOWDER**

2 cups cooked corn cut from cob, or

1 can of corn.

1 cup salt pork cubes.

1 cup potatoes cut in cubes.

½ onion sliced.

3 cups water.

2 cups scalded milk.

1 tablespoon butter.

1 tablespoon flour.

<sup>2</sup>/<sub>3</sub> cup cracker crumbs.

Salt, Pepper.

PROCESS: Cut salt pork in one-fourth inch cubes and try out in a frying pan; add onion, and cook until yellow. Pare and cut potatoes in one-half inch cubes, parboil five minutes. Add to onion, with corn and water; cover and cook twenty minutes or until potatoes are soft. Melt butter in a sauce-pan, add flour, stir to a smooth paste, pour some of the milk on slowly, stirring constantly. Combine mixtures; add crumbs and seasonings. Serve for dinner in cups or in small "nappies."

### **OX JOINTS EN CASSEROLE**

Separate ox-tails at joints, parboil five minutes; then rinse thoroughly. Sprinkle with salt, pepper, and dredge with flour. Melt one-fourth cup butter in frying pan, add three slices onion and[26] joints, sauté until joints are well browned. Remove joints and onion; to fat add one-fourth cup flour, brown slightly, stirring constantly. Add slowly two cups of Brown Stock, or water and a large can of tomatoes. Add one-half tablespoon salt and one-fourth teaspoon pepper. Turn into an earthen casserole, or Dutch oven, cover, place in oven and simmer slowly three to four hours. Add more moisture if necessary. Remove joints, strain liquor, return joints to liquor, add one cup each carrot and turnip cut in straws and parboiled in boiling, salted water ten minutes, and set in oven to complete cooking. Serve in Casserole or in a deep platter surrounded with a border of boiled rice.

### **BOILED RICE**

Wash one cup of rice, drain and add slowly to three quarts boiling salted water so as not to stop water boiling. Boil rapidly until rice is tender (twenty to twenty-five minutes). Drain in a sieve, pour over cold water to separate kernels. Turn into double boiler, and cover with a crash towel; keep hot over hot water.

# PARSNIPS SAUTÉD IN BUTTER

Wash parsnips, cover with boiling water, add salt to season. Cook until tender—thirty-five to fifty minutes. Drain and cover quickly with cold water; rub off skins with the hands. Cut in one-

fourth inch slices, sprinkle with salt, pepper; dip in flour and sauté a golden brown in hot butter. Brown on one side, then turn and brown on the other.

### **CHEESE AND PIMENTO SALAD**

Mix two cream cheeses with one-half cup finely chopped pimentos. (Drain pimentos from liquor in can, and dry them on crash towel.) Add one tablespoon finely chopped chives or onion, one-half teaspoon finely chopped parsley, season with salt and cayenne. Moisten with thick cream, and pack solidly in prepared green pepper-cups. Set aside in a cold place for several hours. With a sharp knife cut in thin slices crosswise. Arrange two slices on crisp lettuce leaves; serve with French Dressing.[27]

### **AMBROSIA**

6 sweet Florida oranges. 1 cocoanut grated. 4 plantains (red bananas). 1/3 cup fine table Sherry wine. 1/4 cup lemon juice. Bar sugar.

PROCESS: Peel the oranges, separate the sections, remove the tough membrane and seeds. Dispose a layer of orange pulp in bottom of shallow, glass, serving-dish, sprinkle with wine and lemon juice and sugar, strew with cocoanut and a layer of thinly sliced banana. Repeat until all ingredients are used, having a thick layer of cocoanut on top. The fruit should be piled in cone shape. Chill and serve with dainty cakes, macaroons, Anise wafers, etc.

### **ANISE SEED WAFERS**

1/3 cup Cottolene.
1 cup granulated sugar.
3 eggs.
2 cups flour.
3 teaspoons anise seed.
1/4 teaspoon nutmeg.
1/2 teaspoon salt.
Flour.

PROCESS: Cream Cottolene, add sugar gradually, add egg yolks, one at a time, beating constantly. Beat whites of eggs stiff, add to first mixture alternately with flour mixed and sifted with anise seed, nutmeg and salt. Add just enough extra flour to dough to roll very thin. Shape with small, fluted cutter, and bake in a quick oven.

[28]
Ianuary Fifth Sunday



### CONSOMMÉ WITH RICE BALLS

BRAISED BEEF TONGUE—SAVORY SAUCE

BAKED POTATOES BERMUDA ONIONS, BUTTER SAUCE

CREAMED CELERY

FLORIDA SALAD

YANKEE PLUM PUDDING—VANILLA SAUCE

COFFEE

# OYSTERS ON THE HALF SHELL

(For recipe see <u>Page 14</u>.) Serve small cress or cucumber sandwiches with this course.

# CONSOMMÉ WITH RICE BALLS

To six cups of hot Consommé, (for recipe see Page 149), add Rice Balls.

### **RICE BALLS**

1 cup cold, cooked rice.

2 tablespoons flour.

1 teaspoon grated onion.

1 teaspoon finely chopped parsley.

1 egg slightly beaten.

Salt, pepper, cayenne.

PROCESS: Warm rice slightly and rub through a sieve, add flour, seasonings, and bind together with egg. Measure mixture by the teaspoonful. Roll in small balls. Poach until firm on outside in boiling salted water. Remove with skimmer and drop into clear, hot soup.[29]

# **BRAISED BEEF TONGUE**

Order a fresh tongue. Wash and put tongue in a kettle, cover with boiling water; cook slowly two to three hours. Remove tongue from water, peel off skin, and trim off roots. Place in Dutch oven or deep earthen dish, and surround with one-half cup each carrot, turnip, celery and onion, cut in half-inch dice, one green pepper (seeds and veins removed) cut in shreds, and two sprays parsley. Pour over one quart of Brown Sauce seasoned with one-half tablespoon Worcestershire sauce. (Stock in which tongue was cooked may be used for making sauce.) Cover closely and simmer slowly (do not allow sauce to boil) two hours or until tongue is tender. Serve on hot platter. Surround with sauce.

### **BAKED POTATOES**

(For recipe see <u>Page 140</u>.)

### **BERMUDA ONIONS WITH BUTTER SAUCE**

Peel the desired number of Bermuda onions. Cover with boiling water. Heat to boiling point, boil five minutes, drain; repeat. Then cover with boiling salted water, and cook until tender (from forty-five minutes to one hour). Drain well. Dot over with bits of butter, finely chopped parsley, and pepper. Serve hot.

### **CREAMED CELERY**

Wash, scrape and cut celery in one-half inch pieces. Cook in boiling salted water until tender; drain. (There should be two cups.) Cut a slice from the stem end of one green or red pepper, remove the seeds and veins. Parboil pepper eight minutes; drain and chop half the pepper fine. Add to celery, and reheat in one cup of White Sauce.

#### FLORIDA SALAD

Remove the peel from six large Florida Navel oranges. Separate the sections, and peel off the membrane, keeping the pulp in its original shape. Cut each section crosswise once. Dispose the orange cubes equally in nests of lettuce-heart leaves. Arrange the [30] halves of English walnuts over these and marinate with French Dressing, using lemon and orange juice, also some of the fine orange pulp, in place of vinegar. Sprinkle with paprika.

### YANKEE PLUM PUDDING

<sup>2</sup>/<sub>3</sub> cup Cottolene.

1 cup N. O. molasses.

3 cups flour.

1½ teaspoons soda.

1 teaspoon cinnamon.

½ teaspoon cloves.

½ teaspoon nutmeg.

½ teaspoon salt.

1 cup sweet milk.

1 cup seeded shredded raisins.

1 cup English Walnut meats broken in pieces.

PROCESS: Cream Cottolene, add molasses; mix and sift flour, soda, spices and salt; add alternately with milk, reserving enough flour to dredge raisins and nut meats; mix well and turn in buttered molds. Steam three hours. Serve with Brandy or Vanilla Sauce. (For recipe Vanilla Sauce see Page 136.)

## **BOILED COFFEE**

1 cup medium ground coffee.White 1 egg.6 cups boiling water.1 cup cold water.

PROCESS: Scald a granite-ware coffeepot. Beat egg slightly and dilute with one-half cup cold water, add to coffee and mix thoroughly. Turn into coffeepot and add boiling water, stir well. Place on range; let boil five minutes. If not boiled sufficiently, coffee will not be clear; if boiled too long, the tannic acid will be extracted, causing serious gastric trouble. Stuff the spout of pot with soft paper to prevent the escape of aroma. Stir down, pour off one cup to clear the spout of grounds, return to pot. Add remaining half-cup cold water to complete the clearing process. Place pot on back of range for ten minutes, where coffee will not boil. Serve immediately. If coffee must be kept longer, drain from the grounds and keep just below boiling point.

[31]

Variety's the very spice of life, That gives it all its flavor. —Cowper.

[32]

February First Sunday



**GRAPE-FRUIT COCKTAILS** 

TOMATO BOUILLON

LAKE TROUT BAKED IN PAPER BAG

SAUCE À L'ITALIENNE

FRENCH FRIED POTATOES

BRUSSELS SPROUTS

FRENCH ENDIVE—FRENCH DRESSING

EGGLESS RICE PUDDING—HARD SAUCE

Coffee	

# **GRAPE-FRUIT COCKTAIL**

Select heavy grape-fruit (weight means more pulp than rind). Chill, cut in halves, and remove the sections of pulp, preserving the shape of sections if possible. Remove the skins from Malaga grapes, cut in halves lengthwise, remove seeds (there should be equal quantity of both grape-fruit pulp and prepared grapes). Reserve the juice. Chill fruit thoroughly, serve in tall stem glasses, add a little juice, sprinkle each with a tablespoon bar sugar, and just before serving pour over each portion one tablespoon Sloe Gin or "Sweet" Sherry Wine.

### **TOMATO BOUILLON**

To five cups of Standard Broth add one cup of thick tomato purée. Reheat and serve in bouillon cups.

### STANDARD BROTH

(BEEF, VEAL, LAMB, CHICKEN OR GAME)

4 pounds meat.

1 pound marrow bone.

2½ quarts cold water.

½ teaspoon peppercorns.

4 cloves.

1 spray marjoram.

2 sprays thyme.

2 sprays parsley.

½ bay leaf.

<sup>1</sup>/<sub>4</sub> cup each diced carrot, onion, and celery.

½ tablespoon salt.

[33]

PROCESS: Remove meat from bone and cut in inch cubes; brown richly one third of meat in some of the marrow taken from bone. Cover remainder of meat with cold water, let stand thirty minutes, then add browned meat and rinse the pan in which meat was browned with some of the water. Bring to boiling point and skim. Reduce heat and boil gently five hours; stock should be reduced to three pints. Add seasonings the last hour of cooking. Strain, cool, remove fat, and clear.

### **LAKE TROUT BAKED IN PAPER BAG**

Clean a four-pound lake trout. Sprinkle inside with salt and pepper. Fill with stuffing (recipe next page); sew. Spread with soft butter, sprinkle with salt and pepper. Lay fish carefully in a well greased paper bag, add one-fourth cup white wine, one-half onion finely chopped, six fresh

(or ten canned) mushrooms, cut in small pieces, and one-fourth cup water. Press air from bag, fold open end over three times, fold sides and corners close to fish, first moistening the bag on corners and edges; lay in a dripping-pan and place in a hot oven. When bag is browned evenly (not burned) reduce heat, and bake fish one hour. (Bag will brown in ten minutes.) Remove from bag to serving platter and pour contents of bag over fish. Serve with the following sauce:

# SAUCE À L'ITALIENNE

- 2½ tablespoons butter.
- 2 tablespoons finely chopped onion.
- 2 tablespoons finely chopped carrot.
- 2 tablespoons finely chopped lean uncooked ham.
- ½ teaspoon peppercorns.
- 3 cloves.
- 2 sprays marjoram.
- 3 tablespoons flour.
- 1 cup Brown Stock.
- 11/4 cups white wine.
- 1 clove garlic.
- 2 teaspoons finely chopped parsley.

PROCESS: Brown butter in a sauce-pan, add onion, carrot, ham, peppercorns, cloves and marjoram, and cook five minutes. Add flour and stir until flour is well browned; add gradually stock and wine, strain, add garlic and simmer five minutes. Remove garlic and pour around Baked Lake Trout. Sprinkle with parsley.[34]

### STUFFING FOR FISH

- 1 cup cracker crumbs.
- 2 teaspoons finely chopped parsley.
- 1 tablespoon finely chopped pickles.
- 1 teaspoon salt.
- 1 teaspoon grated onion.
- 3 tablespoons butter.
- 1/4 to 1/2 cup boiling water.

PROCESS: Melt butter in hot water; add remaining ingredients in the order given. Mix lightly with a fork.

### **BRUSSELS SPROUTS**

Look over, remove wilted leaves from sprouts, cover with cold water, let soak one-half hour. Cook in boiling salted water until tender when pierced with a wooden skewer. Drain thoroughly, serve with melted butter, salt (if needed), and pepper, or reheat in thin Cream Sauce, allowing one cup Sauce for each pint of sprouts.

### FRENCH ENDIVE

Remove the imperfect outer stalks from the desired number of heads of French Endive. If heads are large, cut them in halves lengthwise; if small, separate the stalks. Wash, drain and chill. Serve with French Dressing (see Page 83).

### **EGGLESS RICE PUDDING**

4 cups milk.

2/3 cup rice.

1/3 cup molasses.

1/2 teaspoon cinnamon.

1 to lele and a series to a

1 tablespoon butter.

½ cup seeded raisins.

Salt.

PROCESS: Wash rice; mix ingredients in the order given and pour into a buttered baking dish; bake three hours in a slow oven, stirring three times during first hour of cooking to prevent rice from settling. When stirring the last time, add butter. Serve with Hard Sauce. (For recipe see Page 161.)

[35]

February Second Sunday



-----

\_\_\_\_\_

CHICKEN CONSOMMÉ WITH MACARONI RINGS AND PIMENTOS

BREAST OF LAMB STUFFED AND ROASTED

CURRANT JELLY SAUCE

SWEET POTATOES, SOUTHERN STYLE

**BUTTERED STRING BEANS** 

CABBAGE SALAD

APPLE CAKE WITH LEMON SAUCE

BOILED COFFEE

# CHICKEN CONSOMMÉ WITH MACARONI RINGS AND PIMENTOS

2 quarts Chicken Consommé. ½ cup cooked macaroni. 1 tablespoon pimentos.

PROCESS: Cook macaroni in boiling salted water until tender. Drain and pour over one cup cold water. With a sharp knife cut in thin rings. Drain pimentos from the liquor in can, dry on a crash towel. Cut in strips, then cut strips in small diamonds. Add both to Consommé, heat to boiling point and serve in cups.

### BREAST OF LAMB STUFFED AND ROASTED

Peel off the outer skin from a breast of lamb, remove bones, stuff, (see <u>Page 36</u>), shape in a compact roll and sew. Spread with salt pork fat, sprinkle with salt, pepper and dredge with flour. Sear the surface over quickly in hot salt pork fat, then place in the oven. Let cook one hour and a half, basting often with fat in pan. Serve with French Fried Sweet Potatoes and Currant Jelly Sauce. Garnish meat with sprays of fresh mint.[36]

### **CURRANT JELLY SAUCE**

To Brown Sauce (for recipe see <u>Page 82</u>) add one-half cup black or red currant jelly whipped with a fork, one teaspoon lemon juice and a few gratings of onion. Heat to boiling point, boil three minutes and serve in sauce boat. Onion may be omitted.

### **STUFFING FOR LAMB**

2 cups soft bread crumbs.

½ cup butter.

½ cup hot water.

1 tablespoon poultry seasoning.

1 tablespoon finely chopped onion.

½ tablespoon finely chopped parsley.

Salt, Pepper.

PROCESS: Melt butter in hot water, add to bread crumbs, toss lightly with a fork. Add remaining ingredients in the order given. If desired moister, increase the quantity of hot water.

### SWEET POTATOES, SOUTHERN STYLE

Peel cold, boiled sweet potatoes and cut lengthwise in slices one-half inch thick. Arrange in layers in a well-greased quart baking dish. Cover each layer generously with brown sugar and dots of butter, a sprinkle of salt and pepper. Continue until dish is full. Add one cup hot water and bake in hot oven until liquor is "syrupy" and potatoes are brown on top.

### **BUTTERED STRING BEANS**

Remove the strings and cut beans diagonally in one-half inch pieces. Wash and cook in boiling water from one to three hours, adding salt the last half hour of cooking. Drain and reheat in White Sauce or dress with melted butter, pepper and more salt if needed. If canned beans are used (and they would be in some localities at this season of the year) turn them from the can into sauce-pan and reheat them in their own liquor. Drain and dress them with melted butter, salt, and pepper.

### **CABBAGE SALAD**

Use only the center of a firm head of white cabbage. Shred it very fine and cover with ice water until crisp. Drain thoroughly[37] and mix with one medium-sized, thinly sliced Spanish onion. Mix with either French or Cream Salad Dressing (for recipe see <u>Page 105</u>).

### APPLE CAKE WITH LEMON SAUCE

2 cups flour.

½ teaspoon salt.

½ teaspoon soda.

1 teaspoon cream of tartar.

3 tablespoons Cottolene.

1 egg well beaten.

<sup>7</sup>/<sub>8</sub> cup milk.

4 tart, fine flavored apples.

3 tablespoons granulated sugar.

1/4 teaspoon cinnamon.

PROCESS: Mix and sift the dry ingredients in the order given; rub in Cottolene with tips of fingers; add beaten egg to milk and add slowly to first mixture stirring constantly, then beat until dough is smooth. Spread dough evenly in a shallow, square layer cake pan to the depth of one inch. Core, pare and cut apples in eighths, lay them in parallel rows on top of dough, pressing the sharp edge into the dough half the depth of apples. Sprinkle sugar and cinnamon over top. Bake in hot oven twenty-five to thirty minutes. Serve hot with butter as a luncheon dish, or as a dessert for dinner with Lemon Sauce.

### **LEMON SAUCE**

2 teaspoons arrowroot.

1 cup sugar.

2 cups boiling water.

Grated rind and juice of 1 lemon.

1 tablespoon butter.

Few grains salt.

PROCESS: Mix arrowroot, sugar and salt, pour on boiling water slowly, stirring constantly. Cook over hot water twenty minutes, stirring constantly the first five minutes, afterwards occasionally. Remove from range. Add lemon juice, rind, and butter in small bits. Beat well and serve hot.

February Third Sunday



SCOTCH POTATO SOUP

ROAST SHOULDER OF PORK

SPICED APPLE SAUCE

ERIN POTATOES BOILED WHITE BEANS

CELERY SALAD

SQUASH PIE NEUFCHATEL CHEESE

Coffee

# SCOTCH POTATO SOUP

- 1 bunch leeks or 2 cups onion.
- 1 head celery.
- 5 tablespoons butter.
- 1 quart milk.
- 3 cups potato cubes.
- 2 tablespoons flour.
- ½ tablespoon finely chopped parsley.
- Salt, pepper.

PROCESS: Cut leeks and celery in thin slices crosswise and sauté in two tablespoons butter eight minutes (without browning), stirring constantly. Turn milk into double boiler, add leeks and celery; cover and cook until vegetables are tender (about forty-five minutes). Parboil potato cubes in boiling salted water ten minutes. Melt remaining butter in a sauce-pan, add flour, stir to

a smooth paste, remove from range and pour on slowly some of the milk until mixture is of the consistency to pour. Combine mixtures, add seasonings, and cook in double boiler until potatoes are tender. Turn into hot soup tureen and sprinkle with parsley.

## **ROAST SHOULDER OF PORK**

Have meat cut from "little pig." Wipe and follow directions for roasting Loin of Pork. (See Page 173.)

## **SPICED APPLE SAUCE**

Wipe, pare and core six or eight tart apples. Place them in sauce-pan, add just enough water to prevent burning; add three or[39] four cloves and half a dozen Cassia buds. Cook to a mush. Pass through a sieve; return to sauce-pan, add three-fourths cup sugar and cook five minutes, stirring constantly. Cool and serve.

#### **ERIN POTATOES**

Remove seeds and veins and parboil one mild green pepper eight minutes. Chop fine, add to Mashed Potatoes.

#### **BOILED WHITE BEANS**

Pick over and wash two cups white beans; cover with two quarts cold water and let soak overnight; drain and place them in a stew-pan, cover with two quarts cold water, add one small carrot cut in quarters, one medium-sized onion cut in half, two sprays parsley and one-quarter pound of lean salt pork, one-half tablespoon salt; cover and cook slowly until beans are tender (about two hours). Remove vegetables, drain beans. Chop the pork and mix with beans.

#### **CELERY SALAD**

Scrape and wash the tender hearts of crisp celery, cut in one-inch pieces; cut pieces in straws lengthwise; there should be two cups. Add one cup blanched and shredded almonds, mix well and marinate with French Dressing and let stand one hour. Drain and arrange in nests of heart lettuce leaves, sprinkle with the rings of Spanish onion thinly sliced (using the heart rings). Mask with Mayonnaise or with Boiled Salad Dressing.

## **SQUASH PIE (ECONOMICAL)**

Bake the half of a Hubbard squash, scoop out the pulp, rub through a strainer. (There should be one and one-half cups.) Add one cup hot milk, one-half cup sugar, one-half teaspoon salt, one-half teaspoon ginger, one-fourth teaspoon nutmeg and one egg well beaten. Mix well. Line a pie pan with Plain Paste, put an extra rim of pastry around edge of pie, flute rim and turn in mixture. Bake thirty minutes in a moderately hot oven.[40]

February Fourth Sunday



TOMATO SOUP

ROAST GUINEA FOWL—GIBLET SAUCE

RHUBARB SAUCE

POTATO SOUFFLÉS—EGG-PLANT WITH FINE HERBS

DRESSED HEAD LETTUCE

ORANGE ICE—CHOCOLATE JUMBLES

**C**OFFEE

## TOMATO SOUP

1 can tomatoes, or 1 quart tomatoes peeled and cut in pieces.

2 slices onion.

2 sprays parsley.

Bit of bay leaf.

4 cloves.

½ teaspoon peppercorns.

Few gratings nutmeg.

3 tablespoons butter.

2 tablespoons flour.

Salt, pepper, cayenne.

PROCESS: Cook the first six ingredients together twenty minutes. Rub through a purée strainer, keep hot. Melt butter in a sauce-pan, add flour and stir to a smooth paste, let cook one minute; dilute with tomato mixture to the consistency to pour. Combine mixtures and season with salt, a few grains cayenne and a grating of nutmeg. Reheat and serve with crisp, toasted Saratoga Wafers.

#### ROAST GUINEA FOWL

Clean, singe, draw and truss in the same way as for roasting chicken. Stuff if desired. Sprinkle with salt and pepper. Lay very thin slices of fat salt pork over the breast, wings and legs. Place in a covered roasting pan, pour in one-half cup water, set in oven and roast from forty-five minutes to one hour (continue cooking if liked well done), turning so as to brown evenly. (When the roasting pan is used there need be no basting.) If roasted in[41] an open dripping-pan, baste every ten to fifteen minutes. The flesh of this bird is dry and is therefore best cooked rare. Serve as roast chicken. Prepare sauce same as Giblet Sauce. (See Page 154.)

## RHUBARB SAUCE

The young, tender stalks of rhubarb need only be washed, tops and root cut off, then cut in one-inch pieces (without peeling). Put in a sauce-pan, add just enough water to prevent burning. Cook slowly until soft. Add sugar to sweeten to taste, cook five minutes, cool and turn into serving dish.

# POTATO SOUFFLÉS

Select six medium-sized, rather flat potatoes. Wash, pare and trim them square, then cut lengthwise in slices one-eighth of an inch thick (no thicker). Wash and dry them on a towel. Drop a few at a time into hot Cottolene (not smoking hot), fry them four minutes, turning them occasionally. Remove with skimmer to a croquette basket, let stand five minutes while the fat is heating. When hot enough to brown an inch cube of bread in forty seconds, place the basket containing potatoes into fat, shake constantly and fry two minutes. Drain on brown paper. Repeat process until all potatoes are used. Sprinkle with salt and dispose around roasted Guinea Fowl.

# EGG-PLANT SAUTÉ (WITH FINE HERBS)

Pare a medium-sized egg-plant, cut in very thin slices, sprinkle with salt and pile in a colander. Cover with a plate and weights to press out the acrid juice; let stand two hours, sprinkle with pepper, dredge with flour, and sauté in hot butter until crisp and a golden brown. Mix together one-half teaspoon each finely chopped parsley and chives, one-fourth teaspoon very finely chopped chervil and sprinkle lightly over egg-plant as soon as crisp. Arrange on hot serving dish and serve at once.

## **DRESSED HEAD LETTUCE**

Remove the outer green leaves from two medium-sized heads of crisp head lettuce. Wash carefully, without separating the leaves;[42] drain dry in a wire basket or on towels. Cut heads in halves lengthwise and arrange in salad bowl. Set aside in a cool place, and, just before serving, pour over French Dressing. Serve at once.

#### **ORANGE ICE**

4 cups water. 2½ cups sugar. 2 cups orange juice. ½ cup lemon juice. Rind of two oranges. PROCESS: Pare the rind as thinly as possible from two oranges; add to water and sugar, and cook twenty minutes. Remove rind, add fruit juice, strain, cool and freeze. Serve in stem glasses.

#### **CHOCOLATE JUMBLES**

<sup>1</sup>/<sub>3</sub> cup Cottolene.

- 1 cup sugar.
- 2 squares chocolate grated.
- 1 tablespoon milk or water.
- 2 eggs beaten thick and light.
- 2 teaspoons baking powder.
- 2 cups flour.
- ½ teaspoon salt.
- 1 teaspoon vanilla.

PROCESS: Cream Cottolene, add sugar gradually, stirring constantly, add chocolate, milk and eggs. Mix and sift flour, baking powder and salt; add to first mixture. Add more flour if necessary. Dough should be soft. Toss on a floured board, roll out to one-half inch thickness, shape with a doughnut cutter, sprinkle with granulated sugar and bake ten to twelve minutes in a hot oven.

[43]

What and how great the virtue and the art To live on little with a cheerful heart.

—Pope.

[44]

March First Sunday



SPRING SOUP—CRUSTS

BREAST OF VEAL ROASTED—BROWN SAUCE

SPANISH RICE PINEAPPLE FRITTERS

RED CABBAGE, CELERY AND ONION SALAD

STEAMED CURRANT PUDDING

#### DRIED APRICOT AND HARD SAUCE

#### SMALL CUPS COFFEE

## **SPRING SOUP**

3 bunches chopped watercress.
1 bunch young onions.
3 tablespoons butter.
2 tablespoons flour.
½ cup thin cream.
Yolk 1 egg slightly beaten.
Salt, pepper.

Parsley finely chopped.

PROCESS: Pick off the leaves of cress and chop fine. Cut onions in thin slices. Cook watercress and onions in butter five minutes (without browning), add flour and salt, stir until smooth, then pour milk on gradually, stirring constantly. Cook over hot water twenty minutes. Add beef extract, stir until dissolved; season with Worcestershire sauce and a few grains cayenne. Strain into hot soup tureen, add whipped cream and sprinkle with finely chopped parsley.

## **CRUSTS**

Cut stale sandwich bread lengthwise in one-inch thick slices and remove crusts. Cut slices in bars one inch wide and six inches long. Bake in a hot oven until delicately browned. Turn them so that crusts may brown evenly on all sides. Serve hot and crisp.[45]

#### **BREAST OF VEAL ROASTED**

Six pounds of veal cut from the breast. Wipe, and skewer meat into shape, sprinkle with salt, pepper, dredge with flour and cover top with thin slices of fat salt pork. Lay in a dripping pan and strew cubes of pork around meat. Place in a very hot oven for the first half hour, basting every ten minutes with fat in pan, then reduce heat and cook meat slowly until tender, allowing twenty minutes to pound; continue basting. The last half hour of cooking remove salt pork, dredge meat again with flour, and brown richly. Remove meat to hot serving platter, surround with Spanish Rice and prepare a Brown Sauce from some of the fat in pan. (See Page 82 for Brown Sauce.)

## **SPANISH RICE**

Cover one cup of rice with cold water; heat to boiling point and boil two minutes. Drain in a strainer, rinse well with cold water and drain again. Cut four slices of bacon in shreds, crosswise,

and cook until crisp. Remove bacon, add to rice. Cut one-half of a green or red pepper in shreds and cook in bacon fat until soft, then add pepper and bacon fat to rice. Cover with three cups of well-seasoned chicken broth, season well with salt, cover and let cook until rice has absorbed broth and is tender, then add one cup of thick tomato purée and two-thirds cup of grated cheese. Mix well with a fork and let heat through over boiling water. Serve with roast veal or breaded veal cutlets.

## **MASHED PARSNIPS**

Wash and cook in boiling water, drain and plunge into cold water, when the skins may be easily rubbed off. Mash and rub through a sieve. Season with salt, pepper, butter and moisten with a little cream or milk. Reheat over hot water and serve.

## PINEAPPLE FRITTERS

Drain sliced pineapple from the liquor in the can. Dry on a crash towel. Dip in batter and fry a golden brown in deep hot Cottolene. Drain on brown paper, sprinkle with powdered sugar and serve with some of the liquor from which it was drained. This[46] may be slightly thickened with arrowroot, allowing one teaspoon arrowroot to each cup of liquor.

#### **BATTER FOR FRITTERS**

1 cup bread flour.

1 tablespoon sugar.

½ teaspoon salt.

<sup>2</sup>/<sub>3</sub> cup milk.

½ teaspoon melted Cottolene.

White one egg beaten stiff.

PROCESS: Mix flour, sugar and salt. Add milk slowly, stirring constantly until batter is smooth; add Cottolene and white of egg. Batter must be smooth as cream.

#### RED CABBAGE, CELERY AND ONION SALAD

Select a small, solid head of red cabbage; remove the wilted leaves. Cut in quarters and cut out the tough stalk and the coarse ribs of the leaves. Cover with cold water and let soak until cabbage is crisp; drain, then shave in thin shreds, and mix with the hearts of two or three heads (according to their size) of crisp celery, cut in small pieces crosswise. Add one medium-sized Spanish onion, finely chopped, and dress with Boiled Salad Dressing. Serve in lettuce heart leaves or in nests of cress.

## STEAM CURRANT PUDDING

3 tablespoons Cottolene.

½ cup sugar.

2½ cups flour.

3½ teaspoons baking powder.

½ teaspoon salt.

1 egg well beaten.

1 cup milk.

½ cup currants.

PROCESS: Mix and sift the dry ingredients (reserving two tablespoons flour), rub in Cottolene with tips of fingers. Sprinkle two tablespoons flour over cleaned currants, add to first mixture; add milk gradually, beat well and turn into a buttered mold; cover and steam two hours. Serve with Dried Apricot and Hard Sauce.

## **DRIED APRICOT SAUCE**

Wash and pick over dried apricots, soak over night in cold water to cover. Cook until soft and quite dry, in the water in which they were soaked. Rub through a sieve and sweeten to taste. Reheat, and drop a spoonful on each portion of pudding, place a small star of Hard Sauce in center and serve.[47]

March Second Sunday



CHICKEN STEW WITH DUMPLINGS

ONIONS IN CREAM WATERCRESS AND EGG SALAD

> RHUBARB PIE COFFEE

#### **STEWED CHICKEN**

Dress, clean and cut up a chicken (a year old). Put in a stew-pan, cover with boiling water. Add one small onion sliced, two stalks celery cut in pieces, two sprays parsley and one-half teaspoon peppercorns. Cover and cook slowly until tender. Add one tablespoon salt the last hour of cooking. Remove chicken, strain liquor and remove some of the fat if necessary. Thicken the stock with two-thirds cup of flour diluted with sufficient cold water to pour readily. Return chicken to "gravy," heat to boiling point. Drop dumplings on top of chicken, cover stew-pan with a towel, replace the cover and steam dumplings twelve minutes. Arrange chicken on hot serving platter, surround with dumplings, sprinkle lightly with finely chopped parsley.

## **DUMPLINGS**

2 cups flour. 4 teaspoons baking powder. ½ teaspoon salt. 1 teaspoon Cottolene. ¾ cup milk.

PROCESS: Sift together twice, flour, baking powder and salt, rub in Cottolene with tips of fingers. Add milk gradually, mixing it in with a knife. Drop from tip of spoon on top of meat, an inch apart; cover closely and steam twelve minutes.[48]

## **ONIONS WITH CREAM**

Select silver-skin onions of a uniform size; peel and cover with boiling water, bring to boiling point, drain and repeat. Then cover with boiling water, season with salt and cook until onions are tender (from forty-five to sixty minutes). Drain and add one-half cup hot cream (to eight onions). Sprinkle with black pepper and serve.

#### STEWED DRIED CORN

Soak two cups dried sweet corn overnight, in cold water to cover. In the morning place on range and simmer slowly until corn is tender and water is absorbed, add more water if necessary. Add one-fourth cup butter, two teaspoons sugar, one-fourth cup cream or milk, salt and pepper. Be careful that corn does not scorch.

## WATERCRESS AND EGG SALAD

Wash thoroughly, trim off roots, drain, and chill watercress. Arrange nests of the cress on individual salad plates. Cut four hard-cooked eggs in halves crosswise, in such a manner that tops of whites will be notched. Remove yolks, rub through a sieve, season with salt, pepper and moisten with Boiled Salad Dressing to the consistency to handle. Shape in balls the original size, dip in finely chopped parsley and replace in whites. Dispose one "cup" in each nest, and just before serving marinate with French Dressing.

#### RHUBARB PIE

2 cups rhubarb.

3/4 cup sugar.

1 egg slightly beaten.

2 tablespoons flour.
Few grains salt.
Few grains nutmeg.

PROCESS: If rhubarb is young and tender it need not be peeled. Cut the stalks in half-inch pieces before measuring. Mix sugar, flour, egg, salt and nutmeg. Add to rhubarb, toss together until ingredients are well mixed. Turn into a pie pan lined with paste, heap rhubarb well in center, cover with a top crust and bake thirty-five minutes in a hot oven. (When rhubarb is older it may be scalded before using.)

March Third Sunday



OYSTER COCKTAILS IN GRAPE FRUIT

PLANKED WHITEFISH

MASHED POTATOES
BUTTERED BEETS

ALABAMA SALAD

RAISIN PIE EDAM CHEESE

**BOILED COFFEE** 

## OYSTER COCKTAIL IN GRAPE FRUIT

Prepare the grape fruit in the usual way. Chill; just before serving place five Blue Point oysters in the cavity made by removing the tough portions in each half grape fruit. Season with lemon juice, salt, paprika and one or two drops of Tobasco sauce. Serve on beds of shaved ice. Garnish with foliage.

## PLANKED WHITEFISH

Clean and split a three-pound whitefish. Lay, skin side down, on a hot, well-greased oak plank (one and one-half inches thick and two or more inches longer and wider than the fish). Brush fish over with soft butter and sprinkle with salt and pepper. Surround fish with a border of coarse salt to prevent plank from burning. Bake twenty-five minutes in a hot oven, or place plank on broiler and broil twenty minutes under the gas flame. Remove to table covered with a sheet of brown paper, scrape off salt, wipe the edges of plank with a piece of cheese cloth wrung from hot water; spread fish with Maître d'Hôtel Butter; surround with a border made of hot

mashed potato, passing it through pastry bag and rose tube. Garnish with sprays of parsley and sliced lemon. Serve immediately.[50]

## FRICASSEED TOMATOES

Select firm, not over-ripe tomatoes. Cut in halves crosswise. Sprinkle with salt, pepper and a grating of onion; dredge with flour and sauté in melted butter; brown first on cut side, then turn and finish cooking on the other. When soft, but not broken, pour over thin cream to almost cover. Let simmer until cream is slightly thickened. Remove to hot serving dish and pour cream around.

#### **ALABAMA SALAD**

Cut the hearts of celery in one-fourth inch pieces, there should be two cups. Add one cup of Alabama pecan nut meats broken in quarters and one cup white cabbage cut in very fine shreds. Moisten with Cream Dressing. Serve on a bed of cress.

#### **CREAM DRESSING**

3 hard cooked egg yolks.

1 teaspoon salt.

Few grains cayenne.

1 teaspoon mustard.

2 tablespoons vinegar.

Few drops onion juice or

1 teaspoon finely chopped chives.

1½ cups thick cream.

PROCESS: Mash and rub the egg yolks through a sieve, add seasonings (except cayenne), then vinegar and chives. Whip cream until stiff, and add a little at a time to first mixture, beating constantly. When all is used, sprinkle in a few grains cayenne or paprika.

#### **RAISIN PIE**

1½ cups seeded raisins cut in halves.

½ cup sugar.

2 tablespoons flour.

2 tablespoons butter.

Juice and grated rind 1 lemon.

1 cup water in which raisins were cooked.

Few grains salt.

*Process*: Cook raisins in boiling water to cover, until tender, drain, and mix with sugar, grated rind, flour and salt. Cool slightly. Turn into pie-pan lined with Plain Paste, dot over with butter and pour over water. Cover with top crust made of Rich Paste and bake thirty minutes in a moderate oven.[51]

,	
1	March
1	Fourth Sunday
1	



#### BAKED HAM—HOT HORSERADISH SAUCE

SWEET POTATO CROQUETTES—SPINACH WITH EGGS

GRAPE FRUIT SALAD

CHEESE BALLS

RHUBARB TART—CHEESE

AFTER DINNER COFFEE

## **BAKED HAM**

Select a lean ham, weighing from twelve to fourteen pounds, cover with cold water or equal parts of water and sweet cider and let soak (skin side up) over night. Drain, scrape and trim off all objectionable parts about the knuckle. Cover flesh side with a dough made of flour and water. Place in a dripping pan, skin side down. Bake in a hot oven until dough is a dark brown; reduce heat and bake very slowly five hours. Ham enclosed in dough needs no basting. Remove dough, turn ham over and peel off the skin. Sprinkle ham with sugar, cover with grated bread crumbs and bake twenty to thirty minutes. Remove from oven and decorate with cloves; place a paper frill on knuckle, garnish with sprays of parsley and lemon cut in fancy shapes. Serve hot or cold.

## HOT HORSERADISH SAUCE

½ cup freshly grated horseradish.

½ cup fine cracker crumbs.

1½ cups milk.

3 tablespoons butter.

½ teaspoon salt.

<sup>1</sup>/<sub>8</sub> teaspoon pepper.

1 tablespoon vinegar.

2 tablespoons lemon juice.

½ tablespoon grated onion.

PROCESS: Cook crumbs, horseradish and milk twenty minutes in double boiler. Add seasonings, vinegar and lemon juice slowly, stirring constantly. Add grated onion, reheat and serve.[52]

## **SWEET POTATO CROQUETTES**

2 cups hot riced sweet potatoes.

3 tablespoons butter.

½ teaspoon salt.

Few grains pepper.

½ cup chopped walnut meats.

1 egg well beaten.

PROCESS: Mix ingredients in the order given. If mixture is too dry add hot milk. Mold in cork-shape croquettes, roll in crumbs, then in egg, again in crumbs, and fry in deep hot Cottolene. Drain on brown paper and arrange around Baked Ham.

## **GRAPE FRUIT SALAD**

Cut three large grape fruit in halves crosswise, remove the pulp and keep in its original shape. Arrange in nests of white crisp lettuce heart leaves, dividing pulp in six portions. Strew one cup of English walnut meats, broken in fourths, over grape fruit. Marinate with French Dressing, but with less salt and using paprika in place of cayenne, and lemon and grape fruit juice in place of vinegar.

## CHEESE BALLS

1½ cups grated cheese. 1 tablespoon flour. ½ teaspoon salt. ½ teaspoon mustard. Few grains cayenne. Whites 3 eggs beaten stiff.

PROCESS: Add flour and seasonings to cheese, fold in whites of eggs, shape in small balls. Roll in fine cracker crumbs and fry a golden brown in deep hot Cottolene. Drain on brown paper.

#### **RHUBARB TARTS**

If rhubarb is pink, young and tender, simply wash and cut in one-half inch pieces; there should be two and one-half cups. Cover with boiling water and heat to boiling point; boil five minutes. Do not allow it to lose its shape. Drain off all the juice, sprinkle rhubarb with three-fourths cup sugar. Sift over two tablespoons flour and one-fourth teaspoon salt, dot over with one tablespoon butter and a grating of orange rind. Mix well and turn into a pie pan lined with Rich Paste. Arrange strips of pastry, lattice-work fashion, across the top of pie and bake thirty minutes in a moderate oven.

Let hunger move thy appetite, And not savory sauces. —Shakespeare. April First Sunday



STRAWBERRY COCKTAILS

CHICKEN BOUILLON CHANTILLY

FRICASSEE OF CHICKEN WITH WAFFLES

SPINACH WITH EGGS

PRUNE AND PECAN NUT SALAD

APRICOT MARMALADE MOLD

COCOANUT CAKE

**C**OFFEE

# **CHICKEN BOUILLON CHANTILLY**

Pour six cups of hot, well-seasoned Chicken Bouillon into hot bouillon cups. Drop on top of each portion one tablespoon whipped cream delicately seasoned with salt, pepper and a few grains cayenne. Sprinkle cream with paprika or finely chopped chives.

#### FRICASSEE OF CHICKEN

Dress, singe, clean and cut two young chickens in pieces for serving. Sprinkle with salt and pepper, and dredge with flour, brown richly in equal parts of Cottolene and butter, turning often that pieces may be evenly browned. Then cover with boiling water to which add a bit of bay leaf, one-half teaspoon peppercorns, a spray of parsley, six slices carrot and three slices onion. Cover and simmer until chicken is tender (from one to one and one-quarter hours). Remove chicken from stock, cover and keep warm; strain stock; there should be two cups. Melt four tablespoons

butter in a sauce pan, add four tablespoons flour, stir to a paste, then gradually pour on the two cups hot stock, stirring constantly; let simmer ten minutes. Remove from range, add one cup of hot cream and the yolks of two eggs slightly beaten. Reheat chicken in sauce (do not allow sauce to boil after adding yolks). Serve with Waffles.[55]

## **SPINACH WITH DEVILED EGGS**

1 peck spinach.

½ pound bacon.

Salt, pepper.

<sup>1</sup>/<sub>3</sub> cup butter.

Few grains nutmeg.

5 hard-cooked eggs.

½ teaspoon salt.

½ teaspoon pepper.

½ teaspoon finely chopped parsley.

½ teaspoon grated onion.

½ cup minced ham.

Cream Salad Dressing.

PROCESS: Cook spinach in the usual way. Cook the bacon with spinach to give it flavor. When spinach is tender, remove bacon, drain spinach and chop fine. Season with salt, pepper and nutmeg. Add butter, mix well and pack into an oval mold. Keep hot over hot water, cut eggs in halves lengthwise, remove yolks and rub through a sieve. Add ham, salt, pepper, parsley and onion juice. Moisten with Cream Salad Dressing to bind mixture together. Refill halves of eggs with this mixture, heaping it pyramid-like. Turn mold of spinach on hot serving dish and surround with stuffed eggs.

#### PRUNE AND NUT SALAD

Buy very select prunes for this purpose (tins holding one or two pounds are best), cook prunes in the usual way, letting the liquor evaporate during the latter part of cooking. Prunes should not be as well done as when serving them as sauce. Drain prunes from the liquor and chill them. Remove the stones carefully, cut prunes in five pieces lengthwise. Cut pecan nut meats in four pieces lengthwise. Mix prunes and nut meats, sprinkle with salt and paprika. For one-half pound prunes and one-fourth pound shelled nut meats allow one cup whipping cream. Whip cream until solid, season with one-half teaspoon each salt and paprika; add two tablespoons lemon juice and one and one-half tablespoons Sherry wine slowly, while beating constantly. Mix two-thirds of the cream with the prunes and nuts. Arrange the heart leaves of lettuce on cold, individual salad plates, pile some of the mixture in each and mask with remaining whipped cream. Arrange three pieces of prunes on top of each portion, radiating from center, and place a cherry or strawberry on top of each.[56]

#### STEAMED SNOW BALLS

(For recipe, see page 168.)

## **COCOANUT CAKE**

<sup>2</sup>/<sub>3</sub> cup Cottolene.

2 cups sugar.

3 eggs.

3 cups flour.

5 teaspoons baking powder.

¼ teaspoon salt.

1 cup milk.

½ teaspoon each lemon and vanilla.

PROCESS: Cream Cottolene, add one cup sugar gradually, stirring constantly. Beat yolks thick and light, add remaining cup sugar gradually, continue beating. Combine mixtures. Mix and sift flour, baking powder and salt. Add to first mixture alternately with milk. Add vanilla and fold in the whites of eggs beaten stiff and dry. Turn into two well-greased, square cake pans and bake fifteen minutes in a moderate oven. Spread one layer thickly with Boiled Frosting, sprinkle heavily with fresh grated cocoanut, cover with remaining layer. Spread top and sides with frosting, and sprinkle with cocoanut before frosting glazes.

#### **BOILED FROSTING**

2 cups sugar.

1/4 teaspoon cream of tartar.

1/2 cup water.

Whites 2 eggs.

PROCESS: Mix sugar, cream of tartar and water in a sauce pan. Place on range and stir until mixture begins to boil. When syrup drops from the wooden spoon thick like honey, remove from range and add eight tablespoons of the syrup to the stiffly beaten whites of eggs, beating constantly. Return remaining syrup to range, continue cooking until syrup spins a thread at least five inches in length. Pour syrup in a thin stream onto first mixture and beat until cool and slightly glazed on side of bowl. Spread thickly on cake.

[57]

April Second Sunday



-----

SMOKED STURGEON CANAPÉ

CLAM BROTH

**BUTTERED WAFERS** 

**BROILED FINNAN HADDIE** 

POTATOES ON THE HALF SHELL

PEGGY'S SOUR CABBAGE

CHEESE SOUFFLÉ

STRAWBERRY SHORTCAKE

COFFEE

# SMOKED STURGEON CANAPÉ

Cut stale white bread in one-third inch slices, trim off crust and cut slices in crescents or triangles—then sauté a golden brown in butter. Spread with Anchovy paste or with French mustard, then arrange flaked smoked sturgeon over canapés. Sprinkle thickly with finely chopped olives and pimentos. Garnish each with a rolled fillet of Anchovy. Dispose each canapé on a bread and butter plate covered with a paper doily and garnish with sprays of parsley.

## **CLAM BOUILLON**

peck of clams (in the shells).
 cups cold water.
 Salt, pepper.
 Whipped cream.

PROCESS: Wash and scrub clams with a stiff brush, changing the water until no sand is seen in bottom of vessel. Put in a kettle, add cold water, cover closely and bring water gradually to boiling point, steam until all the shells are opened. Remove clam with shells, strain broth through double cheese-cloth, season and serve hot in hot bouillon cups. Drop a spoonful of whipped cream on top of each service and sprinkle with paprika.[58]

#### **BROILED FINNAN HADDIE**

Wash the fish thoroughly; lay in a dripping pan, flesh side down; cover with cold water and let soak one hour. Drain; cover with hot water, let soak fifteen minutes. Drain again and wipe dry; brush over with soft butter and broil fifteen minutes over a slow fire or some distance from the flame if cooked with gas. Remove to hot serving platter and spread with Maître d'Hôtel Butter.

#### POTATOES ON THE HALF SHELL

Select smooth, large, uniform sized potatoes; wash and scrub them carefully with a brush. Bake and cut them in halves lengthwise; scoop out the pulp from shells, being careful not to

break them. Press pulp through a ricer; season with salt, pepper, butter and hot cream. Add one teaspoon finely chopped parsley (to five potatoes), whip mixture until fluffy, refill shells with mixture, using pastry bag and rose tube. Place in oven until heated through. Dispose around Finnan Haddie, interspersed with sprays of parsley.

## **PEGGY'S SOUR CABBAGE**

Select a small, firm head of white cabbage; cut in quarters, remove the tough stalk and shave crosswise as fine as possible. Put cabbage in a large frying pan, cover with water, cover closely and cook until cabbage is tender (from forty to eighty minutes). Season with salt the last fifteen minutes of cooking. Drain and add one-third to one-half cup of butter, toss cabbage until well buttered, sauté until some of the cabbage is delicately browned. Season with pepper, and add vinegar to taste. Serve hot.

# CHEESE SOUFFLÉ

2 tablespoons butter.

3 tablespoons flour.

½ teaspoon salt.

<sup>1</sup>/<sub>8</sub> teaspoon ground mustard.

½ teaspoon paprika.

½ cup scalded milk.

1/4 cup grated American cheese.

Yolks 3 eggs beaten thick and light.

Whites 3 eggs beaten stiff.

PROCESS: Melt butter in a saucepan; add flour mixed with seasonings, stir to a smooth paste and add gradually scalded milk,[59] stirring constantly. Add grated cheese and when cheese is melted remove from range; add yolks of eggs and continue beating, then cut and fold in the whites of eggs. Turn mixture into a well-greased, one-quart baking dish and bake in a moderate oven twenty minutes. Serve at once.

## STRAWBERRY SHORTCAKE

2 cups flour.

3/4 teaspoon salt.

4 teaspoons baking powder.

2 tablespoons Cottolene.

1 cup thin cream.

Process: Sift together flour, salt and baking powder. Rub shortening in with tips of fingers. Add cream, mix with a knife to a soft dough. Turn on a floured board, knead slightly and divide the dough into two equal parts. Pat and roll each piece to one-half inch thickness; lay one piece in a buttered jelly cake pan, brush over with soft butter and place remaining piece on top. Bake in a hot oven fifteen minutes. Remove from oven; invert cake on a hot serving platter. Remove bottom layer (which is now the top). Spread with soft butter and add a layer of berries prepared as directed hereafter. Sift generously with bar sugar, replace remaining cake, cover with berries, sprinkle with sugar, mask with whipped cream sweetened and flavored with orange extract.

#### STRAWBERRY MIXTURE

Wash two quarts strawberries; hull and cut each berry in half. Prepare a syrup by boiling together two cups sugar and one-half cup water four minutes, cool and pour syrup over berries, or sprinkle raw sugar over berries and let stand one hour. Lift the berries from syrup and place between layer and on top of short cake. Strain syrup into a pitcher or bowl and pass with each portion of short cake.

		_
[60]		
April Third Sunday		



CREAM OF ASPARAGUS

BREADED MUTTON CHOPS—SAUCE SIGNORA

BAKED BANANAS—SULTANA SAUCE

FRIED WHOLE POTATOES

LETTUCE HEARTS

STEAMED GRAHAM PUDDING—SHERRY SAUCE

CAFÉ NOIR

## **BREADED MUTTON CHOPS**

Wipe and trim chops, sprinkle with salt, pepper, and dredge with flour. Dip in egg diluted with cold water or milk (allowing two tablespoons to each egg), then in fine bread crumbs, repeat if not well coated with crumbs. Fry in deep hot Cottolene about ten minutes. Drain on brown paper and serve in a border of hot Mashed Potatoes with Green Pepper, or in a nest of Green Peas dressed with Maître d'Hôtel Butter.

#### **SAUCE SIGNORA**

Cook two tablespoons of chopped, lean, raw ham in one-fourth cup butter until lightly browned, add one-fourth cup flour, one-half teaspoon salt, and stir until well blended, then add

one and one-half cups of Brown Stock and one cup of Chili Sauce. Heat to boiling point, stirring constantly. Reduce heat and simmer ten minutes. This sauce may be strained or served without straining. Care must be taken that ham is not overcooked.

#### **BAKED BANANAS WITH SULTANA SAUCE**

6 bananas.

3/4 cup Sultana raisins.

2-3/4 cups boiling water.

1 cup sugar.

1 tablespoon butter.

Few grains salt.

½ cup Sherry wine.

2 tablespoons lemon juice.

1 tablespoon cornstarch or two teaspoons Arrowroot.

[61]

PROCESS: With a sharp knife open and peel down one section of each banana, carefully loosen the pulp from the rest of the skin; remove pulp and scrape lightly with a silver knife, removing all the coarse threads. Replace the pulp in its original shape in the skins. Arrange the bananas in an agate dripping pan and bake in a moderate oven until the skins are black and the pulp is soft (from ten to fifteen minutes). Remove pulp from skins to serving platter, being careful to preserve their shape. Curve them slightly and pour over

#### SULTANA SAUCE

Pick over raisins, cover them with water and cook until raisins are tender. Mix sugar, cornstarch and salt, add slowly to raisins and water, stirring constantly. Cook slowly twenty minutes; add butter, lemon juice and wine. Reheat and serve.

#### FRIED WHOLE POTATOES

Select small potatoes of uniform size. Wash, pare and parboil in boiling salted water ten minutes. Drain dry and fry a golden brown in deep hot Cottolene (time required about twelve minutes). Fat should not be hot enough to brown potatoes until the last five minutes of cooking, otherwise potatoes will not be cooked throughout. Drain on brown paper, sprinkle with salt and serve at once.

## **STEAMED GRAHAM PUDDING**

3 tablespoons Cottolene. ½ cup N. O. Molasses. ½ cup milk. 1 egg well beaten. 1½ cups Graham flour. ½ teaspoon soda. 1 teaspoon salt. ½ teaspoon cinnamon. ¼ teaspoon cloves.

½ teaspoon mace.

1 cup dates stoned and cut in pieces.

PROCESS: Cream Cottolene, add molasses, milk and egg. Mix and sift the dry ingredients, add dates and stir into first mixture, beat thoroughly. Turn into a buttered tube mold, cover and steam two and one-half hours. Serve with Sherry Sauce (recipe <u>Page 130</u>).

[62]

April Fourth Sunday



-----

SPANISH SOUP

**BAKED HALIBUT** 

POTATOES À L'AURORA

CORN FRITTERS

CABBAGE RELISH

STEWED RHUBARB WITH PINEAPPLE AND RAISINS

OLD FASHIONED MARBLE CAKE

## **SPANISH SOUP**

- 4 cups Brown Stock.
- 2 cups tomato pulp.
- 1 large, green, finely chopped pepper.
- 1 medium-sized onion, finely chopped.
- 4 tablespoons butter.
- 5 tablespoons flour.
- 2 tablespoons freshly grated horseradish.
- ½ tablespoon Worcestershire Sauce.
- Salt, pepper and cayenne, or

A few drops Tobasco Sauce. ½ cup hot cooked rice.

PROCESS: Cook pepper and onion in butter five minutes. Add flour, stir until well blended and delicately browned, then add gradually stock and tomato pulp; let simmer twenty minutes. Rub through a sieve and season highly with salt, pepper, and cayenne or Tobasco. Before serving add Worcestershire, horseradish and rice.

## **BAKED HALIBUT**

Wipe a two-pound slice of halibut. Arrange six or eight thin slices of fat salt pork in bottom of dripping pan, slice an onion thinly over pork, add a bit of bay leaf and arrange halibut over onion. Spread halibut evenly with a butter paste made of four tablespoons butter worked to a cream with three tablespoons flour. Season with one-half teaspoon salt and a few grains cayenne. Over butter paste[63] sprinkle thickly-buttered cracker crumbs, and arrange alternately strips of pimento and thin slices of bacon over crumbs. Cover with a buttered paper and bake slowly one hour in a moderate oven. Remove paper the last fifteen minutes of cooking to brown the crumbs and bacon delicately. Remove to hot serving platter and garnish with shredded potatoes, sliced lemon and parsley.

## **POTATOES AURORA**

Cut cold, boiled potatoes in one-fourth inch cubes. There should be sufficient to fill three cups. Reheat potatoes in two cups of thin white sauce, turn into hot serving dish. Remove the shells from four hard-cooked eggs, cut them in halves crosswise, remove the yolks. Cut whites in rings and arrange rings around edge of potatoes; press the yolks through a ricer over potatoes. Sprinkle the rings with finely chopped parsley. Serve at once.

#### **CORN FRITTERS**

1 can corn, chopped fine.

1 cup flour.

1 teaspoon baking powder.

1 teaspoon sugar.

2 teaspoons salt.

1/4 teaspoon white pepper.

2 eggs.

PROCESS: Add dry ingredients, sifted together, to corn; add yolks well beaten; then fold in whites beaten until stiff. Fry as griddle cakes; or dip a tablespoon into deep hot Cottolene, drain well, then take up a spoonful of the corn mixture, drop into hot Cottolene, pushing it off spoon into hot fat with a spatula. Fry a golden brown. Drain on brown paper and serve immediately.

#### **CABBAGE RELISH**

Remove the wilted and coarse outside leaves from one small, solid head of white, new cabbage (Southern), cut off stalk, cut head in quarters, cut out stalk from each quarter and chop cabbage very fine. Add one medium-sized Bermuda onion, finely chopped. Cover with ice water

and let stand until crisp. Drain thoroughly and mix with Relish Dressing. Serve in lemon baskets, sprinkle with finely chopped chives, green pepper or parsley.[64]

## **RELISH DRESSING**

1 teaspoon mustard.

1½ teaspoons salt.

½ tablespoon flour.

1 tablespoon sugar.

Few grains cayenne.

1 tablespoon melted butter.

1 egg yolk.

<sup>1</sup>/<sub>3</sub> cup hot vinegar.

½ teaspoon celery seed.

<sup>2</sup>/<sub>3</sub> cup thick cream.

PROCESS: Mix the ingredients, except celery seed, in the order given. Cook in double boiler, stirring constantly until mixture coats the spoon; strain and add celery seed. Chill and add to cabbage.

## STEWED RHUBARB

Wash and trim off ends of two pounds tender rhubarb; do not peel. Cut rhubarb in one-inch pieces. Put into baking dish and sprinkle generously with sugar, add just enough water to prevent rhubarb from burning. Cover and bake in oven very slowly until tender but not broken. (Slow cooking preserves its color.) One cup of Sultana raisins may be cooked with rhubarb. They must, however, be first picked over, stems removed, then covered with boiling water, drained, then covered again with boiling water and cooked until soft. Arrange a layer of rhubarb in baking dish, then a sprinkle of raisins and sugar and thus continue until all are used. Finish cooking as directed in the foregoing. Serve very cold.

## **MARBLE CAKE**

<sup>1</sup>/<sub>3</sub> cup Cottolene.

1 cup sugar.

2 eggs.

½ cup milk.

½ teaspoon cinnamon.

½ teaspoon nutmeg.

¼ teaspoon salt.

1-3/4 cups flour.

3 teaspoons baking powder.

1 tablespoon molasses.

PROCESS: Cream Cottolene, add sugar gradually, yolks of eggs beaten until thick and light, flour sifted with baking powder, alternately with milk. Fold in whites of eggs beaten until stiff. Turn one-third of this batter into a bowl and add to it molasses and spices. Pour into well-greased pan, alternating light and dark mixtures to give it the "marbled" appearance.

Bake forty to forty-five minutes in a moderate oven.

"If you are an artist in the kitchen you will always be esteemed."—Elizabeth in Her German Garden.

May First Sunday



ASPARAGUS SOUP—SALTINES

BAKED BLUEFISH À LA CREOLE

CHATEAU POTATOES

STRINGLESS BEANS WITH BACON

CHEESE AND PIMENTO SALAD

FROZEN STRAWBERRIES

CORN-STARCH LOAF CAKE WITH MAPLE FROSTING

CAFÉ NOIR—TEA FRAPPÉ

# **CREAM OF ASPARAGUS SOUP**

- 3 cups White Stock.
- 1 bunch (or 1 can) asparagus.
- 2 cups cold water.
- 2 slices onion.
- 4 tablespoons butter.
- 4 tablespoons flour.
- 1½ cups scalded milk.
- ½ cup hot cream.

PROCESS: Wash, scrape and cut asparagus in one-inch pieces, reserve the tips. Cover with boiling salted water, cook ten minutes; drain, add stock and onion and cook until tender, rub through a sieve. Melt butter in a sauce pan, add flour, stir to a smooth paste; remove from fire and add first mixture slowly, stirring constantly. Season with salt and pepper, add hot milk and

cream, continue stirring. Cook tips in boiling salted water until tender, drain. Turn soup into hot soup tureen, add tips and serve. If canned asparagus is used, drain from liquor, rinse, reserve tips and follow directions given in the foregoing.

# **BLUEFISH À LA CREOLE**

Remove bones from a fresh, three-pound bluefish. Place on a well-buttered fish sheet, laid in a dripping pan. Sprinkle with salt and paprika. Cook in a hot oven twenty-five minutes, basting often with melted butter or sweet dripping. Remove to hot serving platter and pour a Creole Sauce around fish. Sprinkle fish with [67] buttered crumbs, set platter on a board and place in oven to brown crumbs. Garnish with slices of lemon dipped in chopped parsley.

#### **CREOLE SAUCE**

(For recipe see Page 122.)

#### **CHATEAU POTATOES**

Wash, pare and cook (almost soft) one-half dozen medium-size potatoes. Drain perfectly dry, cool and cut them in quarters, trim them in the shape of small gherkins. Wash them in cold water, then put them in a frying pan, reheat in boiling water. Drain and add four tablespoons butter; shake the pan until potatoes are well buttered and a golden brown color. Remove carefully with a skimmer to hot serving dish, and sprinkle with finely chopped parsley.

## **STRINGLESS BEANS WITH BACON**

Cut three thin slices of bacon in shreds crosswise, try out in a frying pan. Cook until tender two cups green, stringless beans and three or four small new onions, in boiling salted water. Drain and add to bacon, mix well, add salt (if necessary) and pepper; turn into a hot serving dish.

## **CHEESE AND PIMENTO SALAD**

(For recipe see Page 26.)

#### FROZEN STRAWBERRIES

4 cups thin cream.

3 cups thick cream.

2 cups milk.

1 cup sugar.

½ cup water.

Few grains salt.

2 cups strawberry juice and pulp.

1 tablespoon lemon juice.

Strawberries.

PROCESS: Cook water and sugar together three minutes. Cool and add to cream and milk. Add a sprinkle of salt. Turn into freezer and when half frozen add lemon juice and strawberry pulp. Finish freezing. Let stand an hour or two to ripen. Serve in cone shape and place a large, unhulled strawberry in top of each cone.[68]

#### CORN STARCH LOAF CAKE

<sup>2</sup>/<sub>3</sub> cup Cottolene.

2 cups fine sugar.

1 cup milk.

1 cup corn starch.

2 cups flour.


1½ tablespoons baking powder.

Whites 5 eggs beaten stiff.

½ teaspoon salt.

1 teaspoon vanilla.

PROCESS: Cream Cottolene, add sugar gradually, stirring constantly. Mix and sift flour, corn starch, baking powder and salt; add alternately to first mixture with milk, add vanilla, then cut and fold in whites of eggs. Turn mixture into two well-greased, brick-shaped bread pans and bake forty-five minutes in a moderate oven. Spread with Maple Frosting (see <a href="Page 103">Page 103</a>) and stick with blanched and shredded almonds slightly toasted.



[69]

May Second Sunday



CREAM OF SPINACH

**CROUTONS** 

YOUNG PIGEONS (STALL FED) STUFFED AND BRAISED

MASHED POTATOES

ASPARAGUS WITH BUTTER SAUCE

#### SPINACH SALAD

#### COTTAGE PUDDING WITH STRAWBERRIES

#### COFFEE

#### **CREAM OF SPINACH**

½ peck spinach.
6 cups cold water.
½ small bay leaf.
½ teaspoons salt.
3 tablespoons Cottolene.
2 cups milk.
2 slices onion.
3 tablespoons flour.
½ cup heavy cream.
Cayenne pepper and celery salt.

PROCESS: Cook spinach in water thirty minutes. Drain, chop, and rub through sieve. Scald milk with onion and bay leaf. Melt Cottolene in sauce-pan, add flour, stir to a smooth paste, pour on slowly scalded milk (first removing onion and bay leaf), stirring constantly. Add seasonings, spinach pulp; cook five minutes and serve with cream, whipped stiff. Sprinkle each portion with finely chopped parsley.

## YOUNG PIGEONS STUFFED AND BRAISED

Clean, stuff and truss six *young* pigeons. Arrange them in a stew pan or Dutch oven. Add one quart boiling water; add three blades celery, cut in pieces, and three slices of onion, a small bit of bay leaf and one-half teaspoon peppercorns. Cover closely and simmer (in the oven if Dutch oven is used) slowly, until birds are tender (about two hours according to age of birds). Remove from casserole, cool and spread with soft butter. Sprinkle with salt, pepper, and dredge with flour. Strain liquor from casserole. Try out fat salt pork in vessel, and brown birds richly in the pork fat, turning often that they may be evenly browned. Make a sauce[70] of the strained stock. Make shallow, boat-shape croutons of stale bread, fry them a golden brown in deep hot Cottolene, drain on brown paper and arrange a bird in each boat. Garnish with parsley.

#### STUFFING FOR PIGEONS

1 cup hot, riced potato.

½ teaspoon salt.

½ teaspoon pepper.

1 teaspoon finely chopped chives.

1 tablespoon butter.

<sup>1</sup>/<sub>4</sub> cup soft stale bread crumbs soaked in water then wrung in a napkin.

1 egg yolk.

Few grains poultry seasonings.

PROCESS: Mix ingredients in the order given and fill body of pigeons.

#### ASPARAGUS WITH BUTTER SAUCE

Untie the bunches, wash and remove scales. Cut off the hard part of spears as far up as they will snap. Retie, and cook in boiling salted water until tender (about fifteen minutes), leaving the tips out of water the first ten minutes of cooking. Drain, remove strings. Arrange in hot serving dish and pour over two tablespoons melted butter (for each bunch), sprinkle with salt and pepper.

#### **SPINACH SALAD**

Pick over and wash in several waters or until no sand is left in bottom of bowl, one-half peck spinach. Drain and cook in its own juice and the water that clings to the leaves (if spinach is old, cook it in plenty of water), until soft. Drain dry as possible and chop finely. Season with salt, pepper and Tarragon vinegar. Cut bacon in shreds crosswise, then cut shreds in small bits. Sauté them until delicately browned and crisp, skim them from the fat, add them to spinach, add one tablespoon of bacon fat. Butter lightly small Dairole molds and pack solidly with spinach. Chill, unmold and arrange on thin slices of cold, boiled ham, tongue or Bologna sausage, trimmed in circular pieces a trifle larger than mold of spinach. Arrange each portion in a nest of parsley or cress, and fill depression on top of spinach with Mayonnaise or Sauce Tartare (for recipe see Page 84).[71]

May Third Sunday



**CREAM OF ASPARAGUS** 

BRAISED CALF'S LIVER

RICE AU GRATIN CARROTS AND TURNIPS IN CREAM SAUCE

ASPARAGUS SALAD

CUSTARD PIE EDAM CHEESE

COFFEE

ICED TEA

## **CREAM OF ASPARAGUS**

(For recipe see <u>Page 66</u>.)

## **BRAISED CALF'S LIVER**

Wipe liver and skewer into shape, if necessary. Draw small lardoons through the liver, in parallel rows, leaving each lardoon extend one-half inch above surface. Place liver in a casserole or Dutch oven, surround with remnants of lardoons. Sprinkle with salt, pepper and dredge with flour. Surround with one-third cup each of carrots, onion and celery, cut in small cubes; add one-half teaspoon peppercorns, six cloves, one spray parsley, a bit of bay leaf and two cups hot Brown Stock or water. Cover closely and cook in a slow oven two hours. Remove cover the last half hour of cooking that liver may brown richly. Remove liver to serving platter, set aside in a warm place. Strain liquor in casserole and use for making a Brown Sauce. Pour sauce around liver and serve. Braised liver may be served cold, thinly sliced.

## **RICE AU GRATIN**

1½ cups steamed or boiled rice. 1 tablespoon salt. 1½ tablespoons butter. ½ lb. grated cheese. Cayenne. Milk. Buttered cracker crumbs.

PROCESS: When steaming or boiling the rice, allow one tablespoon of salt for seasoning. Butter a baking dish and cover with a layer of rice, dot over with some of the butter. Sprinkle with a thin layer of cheese and a slight sprinkle cayenne; repeat alternate layers until rice and cheese are used. Pour on milk to half the depth of baking dish, cover with buttered cracker crumbs and bake in oven until cheese melts and crumbs are brown.

## **CARROTS AND TURNIPS IN CREAM SAUCE**

Scrub, scrape and cut carrots in small cubes. Wash, pare and cut purple-top turnips the same. (There should be one and one-half cups of each.) Cover each (in separate vessels) with boiling water and cook until tender; add salt the last half hour of cooking. Drain well, toss together and reheat in one and one-half cups Thin White Sauce.

#### **ASPARAGUS SALAD**

Cook asparagus in the usual way, drain and slip three or four spears through an onion ring just large enough to hold them. Arrange these fagots in nests of crisp lettuce heart leaves. Just before serving pour over French Dressing to which has been added one tablespoon of finely chopped chives. A band of red or green pepper may be used in place of the onion ring. Canned

asparagus should first be drained from the liquor in the can then rinsed with cold water. Chilled and served as directed in the foregoing.

## **CUSTARD PIE**

Line a deep, perforated pie tin with Plain or Rich Paste. For filling, beat three eggs slightly, add one-fourth cup sugar, one-eighth teaspoon salt, one-eighth teaspoon nutmeg, and pour over slowly two cups scalded milk, stirring constantly. Bake in a hot oven at first, to set the crust or rim, then reduce the heat afterwards; as this is a combination of eggs and milk it should be finished in a slow oven.

[73] May Fourth Sunday



CONSOMMÉ—BREAD STICKS

BOILED CORNED BEEF WITH VEGETABLES

DANDELION SALAD

FROZEN STRAWBERRIES

SPANISH LAYER CAKE

CAFÉ NOIR—ICED TEA

CONSOMMÉ WITH BREAD STICKS

(For recipe see Page 149.)

**BOILED CORNED BEEF WITH VEGETABLES** 

Select five or six pounds from the plate or the brisket; wash carefully in cold water, drain; place in kettle and cover with boiling water, let boil five minutes and—if very briny—drain, rinse off scum with hot water and again cover with boiling water; heat to boiling point and simmer until meat is tender (about six hours). Remove beef from liquor, keep covered in a warm place. Skim off some of the fat from liquor. Add carrots washed, scraped and cut in quarters. Let cook fifteen minutes, then add small white onions and turnips pared and cut in quarters, one head white cabbage cut in quarters (stalk cut out). Wash, pare and cut uniform-sized potatoes in quarters, parboil five minutes, then drain and add to other ingredients. Cook beets in a separate vessel. When vegetables are soft, arrange meat in center of hot serving platter and surround with carrots, turnips, onions and cabbage. Sprinkle vegetables with finely chopped parsley, serve beets in separate dish. Pass horseradish, mustard and vinegar.

## **DANDELION SALAD**

Gather the dandelion when young and tender. That which is cultivated is well bleached and very tender. Wash thoroughly in[74] several waters, cut off the roots and outside leaves. Drain dry on a cloth or in a wire basket. Arrange in salad bowl. Cut thin sweet bacon in tiny shreds crosswise and sauté in frying pan until crisp; sprinkle bacon over dandelion. To the fat in pan (there should be one-third cup), add one-fourth cup vinegar diluted with two tablespoons water. Heat to boiling point and pour over dandelions; toss leaves with a fork until well mixed with dressing; serve at once.

## FROZEN STRAWBERRIES—No. 2

2 quarts cream.

2 cups sugar.

Few grains salt.

2 cups strawberry juice and pulp.

PROCESS: Wash and hull strawberries (about three boxes); sprinkle with one cup sugar, cover closely and set aside in a cool place for two hours. Mash and squeeze berries through cheese cloth. Mix remaining cup sugar and salt with cream; turn into freezer and, when half frozen, add strawberries and finish freezing. Serve with Strawberry Sauce.

#### STRAWBERRY SAUCE

1 cup sugar.

<sup>1</sup>/<sub>3</sub> cup water.

2 cups strawberry pulp.

PROCESS: Make a syrup by boiling water with sugar three minutes (after mixture begins to boil), cool slightly and add strawberry pulp. Chill thoroughly and serve.

## SPANISH LAYER CAKE

1/3 cup Cottolene.
 1 cup sugar.
 Yolks 2 eggs.
 1/2 cup milk.
 1<sup>7</sup>/<sub>8</sub> cups pastry flour.
 3 teaspoons baking powder.

1 teaspoon cinnamon. 1/4 teaspoon cloves. 1/4 teaspoon salt. Whites 2 eggs.

PROCESS: Cream Cottolene, add sugar gradually, stirring constantly. Mix and sift flour, baking powder, spices and salt; add to first mixture alternately with milk. Cut and fold in stiffly beaten whites of eggs. Bake in two well-greased, square, layer cake pans. Spread with a thick layer of raspberry between layers. Cover top with frosting or dredge with powdered sugar.

[75]

May Fifth Sunday



CREAM OF RICE SOUP

FLANK STEAK STUFFED AND BRAISED

BOILED RICE DANDELION GREENS WITH BACON

ASPARAGUS SALAD

STRAWBERRY SHORT CAKE

CAFÉ NOIR

## **CREAM OF RICE SOUP**

1 cup rice, well washed.
1½ quarts cold water.
1 onion sliced.
1 green pepper cut in shreds.
2 cups hot cream or milk.
¼ cup butter.

2 tablespoons flour.Salt, cayenne and nutmeg.1 teaspoon finely chopped parsley.

PROCESS: Heat water to boiling, season with salt and add rice, onion and green pepper (discarding seeds and veins). Cook until rice is soft; rub through a sieve. Melt butter in a saucepan, add flour, stir to a smooth paste, add cream slowly, stirring constantly. Add seasonings and cook over hot water ten minutes. Combine with rice mixture, continue cooking five minutes. Turn into hot soup tureen and sprinkle over with parsley.

# FLANK STEAK STUFFED AND BRAISED

Select a flank steak weighing about two and one-half pounds. Have the butcher peel off the superfluous fat and tissue and score both sides diagonally in opposite directions. Remove the steak from paper when it comes from market and lay it flat on meat board, sprinkle with salt and pepper. Spread over it a thin layer of stuffing, (see <a href="Page 154">Page 154</a>), roll lengthwise, very compactly, sew the overlapping[76] edge securely, also the ends. Sprinkle roll with salt, pepper and dredge with flour. Place meat in pan with enough Cottolene to brown it richly, turning roll until it is richly browned all over. Then remove to Dutch oven or casserole; rinse dripping pan with a little boiling water, pour over meat and surround with two cups stewed and strained tomato pulp, one onion thinly sliced, one green pepper shredded (after removing seeds and veins), two sprays parsley, the half of a small bay leaf and two tablespoons Worcestershire sauce. Cover closely, place in oven and cook meat very slowly about three to four hours. Remove meat to serving platter. Dilute four tablespoons flour with cold water to the consistency to pour, add to sauce in pan, stir until well blended, season with salt and pepper; let simmer ten minutes, then strain around meat. Garnish with sprays of parsley or cress.

## **DANDELION GREENS**

Remove the roots, carefully pick over (discarding all tough and wilted leaves) and wash dandelion leaves in several waters; to the last water add salt to free leaves from insects and vermin. It will require one peck of leaves to serve a family of six. Cook leaves in plenty of boiling salted water until tender; drain at once and chop fine. Dress with butter and pepper; cut thin slices of bacon in shreds crosswise, try it out and pour over dandelions. (There should be one-third cup bacon fat.) The shreds of bacon are an attractive garnish; hard-cooked eggs may also be used as a garnish. Cut them in eighths or rings. Vinegar is sometimes added. Serve hot.

## STRAWBERRY SHORT CAKE

(For recipe se	ee <u>Page 59</u> .)		

Nothing lovelier can be found In woman, than to study house good. —Milton. June First Sunday



CONSOMMÉ BROWNED CRACKERS

LAMB CHOPS BREADED—MAÎTRE D'HÔTEL BUTTER

NEW POTATOES CHIVE SAUCE

**GREEN PEAS** 

JUNE SALAD

CHERRY PIE

ICED TEA—CAFÉ NOIR

# CONSOMMÉ PRINCESS

Add to Consommé small green peas and tiny cubes of cold cooked breast of chicken. (For recipe for Consommé see <u>Page 149</u>.)

# **BROWNED CRACKERS**

Split crackers, arrange them in a dripping pan, place in a moderate oven until crisp and delicately browned.

#### LAMB CHOPS BREADED

Prepare loin or French chops as for broiling. Dip in crumbs, egg (diluted with cold water, allowing two tablespoons water to each egg), <u>add</u> in crumbs, and fry in deep hot Cottolene six to eight minutes. Drain on brown paper and spread with Maître d'Hôtel Butter.

# **NEW POTATOES WITH CHIVE SAUCE**

Scrape off the skin, remove the "eyes" with a sharp pointed knife and scrub them with a vegetable brush, rinse thoroughly and put in sauce pan, add boiling water to cover; season with salt, cover and cook until soft, drain. If small, serve whole; if large, cut them in one-half inch cubes and reheat in Chive Sauce.[79]

#### **CHIVE SAUCE**

To Cream Sauce (see <u>Page 151</u>) add one tablespoon finely chopped Chives.

# **GREEN PEAS**

Cook peas in boiling water. Use just enough water to prevent them from burning. Add salt fifteen minutes before removing them from fire. Season with butter and pepper.

# **JUNE SALAD**

Remove stones from red and pink Ox-heart cherries and cut them in halves lengthwise. Remove the pulp from oranges and cut in inch cubes; peel bananas and cut in one-half inch cubes. Use equal quantities of each and marinate with French Dressing No. 2. Serve in nests of heart lettuce leaves and mask with Mayonnaise.

#### FRENCH DRESSING No. 2

¼ teaspoon salt.

4 tablespoons Olive oil.

<sup>1</sup>/<sub>8</sub> teaspoon paprika.

2 tablespoons lemon juice.

PROCESS: Put seasoning in small bowl, add oil slowly, stirring constantly; add lemon juice slowly, continue beating until all is used. Chill, beat again and turn over fruit.

# **MAYONNAISE DRESSING**

½ teaspoon salt.

Few grains cayenne.

Yolks 2 eggs.

1½ tablespoons lemon juice, or

3/4 tablespoon each of vinegar and lemon juice.

3/4 cup Olive oil.


PROCESS: Put seasoning in bowl, add egg yolks and mix thoroughly, add oil drop by drop, until four tablespoons have been added, after which larger quantities may be added. Stir constantly. As mixture thickens, add a teaspoon lemon juice or vinegar. Continue adding oil and lemon juice or vinegar alternately until all is used, stirring constantly. All ingredients should be very cold. Set bowl in which dressing is made in a bowl of crushed ice.[80]

#### **CHERRY PIE**

Pick over, stem and pit cherries (there should be two cups when pitted). Heat to boiling point in their own juice, then chill them. Line a perforated pie pan with Rich Paste, moisten the rim with cold water and lay around a strip of pastry one inch wide, press lightly. Brush the pastry over with slightly beaten white of egg. Sweeten cherries to taste, add a few grains of salt and turn into lined pie pan. Sift over two tablespoons flour, moisten rim and cover with top crust, flute the edges and bake in hot oven for the first ten minutes, then reduce heat, continue baking for twenty-five minutes. Serve hot with cheese, cut in strips one-fourth inch thick and wide by two and one-half inches long.

# **ICED TEA**

Make tea and chill. Serve in glasses filled with crushed ice, adding (if desired) one tablespoon lemon juice to each glass. Pass fine granulated (Bar) sugar. Place each glass on a small plate.



[81]

June Second Sunday



CHEESE CANAPÉS

HAMBURG ROAST—BROWN SAUCE

**ROAST NEW POTATOES** 

GREEN PEAS WITH NEW CARROTS IN CREAM SAUCE

GARDEN CRESS WITH ORANGES—FRENCH DRESSING

CURRANT PIE

COFFEE CHERRY PUNCH

# CHEESE CANAPÉS

Cut stale bread in one-quarter inch slices, shape with small biscuit cutter (2 inches in diameter). Spread lightly with French or German mustard, sprinkle thickly with grated cheese, sprinkle cheese with finely chopped olives. Place a small stuffed olive in center of each. Dispose on a small plate covered with a paper doily. Garnish with sprays of parsley and serve as an "appetizer."

# **HAMBURG ROAST**

Remove the fat and stringy parts, also marrow-bone, from two pounds round steak. Pass through the meat grinder twice; add the marrow taken from bone, one tablespoon green pepper finely chopped, one tablespoon onion finely chopped, season well with salt and the beaten yolks of two eggs or one whole egg slightly beaten; add one-half cup of soft bread crumbs that have been soaked in cold water thirty minutes and wrung dry in a double cheese cloth. Mix ingredients thoroughly with the hand. Shape in a compact roll of uniform thickness. Lay thin slices of salt pork or bacon in the bottom of a dripping pan, set the roast on them; lay thin slices of salt pork over the meat and place in a hot oven. After the first eight[82] minutes reduce the heat and baste with the hot fat in the pan; let cook about thirty minutes, basting every ten minutes. The roast should be richly browned on the outside and a delicate pink inside. Serve surrounded with Tomato, Brown or Creole Sauce.

#### **BROWN SAUCE**

2 tablespoons butter.

1 slice onion.

4 tablespoons flour.

1½ cups Brown Stock.

¼ teaspoon salt.

<sup>1</sup>/<sub>8</sub> teaspoon pepper.

PROCESS: Melt butter in sauce pan, add onion and cook until delicately browned; remove onion, and cook butter until richly browned, stirring constantly; add flour sifted with seasonings, stir to a paste and continue browning. Then pour on stock, slowly stirring until smooth and glossy. Onion may be omitted.

#### **ROAST NEW POTATOES**

Select uniform-sized new potatoes, wash and scrub them with a brush, pare and parboil ten to fifteen minutes (according to the size) in boiling salted water. Drain and place them around rack in dripping pan in which meat is roasting and cook until tender. Baste occasionally with fat in pan when basting roast.

## GREEN PEAS AND NEW CARROTS IN CREAM SAUCE

Cook one and one-half cups of peas in just enough water to prevent them from burning. Add salt fifteen minutes before removing them from range.

Wash, scrub and scrape new carrots and cut them in one-fourth inch cubes (there should be one and one-half cups); cook in boiling salted water until tender. Drain and mix with peas. Reheat them in one and one-half cups of Cream Sauce (for recipe see Page 151).

# **GARDEN CRESS WITH ORANGES**

Arrange individual nests of Garden Cress on six chilled salad plates. Cut eight oranges in halves, remove the pulp, discarding veins and sections. Leave the pulp in the original shape as taken from the sections; divide the pulp evenly between the six nests.[83] Serve with French Dressing and sprinkle each portion with paprika and a few grains cayenne. Omit the garlic when using fruit.

# **FRENCH DRESSING**

½ teaspoon salt.

<sup>1</sup>/<sub>8</sub> teaspoon pepper.

¼ teaspoon paprika.

6 tablespoons olive oil.

2 tablespoons vinegar.

Garlic.

PROCESS: Rub the mixing bowl with a bruised clove of garlic; add salt, pepper, paprika and oil; beat until ingredients are thoroughly blended, adding vinegar slowly meanwhile. A piece of ice put into bowl while stirring will aid in chilling the mixture.

#### **CURRANT PIE**

2½ cups cleaned currants.

2 cups sugar.

<sup>1</sup>/<sub>8</sub> teaspoon salt.

2 eggs slightly beaten.

2 tablespoons flour.

PROCESS: Mix the ingredients in the order given. Turn in a lined pie pan, heaping currants in center; cover with top crust, press and flute the edges. Bake as other berry pies. Serve hot. Sprinkle with powdered sugar.

# **CHERRY PUNCH**

Boil two cups sugar and one cup water until a rich syrup is formed. Add one cup of lemon juice and two cups of Cherry juice, left over when canning cherries. (This left-over juice may be brought to the boiling point, skimmed and turned into sterilized fruit jars, sealed and stored as canned fruit and may be used for punch or pudding sauce.) Add two cups cold water. Fill a claret pitcher with cracked ice; add mixture. When serving, place a thin slice of orange, three or four strawberries and three pitted California cherries in each glass, fill three-fourths full with mixture. Serve very cold.[84]

l J	une					
1	hird Sund	ay				
1						



#### CHICKEN CONSOMMÉ WITH POACHED EGG YOLKS

FRIED PERCH—SAUCE TARTARE

SHREDDED POTATOES ASPARAGUS ON TOAST

LETTUCE WITH CREAM DRESSING

CHERRY ROLY-POLY CHERRY SAUCE

Coffee

# CHICKEN CONSOMMÉ WITH POACHED EGG YOLKS

Heat six cups of Chicken Consommé to the boiling point. Poach the yolks of six eggs in hot water until firm; remove from water with a skimmer. Place one yolk in each Bouillon cup and pour on hot consommé. Sprinkle slightly with finely chopped chives or parsley.

## **FRIED PERCH**

Select fresh perch of medium size. Clean, bone and wipe dry as possible. Sprinkle with salt, pepper, dip in flour, egg, and crumbs (be sure fish are well coated with crumbs). Lay three at a time in a croquette basket and fry a golden brown in deep hot Cottolene. Cottolene should not be so hot as to brown fish at once, as fish will not be cooked through. (Time required for frying small fish is from four to six minutes.) Drain on brown paper and serve with Sauce Tartare. Garnish with parsley, lemon slices and radishes cut to imitate roses.

#### **SAUCE TARTARE**

To one cup of Mayonnaise Dressing add one finely chopped shallot, one tablespoon each finely chopped capers, sweet gherkins, olives, and one-half tablespoon each finely chopped parsley and fresh tarragon. Mix well and keep cool until ready to serve.[85]

# SHREDDED POTATOES

Wash, pare and cut potatoes in one-eighth inch slices. Cut slices in tiny straws. Wash carefully in cold water until water ceases to be cloudy. Let stand one hour in cold water. Drain and dry on towels. Fry a golden brown in deep hot Cottolene. Drain on brown paper, sprinkle with salt and serve around fried perch.

#### **ASPARAGUS TIPS IN CROUSTADES**

Prepare the asparagus in the usual way, cut off the tops one inch in length. Cook in as little boiling salted water as possible. Drain and dress with a Béchamel Sauce. Serve in Bread Croustades (small round, square, or diamond-shaped molds cut through thick slices of bread).

# **BÉCHAMEL SAUCE**

4 tablespoons butter.

4 tablespoons flour.

1½ cups highly seasoned chicken stock.

½ cup hot thin cream.

Yolk 2 eggs.

Salt, pepper, few grains nutmeg.

PROCESS: Melt butter in a saucepan, add flour, stir to a smooth paste; add stock slowly, stirring constantly; add cream and continue stirring. Bring to boiling point, remove from range and add egg yolk slightly beaten. Add seasonings. Beat until smooth and glossy. Keep hot over hot water. Do not allow sauce to boil after adding yolk of egg.

# **LETTUCE WITH CREAM DRESSING**

Pick over, wash thoroughly young tender lettuce; cut off the roots and drain. Beat one-half cup heavy cream until solid. Add two tablespoons vinegar diluted with one tablespoon cold water. Add one tablespoon finely chopped chives, one-half teaspoon salt and one-eighth teaspoon pepper. Pour over lettuce, mix well and serve cold.


#### CHERRY ROLY-POLY

Make a baking powder biscuit dough as for Cream Fruit Rolls. (See <u>Page 180</u>.) Roll to one-half inch thickness. Drain pitted cherries from the juice; strew them over dough, sprinkle with sugar[86] and dredge lightly with flour. Roll like a jelly roll, moisten and press the overlapping edge and close the ends as securely as possible. Bake in a hot oven, twenty-five minutes, basting three times with some of the cherry juice sweetened to taste, or tie loosely in a floured cloth and cook in boiling water two hours, or steam in a steamer one hour. Serve on a hot platter with Cherry Sauce.

#### **CHERRY SAUCE**

2 cups pitted cherries. 1 cup claret. <sup>2</sup>/<sub>3</sub> cup sugar. <sup>1</sup>/<sub>2</sub> glass red currant jelly. Juice 1 lemon. <sup>1</sup>/<sub>2</sub> dozen Cassia buds.

PROCESS: Mix the ingredients in the order given, cook slowly until reduced to a syrup. Strain through a sieve and serve hot with Cherry Roly-Poly or Dumplings.



[87]

June Fourth Sunday



CREAM OF ASPARAGUS SOUP—CROUTONS

**RADISHES** 

**GREEN ONIONS** 

ROAST STUFFED SHOULDER OF LAMB—MINT SAUCE

NEW POTATOES WITH PEAS

SWISS CHARD WITH BACON AND "HARD BOILED" EGGS

CHERRY DUFF

CHERRY SAUCE

Coffee

# **CREAM OF ASPARAGUS SOUP**

(For recipe see Page 66.)

# **CROUTONS**

Cut stale bread in one-third inch slices; remove crusts and cut in one-third inch strips, cut strips in one-third inch cubes. Fry them a golden brown in deep hot Cottolene. Drain on brown paper and sprinkle lightly with salt.

#### ROAST SHOULDER OF LAMB

Order a shoulder and fore-leg of lamb, boned. Wipe, stuff and truss in shape. Sprinkle with salt, pepper and dredge with flour. Place on rack in dripping pan, put in hot oven and baste with dripping melted in one cup hot water, as soon as flour begins to brown; continue basting every fifteen minutes until meat is done, which will require about two hours; add one cup of stock to pan while meat is cooking. When richly browned cover closely and finish cooking.

To carve a boned leg of lamb, cut in thin slices across the grain, beginning at top of shoulder. When trussed in shape meat looks like a goose without wings or legs.

#### STUFFING FOR LAMB

(See recipe Page 154 for stuffing, adding 3/4 teaspoon poultry seasoning.)[88]

# **MINT SAUCE**

1 bunch of mint finely chopped.

<sup>1</sup>/<sub>3</sub> cup vinegar.

2 tablespoons cold water.

2 tablespoons powdered sugar.

PROCESS: Dilute vinegar with cold water, add sugar and stir until sugar is dissolved, pour over mint (there should be four tablespoons of mint), place on back of range and infuse for one-half hour.

## **NEW POTATOES WITH NEW PEAS**

Prepare potatoes as for New Potatoes with Chive Sauce (see recipe <u>Page 78</u>), omitting the Chives. Cook one cup of new peas until tender, in as little boiling salted water as possible. Drain; add to potatoes. Reheat potatoes and peas in Cream Sauce.

#### SWISS CHARD WITH BACON

Wash and pick over Swiss Chard. Cook in boiling salted water, using just enough water to prevent Chard from burning. Drain and chop fine. Arrange in a mound on a chop platter, surround (crown fashion) with "hard-boiled" eggs cut in halves lengthwise, having cut side out. Cut a slice off the large end of each egg so that they will stay in place. Cut five slices of bacon in narrow strips crosswise. Try out one-third cup. Add one-fourth cup vinegar, diluted with one-fourth cup hot water, pour while hot over the Swiss Chard, scattering the scraps of bacon over top of mound.

#### **CHERRY DUFF**

4 cups pitted cherries.

2 cups sugar.

1 teaspoon lemon juice.

1½ tablespoons Cottolene.

2 cups flour.

4 teaspoons baking powder.

1 teaspoon salt.

3/4 cup milk or thin cream.

PROCESS: Mix and sift flour, baking powder and salt; rub Cottolene in lightly with the tips of fingers; add milk and mix to soft dough. Put sugar, cherries, drained from juice, and lemon juice in bottom of well-greased baking dish. Cover with dough, place in steamer, set over kettle of boiling water, lay a crash towel over steamer, replace cover, and steam pudding forty-five minutes. Serve with cherry juice, thickened with arrow root and sweetened.

[89]

I'm quite ashamed—'tis mighty rude
To eat so much—but all's so good!
—Pope.

[90]

July First Sunday



COLD CONSOMMÉ

VEAL LOAF (HOT)—TOMATO SAUCE

(OR)

COLD—WITH STRING BEAN SALAD

SARATOGA CHIPS BEETS IN DRAWN BUTTER

FIGS IN SHERRY JELLY WITH WHIPPED CREAM

NUT AND RAISIN CAKE WITH CARAMEL FROSTING

ICED COFFEE

CHICKEN CONSOMMÉ (COLD)

Place a four-pound fowl in stock pot and a small knuckle of veal; add four quarts of cold water and heat slowly to boiling point. Skim, reduce heat and let simmer five hours. Do not allow liquid to boil as it will destroy its gelatinous properties, and the stock will be turbid. The last hour of cooking add one-third cup each celery, carrot and turnip cut in small dice, one-third cup sliced onion, one teaspoon peppercorns, one tablespoon salt, three sprays thyme, one spray marjoram, two sprays parsley, one-half bay leaf. Remove fowl and knuckle; strain soup through double cheese cloth, cool quickly, and remove all fat; clear. Fill Bouillon cups three-fourths full and chill. This should be a clear, savory jelly.

#### TO CLEAR SOUP STOCK

After straining the stock through double cheese cloth, remove all fat and put the stock into a four-quart stew-pan. Place on range and allow the white and shell of one egg for each quart of stock. Beat the eggs slightly and crush shells in small bits, add slowly to stock, stirring constantly but slowly until the boiling point is reached;[91] let boil two minutes. Reduce the heat so that stock barely simmers twenty minutes, skim and strain through double cheese cloth placed over fine soup strainer. If stock to be cleared is not sufficiently seasoned, add more seasoning before clearing.

## **VEAL LOAF**

Wipe three pounds of lean veal, discarding all skin and tissue. Pass meat through the meat-chopper twice, with one-half pound of salt pork; add six crackers rolled, one-fourth cup cream, juice of one small lemon (about two tablespoons), one tablespoon salt, one-half tablespoon black pepper, onion juice to taste. Mix thoroughly and pack solidly in a granite, brick-shaped bread pan, spread top evenly and brush with slightly beaten white of egg. Bake in a moderate oven three hours, basting often with one-fourth cup of pork fat or dripping diluted with one-fourth cup boiling water. Prick surface with a fork that fat may penetrate meat. Chill, remove to serving platter, surround by any good vegetable salad. If served hot, surround with Tomato, Creole or Espagnole Sauce. This may be prepared Saturday.

## **STRING BEAN SALAD**

Marinate cold, cooked, stringless beans with French Dressing. There should be enough beans to make a generous border around a cold veal loaf. Sprinkle beans thickly with small onions thinly sliced and the rings separated. Garnish edge of dish with sprays of parsley and Nasturtium blossoms. The finely chopped seed-cells may also be sprinkled over beans and is quite an addition.

#### **SARATOGA CHIPS**

Wash and pare the desired number of uniform-sized potatoes. Slice thinly (using slaw cutter) into a bowl of cold water. Let stand several hours, changing the water often or until it is quite clear. Drain and drop them into a kettle of boiling water; allow them to boil just one minute. Drain quickly and cover with cold water. Drain from cold water and dry between towels. Fry a few at a time in deep hot Cottolene, keeping them moving with the skimmer. Drain on soft brown paper and sprinkle with salt.[92]

#### **BEETS IN DRAWN BUTTER**

Wash the small new beets and cook in boiling salted water until tender. Drain and cover with cold water. Rub off the skins and slice them or cut them in cubes. Reheat them in

# **DRAWN BUTTER (SOUR SAUCE)**

Melt two tablespoons butter in a sauce-pan; add three tablespoons flour, stir to a smooth paste and add gradually, while stirring constantly, one cup boiling water. Boil two minutes, then add four tablespoons hot cream and four tablespoons vinegar (if vinegar is too acid use two tablespoons each of vinegar and water), season with salt and pepper.

## FIGS IN SHERRY JELLY

1 tablespoon granulated gelatine.

1/4 cup cold water.

3/4 cup boiling water.

1/2 cup best table Sherry wine.

Juice of 1 small lemon.

1/2 dozen washed figs.

Whipped Cream.

1/2 cup sugar.

PROCESS: Soak gelatine in cold water, then dissolve it in boiling water; add sugar and stir occasionally until mixture begins to thicken, then add wine and lemon juice. Chill a pint mold in ice water (a fancy mold is attractive for this purpose). Separate the figs, slice them thinly and dip some of them in the jelly and use them for decorating the mold; then fill the mold with alternate layers of sliced figs and the mixture, allowing the jelly to "set" each time before adding the slices of figs. Chill thoroughly. Unmold jelly on serving dish and surround with whipped cream sweetened and flavored as desired. Use pastry bag and rose tube for this purpose.

#### **NUT AND RAISIN CAKE**

<sup>1</sup>/<sub>3</sub> cup Cottolene.

1 cup fine sugar.

3 eggs unbeaten.

1 cup pecan nut meats.

 $^{2}/_{3}$  cup raisins.

2 cups pastry flour.

4 teaspoons baking powder.

34 cup milk.

Grated rind of half an orange.

½ teaspoon cinnamon.

1/4 teaspoon mace.

½ teaspoon salt.

[93]

PROCESS: Cream Cottolene, add sugar gradually, stirring constantly, add eggs, one at a time and beating each in thoroughly before adding another. Pass nuts and raisins through meat chopper, then mix with flour sifted with baking powder, salt and spices; add alternately to first mixture with milk, beating constantly. Turn mixture into a well-greased tube pan and bake thirty-five to forty minutes in a moderate oven. Spread with

#### CARAMEL FROSTING WITH NUTS

1¼ cups soft brown sugar. ¼ cup granulated sugar. ½ cup boiling water. Whites 2 eggs. ½ teaspoon almond extract.

½ cup pecan nut meats broken in pieces.

PROCESS: Boil sugar and water together as for Boiled Frosting (see recipe <u>Page 56</u>). Pour slowly onto beaten whites of eggs, beating constantly, continue beating until frosting is nearly cool. Put pan containing frosting in a larger vessel of boiling water, place on range and cook until mixture granulates around sides of pan, stir constantly while cooking. Remove from hot water and beat until frosting will keep its shape when dropped from spoon. Add nut meats and flavoring. Spread on cake, using wooden spoon to give surface a wave-like appearance.

## **ICED COFFEE**

Follow directions for making Boiled Coffee, using four cups boiling water. Chill and serve in tall glasses filled with cracked ice; add cream and sugar.

[94]			
July Second	Sunday	 	 



CONSOMMÉ WITH VEGETABLES

BAKED STUFFED BLACK BASS—EGG SAUCE

PARSLEY POTATOES CAULIFLOWER WITH CHEESE SAUCE

THIN CORN BREAD

TOMATO AND ONION SALAD

STEAMED BLUEBERRY PUDDING—FOAMY SAUCE

ICED TEA CAFÉ NOIR

# **CONSOMMÉ WITH VEGETABLES**

To six cups Consommé (for recipe see <u>Page 149</u>) add French string beans cut in diamonds, carrots cooked and cut in tiny fancy shapes (using French vegetable cutters), and French peas. Serve with toasted Cheese Crackers.

# BAKED BLACK BASS

Clean a four-pound Black Bass, pickerel or haddock, sprinkle with salt, stuff and sew with No. 8 cotton thread. Cut four or five diagonal gashes on each side of backbone and lay in strips of fat salt pork. Have the gashes on one side come between gashes on the other. The fish may be skewered in the shape of the letter S, or placed in an upright position on a well-greased fish sheet, laid in the bottom of a dripping-pan. Brush over with melted butter and sprinkle with salt and pepper, dredge with flour and strew small pieces of fat pork around fish. Bake one hour in a hot oven, basting every ten minutes, first with melted butter or dripping, then with fat in dripping-pan as it is tried out. Dispose on hot serving platter, pour around Egg Sauce and garnish with sprays of parsley.

#### STUFFING FOR FISH

½ cup cracker crumbs.
1 cup stale bread crumbs.
5 tablespoons butter.
½ teaspoon salt.
½ teaspoon pepper.
½ cup hot water.
Onion juice.
[95]

PROCESS: Mix crumbs, add seasoning, melt butter and hot water, add to crumbs, toss lightly with a fork and add onion juice to taste.

#### **EGG SAUCE**

To Drawn Butter Sauce add one-half teaspoon Anchovy Essence and two hard-cooked eggs cut in thin slices. Sprinkle all with finely chopped parsley. (For Drawn Butter Sauce see <u>Page 92</u>.)

## **THIN CORN BREAD**

3/4 cup yellow corn meal. 11/4 cups flour. 2 tablespoons sugar. 5 teaspoons baking powder. 3/4 teaspoon salt. 1 cup thin cream. 1 egg well beaten.

2 tablespoons Cottolene.

PROCESS: Mix and sift the dry ingredients; add cream, beaten egg and Cottolene, beat thoroughly; bake in a well-greased, shallow pan, in a hot oven, twenty-five minutes; five minutes before removing from oven, brush over with melted butter or milk to give it a richer color. Serve with baked or broiled fish.

# **PARSLEY POTATOES**

Select smooth, uniform-sized new potatoes; wash, scrape and cover with cold water. Let stand one hour; drain and place in steamer, cover closely and steam until soft. Remove to serving dish; dot over with bits of butter and sprinkle at once with coarse salt and finely chopped parsley.

#### **CAULIFLOWER WITH CHEESE SAUCE**

Select a medium-sized, firm cauliflower. Trim off leaves, cut off stalk, and soak one hour (head down) in cold salt water to cover. Cook (head up) until soft but not broken (about thirty minutes) in boiling salted water. Drain and place carefully in a buttered, shallow baking dish, pour over one and one-half cups of Cheese Sauce, sprinkle with buttered crumbs and place in oven until crumbs are browned. Serve in baking dish.[96]

#### **CHEESE SAUCE**

3 tablespoons butter.

2 tablespoons flour.

½ teaspoon salt.

<sup>1</sup>/<sub>8</sub> teaspoon pepper.

Few grains cayenne.

1½ cups hot milk.

½ cup cheese cut in small pieces.

PROCESS: Melt butter in a sauce-pan, add flour, mixed with seasonings, stir to a smooth paste; let cook one minute, stirring constantly. Pour on gradually hot milk and beat until smooth and glossy. Add cheese and when melted pour over cauliflower.

#### TOMATO AND ONION SALAD

Arrange a nest of heart lettuce leaves in salad bowl; place in center three peeled and chilled tomatoes, cut in quarters; thinly slice a mild onion, separate the rings and strew them over tomatoes, sprinkle all with green and red peppers finely chopped. Serve with French Dressing.

# **STEAMED BLUEBERRY PUDDING**

21/8 cups bread flour.

4 teaspoons baking powder.

1 teaspoon salt.

2 tablespoons Cottolene.

1 cup milk.

1 cup blueberries.

PROCESS: Mix and sift flour, baking powder and salt; rub in Cottolene with tips of fingers, add milk gradually, stirring constantly; turn on a floured board, knead slightly, then roll out to one-half inch thickness; place berries in center mixed with one-half teaspoon salt and two tablespoons sugar; fold dough over, pinch the edges together to form a large ball; lift carefully into a well-greased, two-quart pail, cover closely and steam one and one-half hours. Serve with

#### **FOAMY SAUCE**

2 egg whites. 1 cup sugar. 3/4 cup thin hot cream. 1 tablespoon Sherry Wine. Nutmeg.

PROCESS: Beat the whites of eggs until stiff, add sugar gradually, beating constantly. Add hot cream slowly, continue beating. Add Sherry wine and a sprinkle of nutmeg. Milk may be used in place of cream, if the latter is not available.

97]	
 ıly hird Sunday	

# Menu

TOMATO BOUILLON—CHEESED BUTTER THINS

RADISHES PICKLES

COLD BOILED TONGUE CHILI SAUCE

POTATO SALAD—BROILED TOMATOES

BLUEBERRY PIE—CHEESE BALLS

ICED CAFÉ AU LAIT

ICED COCOA

# TOMATO BOUILLON

Prepare a tomato sauce; there should be two cups. Strain this while hot through one thickness of cheese cloth into six cups of hot Bouillon. Reheat and serve in Bouillon cups with

#### **CHEESED BUTTER THINS**

Sprinkle Butter Thins lightly with grated cheese, seasoned with salt and a few grains cayenne. Place in the oven until crackers are crisp and cheese is melted.

## **BOILED TONGUE**

Wash and clean the tongue, cover with boiling water, to which add one-third cup each carrots, turnips and onion cut in dice; two sprays each parsley and thyme, one-half teaspoon peppercorns and one-half dozen cloves. Simmer until tongue is tender. Let cool in liquor in which it was cooked, remove the skin and brush with melted butter. Cover with fine, buttered bread crumbs, after arranging in dripping pan. Bake twenty minutes, basting often with hot stock or port wine. Chill and slice thinly; garnish with triangles of buttered toast sprinkled with finely chopped parsley.[98]

## **CHILI SAUCE**

- 2 dozen ripe tomatoes.
- 1 dozen onions finely chopped.
- 1 dozen peppers finely chopped.
- 1 cup brown sugar.
- 4 cups cider vinegar.
- 4 tablespoons salt.

PROCESS: Scald, peel and chop tomatoes; then add remaining ingredients in the order given. Place on range, bring to boiling point and cook slowly until thick. Add more salt and sugar if necessary. Turn into sterilized fruit jars, seal and store. Serve with meats, fish, etc.

#### POTATO SALAD

Cut balls from raw potatoes, using a French vegetable cutter. There should be three cups. Cook potato balls with three slices of onion in boiling salted water until tender. Drain, chill and marinate with French Dressing, then cover with Boiled Dressing. Arrange in a mound on serving platter, surrounded with a border of nasturtium blossoms and leaves. Sprinkle top with finely chopped chives.

#### **BOILED SALAD DRESSING**

½ cup butter.

11/4 teaspoons salt.

1 teaspoon mustard.

¼ teaspoon paprika.

1 tablespoon sugar.

Yolks 4 eggs.

2 tablespoons flour.

<sup>1</sup>/<sub>4</sub> cup vinegar diluted with 2 tablespoons water. 1 cup cream.

PROCESS: Melt butter in sauce-pan; add flour mixed with seasonings, add egg yolks slightly beaten and vinegar and water. Cook over hot water until mixture thickens. Cool. Whip cream and fold into mixture. Beat well, chill and serve with potato salad.

#### **BROILED TOMATOES**

Cut firm, ripe tomatoes in halves, crosswise. Rub each half lightly with a clove of garlic, sprinkle with salt, pepper, and fine, buttered bread crumbs mixed with a tablespoon of sugar. Place in a well-buttered broiler and broil five minutes. Remove carefully to a well-buttered shallow ramekin, dot over with bits of butter, finish cooking in the oven, and serve.[99]

#### **BLUEBERRY PIE**

Line a deep, perforated pie tin with Plain Paste; brush over with white of egg slightly beaten. Fill with three cups blueberries mixed with one cup sugar, two tablespoons flour, one tablespoon butter cut in bits, one-eighth teaspoon salt, one tablespoon lemon juice. Wet edges, cover with crust, flute the rim and bake thirty-five minutes in a hot oven at first to set the crust, then reduce the heat and finish baking.

## CHEESE BALLS

Rub to a paste one roll Neufchatel cheese; to this add one-half cup chopped pecan meats and one-half teaspoon finely chopped, mild red pepper; season with salt and roll with the "butter paddles" in small balls the size of Queen olives. Serve with berry or cherry pies.

# ICED CAFÉ AU LAIT

1 cup medium ground coffee. White 1 egg.

3 cups boiling water.

3 cups scalded milk.

1 cup cold water.

PROCESS: Scald enameled coffee pot. Beat white of egg slightly. Dilute with one-half cup cold water, mix with coffee, turn into coffee pot and add boiling water, stir until well mixed. Place on range and let boil five minutes. Stir down and pour some into a cup to clear the spout of grounds. Return to pot and add remaining half cup of cold water. Place on back of range for ten minutes, where it will keep hot but not boil. After removing coffee to back of range, put milk into double boiler and, when scalded, pour the two together in another scalded coffee pot. Chill and serve.



WATERMELON WITH SHERRY SAUCE

CONSOMMÉ PRINTANIERE—IMPERIAL RINGS

STUFFED HEARTS WITH VEGETABLES

POTATO PUFF

CABBAGE SALAD

RASPBERRY WHIP—WHITE NUT CAKE

ICED COFFEE

# WATERMELON WITH SHERRY SAUCE

Scoop balls out of the center of watermelon using French potato cutter. Pour over Sherry Sauce and place them carefully in a freezer, packed in salt and ice, let stand until thoroughly chilled (about one and a half hours). Serve with Sherry Sauce in tall champagne glasses.

#### **SHERRY SAUCE**

Cook one cup sugar with one-fourth cup of water three minutes. Cool slightly and add one-half cup Sherry, three tablespoons Sloe gin and a sprinkle of salt. Chill and pour over watermelon balls.

# CONSOMMÉ PRINTANIERE

To one quart of Chicken Consommé add one tablespoon each of cooked carrot and turnip, cut in small fancy shapes (using French vegetable cutter for this purpose), small peas, French beans and asparagus tips. Heat these vegetables in a small quantity of hot consommé; drain, place them in hot soup tureen and pour over boiling consommé.

#### **IMPERIAL RINGS**

Cut stale bread in one-third inch slices. Stamp out circles three inches in diameter; with a smaller cutter (size of top of pepper shaker)[101] cut out center, leaving rings about one-third inch wide. Brush with melted butter, sprinkle lightly with salt and paprika, and brown delicately in the oven. Serve in a circle overlapping each other on a plate covered with a doily.

# STUFFED HEARTS WITH VEGETABLES

Clean and wash three calves' hearts; stuff and skewer into shape. Draw small strips of salt pork (lardoons) through edges of hearts. Sprinkle with salt and pepper, dredge with flour and brown well in hot Cottolene, with two slices onion, four slices carrot, one blade celery cut fine, two sprays parsley, two small bits bay leaf, three cloves and one-half teaspoon peppercorns. When hearts are richly browned, remove to Dutch oven, casserole or deep baking dish. Add two cups Brown Stock, cover closely and cook slowly in the oven until tender (about two hours), basting six times while cooking.

Cut three slices of stale bread one-third inch thick, shape with large round cutter; with a small cutter remove centers to form rings: brush with melted butter and brown delicately in the oven. Arrange them on hot serving platter, set a heart in each ring and surround with new carrots and turnips cut Julienne style and cooked in boiling salted water until tender. There should be one and one-half cups each. Drain and dress with Maître d'Hôtel Butter.

#### STUFFING FOR HEARTS

½ cup cracker crumbs.
½ cup stale bread crumbs.
2 inch cube fat salt pork finely chopped.
2 blades celery finely chopped.
½ teaspoon finely chopped parsley.
1 tablespoon onion finely chopped.
Salt, pepper.

PROCESS: Mix ingredients in the order given and season well with salt and pepper.

#### **POTATO PUFF**

Prepare two and one-half cups hot mashed potatoes. Add two and one-half tablespoons butter, one-half teaspoon baking powder, season with salt and pepper and moisten with one-half cup hot cream or milk, beat thoroughly. Add the whites of two eggs beaten until[102] stiff. Pile lightly in a buttered baking dish and bake until well puffed and browned.

#### **NEW CABBAGE SALAD**

Mix two cups of new cabbage, finely shredded, with one-half cup of celery cut in small pieces and one mild onion finely chopped. Add one-half tablespoon Worcestershire Sauce to one cup of boiled salad dressing and mix thoroughly with cabbage. Chill. Serve in onion cups or in nests of crisp lettuce leaves.

#### RASPBERRY WHIP

1½ cups red raspberries.1 cup powdered sugar.White 1 egg.

PROCESS: Mix sugar with berries and turn into bowl in which white of egg is slightly beaten, then mash berries and sugar and mix thoroughly with egg. Beat with a wire whip until mixture is stiff to stand. Pile lightly on a chilled serving dish and surround with macaroons. Serve with

# **GOLDEN SAUCE**

1 egg.

1 cup powdered sugar.

3 tablespoons Sherry wine.

PROCESS: Beat yolks until thick and light, add one half the sugar gradually, beating constantly: beat whites until stiff, gradually adding the remaining half cup sugar. Combine mixtures, add wine and beat thoroughly.

# WHITE NUT CAKE

<sup>1</sup>/<sub>3</sub> cup Cottolene.

1½ cups fine sugar.

3/4 cup cold water.

21/4 cups pastry flour.

4 teaspoons baking powder.

¼ teaspoon salt.

Whites 4 eggs beaten until stiff.

½ teaspoon Almond extract.

1 cup English walnut meats broken in pieces.

PROCESS: Cream Cottolene, add sugar gradually, beating constantly. Mix and sift flour, baking powder and salt, add alternately to first mixture with water, add nut meats and extract; cut and fold[103] in whites of eggs. Bake in a sheet thirty-five minutes in a moderate oven. Spread with

#### MAPLE FROSTING


1 cup maple sugar.

½ cup boiling water.

White 1 egg.

<sup>1</sup>/<sub>8</sub> teaspoon cream of tartar.

PROCESS: Boil sugar, water and cream of tartar together until it spins a thread from tip of spoon. Pour slowly in a fine stream on the beaten white and continue beating until of the consistency to spread over cake. (To get the exact proportion of sugar, weigh one level cup of granulated sugar to ascertain by weight how much Maple sugar is required for this amount of water and white of one egg. It will weigh about one-half pound.)



[104]

July Fifth Sunday



CREAM OF LETTUCE SOUP

PRESSED CHICKEN

TOMATO SALAD

LATTICE POTATOES—GREEN CORN PUDDING

PEACH ICE CREAM—RICH CHOCOLATE CAKE

SPICED ICED TEA

# **CREAM OF LETTUCE SOUP**

- 2 cups White Stock.
- 2 heads lettuce.
- 2 tablespoons rice.
- 2 tablespoons butter.
- 1 teaspoon finely chopped onion.
- ½ cup hot cream.
- 1 egg yolk.

Salt and pepper. Few grains nutmeg.

PROCESS: Cook the onion in butter five minutes (without browning), add rice, lettuce finely chopped, and stock, cover and cook until rice is soft; add hot cream, slightly beaten yolk of egg and seasonings. Do not allow soup to boil after adding egg yolk. Discard outer leaves of lettuce, using only the hearts for soup.

# **PRESSED CHICKEN**

Disjoint a four- or five-pound fowl, cover with boiling water and let simmer until tender, with one carrot sliced, one onion sliced, a blade or two of celery broken in inch pieces, two sprays parsley and one-half teaspoon peppercorns. Add one tablespoon salt the last hour of cooking. Drain chicken from liquor, remove the skin and bones; strain liquor, return to range and let simmer until reduced to one cup, strain and reserve. When the meat is nearly cold, cut it in small cubes or chop fine; remove all fat from liquor, reheat and add chicken, stirring it slowly, season with salt and pepper if necessary. Decorate a granite, brick-shaped bread pan with[105] "hard boiled" eggs cut in rings or fancy shapes, over these pack the chicken mixture very carefully so as not to disturb the decorations. Cover with a buttered paper, place a weight over paper and let stand over night in a cold place. Serve with Tomato Salad.

# **TOMATO SALAD**

Wash garden cress and shake dry, arrange a bed on large oval platter, discarding all coarse leaves and stems. Peel and chill five uniform-sized tomatoes, cut a slice from the stem ends and scoop out the pulp, invert tomato cups on a plate and set aside in a cool place. Chop fine the solid pulp of the tomato with one chilled and pared cucumber, add two tablespoons finely chopped chives, stir in one cup of Cream Dressing and refill tomato cups with mixture heaping them in pyramids. Dispose these tomato cups at intervals in cress border and place mold of pressed chicken in center.

#### **CREAM SALAD DRESSING**

1½ teaspoon salt.
½ tablespoon mustard.
1 tablespoon sugar.
1 egg slightly beaten.
½ tablespoons melted butter.
¾ cup cream.
4 tablespoons vinegar.

PROCESS: Mix ingredients in the order given, adding vinegar very slowly, beating constantly. Cook in double boiler until mixture thickens; continue beating, strain at once and chill.

# **LATTICE POTATOES**

Wash and pare potatoes of a uniform size. Slice on a corrugated vegetable slicer, which is made for this purpose. Wash slices in cold water, changing the water several times; then let stand

several hours in cold water. Drain and dry with crash towels. Fry a few at a time in deep hot Cottolene, drain on brown paper, sprinkle with salt. Pile on a lace paper doily in a fancy basket.

## **GREEN CORN PUDDING**

To two cups of cooked green corn, cut from the cob (or one can of corn) chopped fine, add two eggs slightly beaten, one teaspoon[106] salt, one-eighth teaspoon pepper, one teaspoon sugar, two tablespoons melted butter, and two cups scalded milk. Mix well and turn into a buttered pudding dish; bake until firm in moderate oven.

# PEACH ICE CREAM NO. 1

1½ cups peach pulp.
1½ cups granulated sugar.
Juice one lemon.
1 quart thin cream.

PROCESS: Pare and stone choice, ripe peaches and rub the pulp through a purée strainer; add sugar and lemon juice, turn into the can of freezer packed in ice and salt (using three measures of crushed ice to one of rock salt); add cream and freeze in the usual way.

# **RICH CHOCOLATE CAKE**

½ cup Cottolene.

1½ cups sugar.

4 eggs.

4 squares chocolate.

1 teaspoon cinnamon.

<sup>1</sup>/<sub>3</sub> cup hot water.

½ cup milk.

2 cups flour.

3 teaspoons baking powder.

¼ teaspoon salt.

1 teaspoon vanilla.

PROCESS: Cream Cottolene, add sugar gradually, stirring constantly. Melt chocolate over hot water, add hot water specified in recipe and beat immediately into creamed butter and sugar; add yolks of eggs beaten until thick and light. Mix and sift flour, cinnamon, baking powder and salt; add to first mixture alternately with milk, add vanilla. Cut and fold in the stiffly-beaten whites of eggs. Bake in a shallow pan forty to forty-five minutes. Cover with Boiled Frosting (for recipe see Page 56).

## **SPICED ICED TEA**

4 teaspoons tea.

2 cups boiling water.

9 cloves.

PROCESS: Follow recipe for making tea. Strain into pitcher over cloves, chill, then pour into glasses filled with cracked ice. Sweeten to taste. The flavor of tea is preserved and is much finer

by chilling the infusion quickly, before pouring over ice. Allow three cloves for elarge Penang cloves are the best.	each glass. The
[107]	
Howard is the best someoning for most	
And thirst for drink. —Cicero.	

August First Sunday



NOVA SCOTIA CANAPÉS

PAN BROILED FILLETS OF BEEF—SULTANA SAUCE

CARLSBAD POTATOES

PEAS AND ONIONS FRENCH STYLE

LETTUCE, PEPPERGRASS AND ONION SALAD

PEACH ICE CREAM—COCOANUT CAKE

Coffee

# **NOVA SCOTIA CANAPÉS**

Cut white bread in one-third inch slices; stamp out with heart-shaped cutter; spread both sides thinly with butter, brown them delicately in the oven. Mince Nova Scotia smoked salmon and moisten with Mayonnaise or Boiled Salad Dressing. Spread each heart with mixture, dispose a dainty border of finely chopped white of egg around each and tip it off with a sprinkle of the yolk pressed through a sieve. Do not cover the salmon entirely with the egg. Arrange canapés on small plates covered with a lace paper doily; garnish each with a spray of parsley and serve as first course.

# PAN BROILED FILLETS OF BEEF

Have fillets of beef cut one and one-half inches thick; shape in circular forms. Broil ten minutes in a hissing, well-buttered frying pan, turning every ten seconds for the <u>first</u> two minutes, that the surface may be seared thoroughly, thus preventing the loss of juices. Turn occasionally afterward. When half done season with salt, pepper, reduce heat and finish cooking. Arrange on hot serving platter and spread generously with soft butter. Pour over Sultana Sauce. (For recipe see <u>Page 61</u>.)

# **CARLSBAD POTATOES**

Wash and pare one dozen small, uniform-sized potatoes; soak one hour in cold water to cover. Drain, put in stew-pan and cover with one quart of boiling water. Add two tablespoons butter and[109] two teaspoons salt. Cook until soft (but not broken), then drain. Return to stew-pan. Add one-third cup butter, one and one-half tablespoons lemon juice, and one-eighth teaspoon paprika. Cook four or five minutes, shaking the pan occasionally. Place in hot serving dish and sprinkle with one tablespoon chopped parsley.

# PEAS AND ONIONS—FRENCH STYLE

Cut one slice bacon in shreds crosswise, using the shears for this purpose. Cook bacon with one-fourth cup butter about ten minutes, without scorching bacon. Remove scraps of bacon, add two cups fresh peas, one dozen small onions and a sprig of mint. Cook until peas and onions are soft, adding one-fourth cup boiling water to prevent scorching. Beat one egg yolk slightly, add one-third cup cream and one head of lettuce cut in quarters (use lettuce hearts), season with salt and pepper. Let boil up once and serve.

#### LETTUCE, PEPPERGRASS AND ONION SALAD

Separate the heart leaves of two solid heads of lettuce. Wash, drain and chill; arrange them in a nest in salad bowl. Sprinkle between and over leaves four tablespoons finely chopped peppergrass and small, thinly sliced onions, separating the rings. Marinate with French Dressing; chill and serve.

## PEACH ICE CREAM No. 2

4 cups milk.

3 cups heavy cream.

1 cup sugar.

1 tablespoon lemon extract.

¼ teaspoon salt.

2 cups fresh peach pulp.

PROCESS: Pare and pit peaches; stew until soft, rub through a sieve. Then mix ingredients in the order given. Add peach pulp and freeze. Let stand two hours before serving.

#### **COCOANUT CAKE**

(For recipe see	Page 56.
-----------------	----------

August Second Sunday



CONSOMMÉ (COLD)

BROILED CHICKEN—SAUCE VIENNAISE

POTATO ROSES

CORN FRITTERS

CAULIFLOWER À LA BÉCHAMEL

Dressed Head Lettuce

SALAD ROLLS

BLACKBERRY ROLY-POLY

**CREAMY SAUCE** 

Coffee

# COLD CONSOMMÉ

(For recipe see Page 90.)

## **BROILED CHICKEN**

Singe, wipe and with a sharp pointed knife (a boning knife) split the broiler down the back the entire length, beginning at back of neck. Lay open and remove entrails, etc., remove ribs and breast-bone, then cut the tendons at joints. Rub bird over with soft butter, sprinkle with salt and place on a well-greased broiler or in a well-greased wire broiler. Cook twenty-five minutes under a gas flame or over glowing coals, turning often. Baste bird over several times with melted butter if it appears dry. When evenly browned, remove to well-greased dripping pan, spread again with soft butter, cover closely, and bake until tender at the joints. Serve with

#### **SAUCE VIENNAISE**

Reduce one small can of tomatoes by slow cooking to a thick pulp; when strained there should be two tablespoons. To three-fourths cup Mayonnaise Dressing add three-fourths

tablespoon finely chopped capers, one teaspoon finely chopped parsley, two[111] teaspoons each finely chopped gherkins and olives, one teaspoon finely chopped onion or chives. Add tomato pulp, mix well and keep in a cool place until ready to serve.

# **MASHED POTATOES (FOR ROSES)**

To three cups of hot riced potatoes add three tablespoons butter, one teaspoon salt, the beaten yolks of three eggs and enough hot milk to allow the mixture to pass readily through the pastry-bag with rose tube attached. Shape as roses on a buttered tin sheet, brush over lightly with egg slightly beaten and diluted with one tablespoon milk, and brown delicately in oven.

TO SHAPE ROSES

Fill pastry bag with potato mixture. Hold the bag upright with tube pointing downward. Guide tube with left hand and press out potato with the right, making a circular motion. When roses are the desired size press the tube gently into mixture and withdraw it quickly to stop the flow and give the pyramid a pointed finish. Sweet potatoes may be prepared in the same manner.

# **CORN FRITTERS**

(For recipe see <u>Page 63</u>.)

# **CAULIFLOWER À LA BÉCHAMEL**

Select a firm, white cauliflower, remove leaves and cut off the stalk. Soak (head down) in cold salt water to cover. Drain and cook (head up) in boiling salted water to cover until tender but not broken apart. Drain well and dispose on shallow serving dish. Pour over one and one-half cups Béchamel Sauce (see <u>Page 85</u>). Sprinkle with finely chopped parsley.

#### DRESSED HEAD LETTUCE

Select a large, firm head of lettuce. Remove all wilted leaves. Separate the heart leaves sufficiently to wash them thoroughly. Drain, arrange leaves on shallow serving plate, keeping them in their original shape if possible. Sprinkle over all finely shredded red and green prepared peppers. (To prepare peppers, plunge them into[112] boiling water, then quickly rub off the glazed outer skin, drop peppers into cold water until crisp. Cut a slice from the stem ends, remove seeds and veins, then cut in thread like rings.) Serve with French Dressing, to which add one tablespoon Roquefort cheese. Blend well before pouring over Salad.

# **BLACKBERRY ROLY-POLY**

2 cups blackberries.

½ cup water.

1 cup sugar.

¼ teaspoon salt.

2 cups pastry flour.

4 teaspoons baking powder.

½ teaspoon salt.

4 tablespoons Cottolene.

Yolk 1 egg.

White 1 egg slightly beaten. Granulated sugar. Ground cloves.

PROCESS: Cook blackberries in water and salt until berries are soft. Rub through a sieve and add sugar to pulp; return to range and cook until mixture thickens, stirring occasionally. Sift flour with baking powder and salt, work in Cottolene with tips of fingers, and mix to a soft dough with yolk of egg mixed with one-half cup of milk. Turn onto a floured board, knead slightly and roll out in a rectangular sheet one-fourth inch thick. Divide this into four pieces, longer than wide. Spread each with the blackberry sauce and roll up like jelly roll; wet the edges, press lightly to prevent unrolling. Lay on buttered sheet and brush tops with white of egg, sprinkle with sugar and a few grains cloves. Bake twenty-five minutes in a hot oven. Serve hot with remaining sauce kept hot over hot water or with

#### **CREAMY SAUCE**

½ cup butter.

<sup>2</sup>/<sub>3</sub> cup powdered sugar.

2 tablespoons milk.

2 tablespoons Sherry wine.

Few grains nutmeg.

PROCESS: Cream butter, add sugar gradually, stirring constantly, add milk and wine very slowly, continue beating. Add a sprinkle of nutmeg. To avoid having sauce curdle, milk and wine must be added drop by drop.

[113]

August Third Sunday



CANTALOUPE À LA MODE

CONSOMMÉ AU RIZ—CHEESE BALLS

SPICED BEEF—WHIPPED CREAM HORSERADISH SAUCE

POTATOES ITALIAN STYLE—SUCCOTASH

PEAR SALAD

#### PEACH COTTAGE PUDDING WITH CREAM

$\sim$		
$\mathbf{C}$	FFI	715
$\sim$	'1 1 1	ــانــ

# **CANTALOUPE À LA MODE**

Wash small ripe <u>cantaloupe</u> (Rockyfords) with a brush, and chill thoroughly. Cut in halves lengthwise and fill with Pineapple or Raspberry Ice. Arrange on a bed of cracked ice; serve one-half melon to each guest.

# **RASPBERRY ICE**

4 cups water.

1-3/4 cups sugar.

2 cups raspberry pulp.

<sup>1</sup>/<sub>4</sub> cup orange juice.

2 tablespoons lemon juice.

PROCESS: Make a syrup by boiling water and sugar twenty minutes. Mash berries and rub through a fine sieve, add orange and lemon juice, combine with syrup, strain and freeze. Shape with a cone mold and place in seed cavities of halves of cantaloupe.

# CONSOMMÉ AU RIZ

8 cups consommé.

½ cup washed rice.

6 cups cold water.

½ tablespoon salt.

PROCESS: Add salt to boiling water, then add rice slowly and let cook until rice is soft; drain. Pour over rice six cups cold water to separate kernels. Add rice to hot consommé and serve with Cheese Balls.[114]

#### **CHEESE BALLS**

4 tablespoons butter.

3/4 cup flour.

½ cup water.

½ teaspoon salt.

Few grains cayenne.

3 eggs.

1/4 cup grated Edam Cheese.

Cottolene.

PROCESS: Melt butter in a sauce-pan, add water, cook one minute; add flour mixed with seasonings. Cook until mixture leaves the sides of pan, stirring constantly. Cool slightly, add

unbeaten eggs one at a time, add cheese. Mix well and drop from tip of teaspoon into deep hot Cottolene. Drain and serve immediately.

#### **SPICED BEEF**

Wash and wipe six pounds of beef cut from the flank. Cover with boiling water; bring to the boiling point and skim. Reduce heat and simmer until meat is tender (time required about five hours), adding the last hour of cooking one-half cup each of carrot, onion and celery cut in dice, two sprays each of parsley and thyme, one of marjoram, six cloves, one-half teaspoon peppercorns and one tablespoon salt. Remove meat and reduce liquor to one and one-half cups; strain. Shred the meat, mix with the liquor and press in a granite, brick-shaped bread pan, packing solidly. When thoroughly cold, serve, cut in thin slices, with Whipped Cream Horseradish Sauce (for recipe see Page 120).

# **POTATOES A L'ITALIENNE**

To two cups hot riced potatoes, add one tablespoon finely chopped chives, one egg yolk well beaten, whites four eggs beaten until stiff, one-half cup grated cheese. Season with salt, pepper and a few grains cayenne. Pile lightly in a well-greased baking dish and bake from twenty-five to thirty minutes. Turn dish around several times carefully that mixture may puff evenly.

#### **SUCCOTASH**

Shell lima beans, wash and cover with boiling water; heat to boiling point and drain; throw away water and rinse beans, drain again. Cook in boiling, salted water until tender. Drain and add[115] to an equal quantity of hot boiled corn cut from the cob. Season with salt, pepper and butter. Reheat before serving.

# PEAR SALAD

Wipe, pare and remove the cores from the desired number of ripe (early) pears. Cut in eighths lengthwise. Arrange on beds of crisp cress, or lettuce heart leaves. Bestrew with prepared red peppers cut in very fine rings. Serve with French Dressing, using lemon juice in place of vinegar. Canned red peppers may be used when fresh peppers are not available. To prepare peppers, plunge them into boiling water for a moment, cut a slice from stem ends, remove seeds and veins, cover with cold water until crisp; drain dry, and cut in fine shreds.

# **PEACH COTTAGE PUDDING**

½ cup Cottolene.

1 cup sugar.

1 egg.

½ cup milk.

2 cups pastry flour.

4 teaspoons baking powder.

½ teaspoon salt.

1/4 teaspoon almond extract.

Fresh peaches sliced.

PROCESS: Cream Cottolene, add sugar gradually, stirring constantly; add egg well beaten. Mix and sift flour, baking powder and salt; add to first mixture alternately with milk. Add extract and beat thoroughly. Turn into a well-greased shallow pan, and bake twenty-five minutes in a moderate oven. Cut in three-inch squares; pile thinly-sliced fresh peaches on top of each portion, sprinkle thickly with powdered sugar and serve with rich cream.

			*	
[116]				
August Fourth Sunday	 	 		



BOILED HALIBUT (COLD)—VINAIGRETTE SAUCE

CUCUMBER BASKETS

**RADISHES** 

FRENCH FRIED POTATOES—BOILED SWEET CORN

FROZEN APRICOTS—SULTANA CAKE

**DEMI TASSE** 

ICED TEA

# **BOILED HALIBUT—COLD**

Have a piece of Halibut cut weighing two and one-half pounds. Tie in a square of cheese cloth (to prevent scum from settling on the flesh of fish). Cover with boiling water to which add salt and vinegar or lemon juice; the acid preserves the whiteness of the fish. Boil until the flesh leaves the bones (about thirty-five minutes). Drain and remove from cheese cloth. Pick out bones and remove skin. Place in a vessel that will preserve the shape of fish, chill and dispose fish on a cold serving platter on a bed of garden cress. Set a cucumber basket at intervals (one for each guest), and serve with

#### **VINAIGRETTE SAUCE**

1 teaspoon salt.

<sup>1</sup>/<sub>8</sub> teaspoon black pepper.

Few grains cayenne.

1 tablespoon Tarragon vinegar.

2 tablespoons Malt vinegar.

½ cup Olive oil.

1 tablespoon chopped olives.

1 tablespoon chopped pickle.

1 tablespoon chopped green or red pepper.

1 teaspoon chopped parsley.

1½ teaspoons chopped chives.

PROCESS: Put salt, pepper and cayenne in bowl, add oil slowly stirring constantly, add remaining ingredients and blend thoroughly. Chill and pour over Boiled Halibut.[117]

## **CUCUMBER BASKETS**

Select long cucumbers of uniform thickness (three cucumbers will make six baskets), cut a slice from both the stem and blossom ends, pare and cut in halves crosswise; cut from each piece a section so as to form a handle crosswise of cucumber. Scoop out the soft pulp and seeds, brush each basket over lightly with olive oil and sprinkle with finely chopped garden cress or parsley. Fill the baskets with Mayonnaise Dressing or Sauce Tartare (see recipe <a href="Page 84">Page 84</a>). Chill and serve in nests of peppergrass or lettuce heart leaves.

# FRENCH FRIED POTATOES

Wash and pare medium-sized potatoes, cut them lengthwise in eight pieces of a uniform size. Soak them in cold water two hours, changing the water several times. Drain from water and dry between towels. Then fry a few at a time in deep hot Cottolene. Drain on brown paper and sprinkle with salt. This is an easy method of preparing potatoes in hot weather. The potatoes may be prepared beforehand and the process of cooking is both simply and quickly done. Be sure the Cottolene is not too hot as the potatoes must be cooked through, as well as browned.

# **BOILED SWEET CORN**

Have the water boiling. Remove the husks and silk from the corn and drop them at once into the boiling water; bring water quickly to boiling point and let boil rapidly five to ten minutes (depending somewhat on age of corn). Drain from water and arrange in a napkin-covered platter; serve at once.

# **FROZEN APRICOTS**

Drain the apricots from the liquor in the can. Reserve liquor and cut fruit in one-fourth inch cubes. To the syrup add sufficient water to make four cups; add one cup orange juice; add one and one-half cups sugar. Cook five minutes, strain and pour over apricots; chill and freeze. Fresh apricots or peaches may be used when in season. The fresh fruit should be cooked until clear, in a syrup[118] made of four cups of water and two cups sugar. When this mixture is frozen to a mush, two cups of Whipped Cream may be added, if one desires a richer dessert.

### **SULTANA CAKE**

<sup>1</sup>/<sub>3</sub> cup Cottolene.

1 cup sugar.

2 eggs.

1 egg yolk.

1 cup Sultana raisins.

½ cup milk.

21/4 cups pastry flour.

4 teaspoons baking powder.

½ teaspoon salt.

½ teaspoon mace.

PROCESS: Cream Cottolene, add sugar gradually, stirring constantly; add well-beaten eggs and yolk. Mix and sift flour (except one tablespoon), baking powder and salt and mace; add to first mixture alternately with milk. Dredge raisins with tablespoon flour, add to mixture and beat thoroughly. Turn mixture into a well-greased, brick-shaped bread pan and bake forty minutes in a moderate oven. Frost if desired.

[119]

August Fifth Sunday



TOMATO CANAPÉ

COLD VEAL LOAF—WHIPPED CREAM HORSERADISH SAUCE

CREAMED NEW POTATOES

STEAMED SUMMER SQUASH

LETTUCE, GARDEN CRESS AND ONION SALAD

SLICED PEACHES—CHOCOLATE LAYER CAKE

ICED COFFEE I

LEMONADE

# TOMATO CANAPÉ

Fry circles of bread, cut one-third inch thick, in deep hot Cottolene. Sauté slices of tomato in hot butter. Drain both on brown paper. Cover each circle of bread with a slice of tomato, sprinkle with salt, pepper and a few grains cayenne. Garnish each with a slice of cucumber and the white of "hard boiled" eggs, cut in the shape of petals to represent field daisies.

### **COLD VEAL LOAF**

Have the bone of a knuckle of veal sawed in three pieces at the market. Wash, wipe, and put in kettle with two pounds of lean veal, one onion sliced, six slices carrot, one blade celery broken in pieces, one spray parsley and one-half teaspoon peppercorns; cover with boiling water and cook slowly until meat is tender. Drain; chop meat finely and season well with salt, pepper and a few grains cayenne. Reduce liquor to one cup, strain and reserve. Garnish the bottom of a granite, brick-shaped bread pan with the white of "hard boiled" egg cut to resemble three daisies; put a dot of the yolk in center of each and arrange sprays of parsley between each daisy. Put a layer of meat, then a layer of thinly sliced eggs sprinkled with parsley, finely chopped. Cover with remaining meat; pour over strained liquor, press and let stand until cold and jellied. Remove to serving platter, garnish with parsley and small round radishes cut to resemble tulips. Slice thinly and serve with[120]

## WHIPPED CREAM HORSERADISH SAUCE

4 tablespoons freshly grated horseradish.

Few drops onion juice.

Few grains cayenne.

1½ tablespoons vinegar.

1/4 cup heavy cream whipped.

1/4 teaspoon salt.

PROCESS: Mix the first five ingredients thoroughly, then fold in the whipped cream. Chill and serve.

### **CREAMED NEW POTATOES**

Cut two and one-half cups cold, boiled new potatoes in one-half inch cubes. Add one and one-half cups White Sauce. Season highly with salt and white pepper, and reheat in double boiler. Remove to hot serving dish and sprinkle with finely chopped parsley.

## **STEAMED SUMMER SQUASH**

Wash and cut in quarters. Cook in boiling salted water until tender. Drain through double cheese cloth. Pass through ricer or mash with potato masher, and season with butter, salt and a little black pepper. Reheat and serve.

#### LETTUCE, GARDEN CRESS AND ONION SALAD

Separate the crisp heart leaves of two heads of lettuce; arrange them on a shallow serving dish to represent a full-blown rose. Pick over, wash and dry a bunch of garden cress, chop finely and

sprinkle over lettuce leaves. Chop one small onion very fine and mix with French dressing. Pour over lettuce. Serve at once.

# **SLICED PEACHES**

Scald fine, ripe peaches; remove skins, cut in halves and remove stones. Slice lengthwise and arrange in serving dish in layers. Sprinkle each layer with sugar and lemon or orange juice. Chill and serve with cream and sugar.

[121]

The kitchen is a country in which there are always discoveries to be made.—La Reynière.

[122]

September First Sunday



CREAM OF PEA SOUP—CRISP SARATOGA WAFERS

BRAISED SHOULDER VEAL STUFFED—CREOLE SAUCE

POTATO BALLS SPINACH WITH CREAM

LETTUCE, RADISH AND ONION SALAD

APPLE PIE COTTAGE CHEESE

CAFÉ NOIR

## **CREAM OF PEA SOUP**

- 2 cups Marrowfat peas (or one can).
- 2 teaspoons sugar.
- 2 cups water.
- 1½ cups scalded milk.
- 1 slice onion.
- 1½ tablespoons butter.
- 2 tablespoons flour.

½ cup hot cream.
1 teaspoon salt.
½ teaspoon pepper.

PROCESS: Peas that are too hard to serve as a vegetable may be used for soup. Cover them with the cold water and cook until soft. Rub through sieve, reheat pulp and thicken with butter and flour cooked together. Scald milk with onion, remove onion, add milk slowly to pea mixture, stirring constantly. Add hot cream and seasoning. Serve with Crisp Saratoga Wafers.

## **BRAISED SHOULDER OF VEAL**

Have the bones removed from five pounds of the shoulder of veal (reserve bones). Stuff with bread stuffing, truss in shape and follow directions for Braised Beef (see <u>Page 139</u>). Add two sprays of thyme and marjoram. Serve with

### **CREOLE SAUCE**

4 tablespoons Cottolene. 4 tablespoons flour.

1/4 cup green pepper cut in shreds.

1 small clove garlic.

1 truffle cut in thin shreds.

1 can small button mushrooms.

1½ cups thick, well-seasoned tomato pulp.

11/4 cups Brown Stock.

Salt, pepper and cayenne.

[123]

PROCESS: Cook pepper, onion and butter together five minutes without browning; add flour and cook two minutes, stirring constantly. Add truffle, tomato pulp and gradually Brown Stock; continue stirring until ingredients are well blended. Heat mushrooms in their own liquor, drain, and add mushrooms to sauce. Stick a tooth-pick through the clove of garlic, drop it into sauce and let it simmer fifteen minutes. Remove garlic before serving.

#### **POTATO BALLS**

Add to five hot mashed potatoes, one-fourth teaspoon celery salt, one teaspoon finely chopped parsley or chives, salt, pepper and three tablespoons butter, and enough hot milk to make of the consistency to handle. Shape into smooth, round balls, roll in flour, egg and crumbs. Fry a golden brown in deep, hot Cottolene. Dispose around Veal.

## SPINACH WITH CREAM

Discard all wilted leaves, remove the roots and pick over and wash one-half peck of spinach in several waters, to rid it from all sand. If young and tender, put in a stew-pan and heat gradually; let boil twenty-five minutes, or until soft, in its own juices and the water that clung to the leaves. Old spinach should be cooked in boiling, salted water (it will require about two quarts of water to one peck spinach). Drain thoroughly, chop finely in a wooden bowl. Melt three tablespoons butter in an omelet pan; add spinach and cook four minutes, stirring constantly,

sprinkle with one and one-half tablespoons flour, continue stirring and pour on gradually three-fourths cup hot, thin cream; simmer five minutes.

### LETTUCE, RADISH AND ONION SALAD

Remove the leaves from the stalk, discarding all wilted and unsightly leaves. Wash and keep in cold water until crisp. Drain and dry on a crash towel or cheese cloth. Place between leaves thin slices of round, red radishes, sprinkle with finely sliced young green onions. Garnish with radishes cut to resemble tulips. Serve with French Dressing.[124]

## **APPLE PIE**

5 tart apples.

½ cup sugar.

½ teaspoon nutmeg.

<sup>1</sup>/<sub>8</sub> teaspoon salt.

1¼ tablespoons butter.

1 tablespoon lemon juice.

Grated rind ¼ lemon.

PROCESS: Line a pie pan with Plain Paste. Wipe, pare, core and cut apples in quarters, then in slices lengthwise. Pile them in lined pie pan, heaping them well in center, leaving a half-inch space around edge of pie. Mix sugar, nutmeg, salt, lemon juice, grated rind and turn over apples. Dot over with bits of butter; wet edges and cover with top crust; press and flute edges. Bake forty-five minutes in a moderate oven.

#### **PLAIN PASTE**

1½ cups flour.
½ teaspoon salt.
½ teaspoon baking powder.
¼ cup Cottolene.
Ice Water.

PROCESS: Mix and sift flour, salt and baking powder. Rub in Cottolene (reserving one and one-half tablespoons), with tips of fingers. Add just enough ice water to form a soft dough, mixing it in with a knife. Turn on a floured board and roll out in a thin sheet, spread lightly with remaining Cottolene. Roll like jelly roll and cut in two pieces, having one piece a trifle larger than the other. Chill. Then stand rolls on end, press down with the hand and roll in circular piece to fit pie pan. The larger piece is for the top crust. This recipe makes the exact quantity of pastry for one medium-sized pie with two crusts. If desired, omit baking powder.

#### **COTTAGE CHEESE**

Put two quarts thick sour milk in a milk pan, place it on the back of range where it will not boil or simmer; allow it to remain there until the curd has separated from the whey. Lay a double square of cheese cloth over a bowl, turn in the milk, lift the edges and corners of cloth, draw them together, tie with a piece of twine and hang it up to drain. When quite dry, turn into a bowl; season with salt and mix with a silver fork, add sweet cream until of the desired consistency. Serve very cold with hot gingerbread.

١	1	1	_	٦
1		•	٦	

September Second Sunday



SUMMER SAUSAGE WITH

RIPE OLIVES AND DILL PICKLES

ROAST FILLET BEEF—MUSHROOM SAUCE

PARSLEY POTATOES BROILED TOMATOES

BANANA FRITTERS

PEPPER AND ONION SALAD

MOCK MINCE PIE CHEESE

ICED TEA

BUTTERMILK

# SUMMER SAUSAGE (APPETIZER)

Cut summer sausage in very thin slices. Dispose them on a narrow platter overlapping one another. Garnish with sprays of peppergrass or parsley. Arrange thinly sliced dill pickles on either side of sausage, placing a ripe olive here and there; radishes cut to resemble roses may also be used. Serve as an appetizer.

## **ROAST FILLET OF BEEF**

Trim a small fillet of beef weighing about four pounds into shape. Lard the upper side and sprinkle with salt, pepper and dredge with flour. Sprinkle small cubes of fat salt pork thickly over the bottom of a dripping pan, set a wire trivet or rack on pork and lay meat on trivet. Place

in a very hot oven at first, to sear over surface. Baste every five minutes for the first fifteen minutes, then several times after during the cooking. If liked rare, it should cook thirty minutes; if medium, allow thirty-five to forty minutes. Serve with Brown Mushroom Sauce (see <u>Page 167</u>) using fat in dripping pan.

### **PARSLEY POTATOES**

Wash, pare and cut potatoes in one-half inch cubes; there should be three cups. Blanch by parboiling five minutes in boiling salted[126] water; drain. Melt one-third cup of butter in a frying-pan, add potatoes, and cook over a slow fire until potatoes are soft and delicately browned. Melt two tablespoons Cottolene in a sauce-pan, add a few drops onion juice, one and one-half tablespoons flour, one-half teaspoon salt, one-eighth teaspoon pepper; stir to a smooth paste and pour on slowly one cup hot milk, stirring constantly. Remove from range and add one egg yolk slightly beaten. Pour sauce over potatoes and sprinkle with finely chopped parsley.

## **BROILED TOMATOES**

Select four firm, smooth, ripe tomatoes. Wipe them and cut out the hard center around the stem ends; then cut them in halves crosswise. Rub the cut sides lightly with a clove of garlic and dip cut side in soft butter. Sprinkle with salt, pepper and buttered crumbs, pressing the crumbs into tomato with a broad knife. Arrange them in a well-greased wire broiler and broil with skin side down over glowing coals or under a gas flame until soft, using care that they do not scorch. Remove to hot serving platter, drop a bit of butter on each and serve immediately. Onion juice may be used in place of garlic.

#### **BANANA FRITTERS**

3 bananas.

1 cup bread flour.

2 teaspoons baking powder.

½ teaspoon salt.

1 tablespoon sugar.

½ cup cream or milk.

1 egg beaten very lightly.

½ tablespoon lemon juice.

½ tablespoon Sherry wine.

PROCESS: Sift dry ingredients together twice. To beaten egg add cream and combine mixtures. Force bananas through a sieve and mix pulp with lemon juice and sherry wine; add to batter, beat thoroughly, and drop by tablespoonfuls into deep, hot Cottolene. Drain, sprinkle with powdered sugar and serve with

## **ORANGE SAUCE**

Make, a syrup by boiling one cup sugar with one-fourth cup water and two shavings of orange rind, four minutes. Remove from range, lift out orange peel, add one-half tablespoon butter and one tablespoon each of orange and lemon juice and Sherry wine.[127]

#### PEPPER AND ONION SALAD

Plunge a bright-red bell pepper (Ruby King) into boiling water, remove immediately and rub off the outer "shiny" skin. Cover with ice water to chill and become crisp. Cut a slice from the stem end and remove the seeds and veins, then cut in rings as thin as possible. Cut one small Spanish onion in very thin slices, separate the rings and "crisp" in ice water. Drain and toss together both onion and pepper rings. Season with salt, pepper, and pour over two tablespoons oil and one tablespoon vinegar. Crush the pepper and onion into the dressing, then pile it in nests of crisp lettuce heart leaves.

## **MOCK MINCE PIE**

2 Uneeda biscuits, rolled fine.

1½ cups sugar.

1 cup molasses.

1/4 cup lemon juice.

2 tablespoons brandy.

1 cup raisins seeded and shredded.

½ cup butter.

2 eggs well beaten.

Cinnamon, Cloves, and Nutmeg.

PROCESS: Mix ingredients in the order given. Add spices to taste. Line a pie pan with Plain Paste, turn in mixture, wet edges and cover with top crust made of Rich Paste; press and flute edges. Bake thirty-five minutes in a moderate oven.

## **RICH PASTE**

1½ cups flour.

<sup>1</sup>/<sub>3</sub> cup Cottolene.

3/4 teaspoon salt.

½ teaspoon baking powder.

Ice water.

PROCESS: Mix salt with flour, cut in Cottolene (except one tablespoon) with a knife, moisten with cold water. Turn on a floured board, pat and roll out, spread with tablespoon of Cottolene and dredge lightly with flour, then roll sheet like a jelly roll; divide in two equal parts. Roll out a trifle larger than pie tin.

[128]		
September Third Sunday	 	 



## VEAL, SPANISH STYLE, (IN CASSEROLE)

#### STUFFED POTATOES—TURNIPS IN CREAM SAUCE

#### STEWED CORN AND TOMATOES

Dressed Endive

PEACH DUMPLINGS—SHERRY SAUCE

COFFEE

**CIDER** 

## **VEAL, SPANISH STYLE, (IN CASSEROLE)**

2 pounds veal, cut from leg.

<sup>1</sup>/<sub>3</sub> cup fat salt pork or bacon.

3/4 cup fine, soft bread crumbs.

1 teaspoon salt.

<sup>1</sup>/<sub>8</sub> teaspoon black pepper.

Few grains cayenne.

1 teaspoon chopped parsley.

2 cups cooked and strained tomato pulp.

½ green pepper finely chopped.

½ onion finely chopped.

1 egg slightly beaten.

Soda.

Worcestershire Sauce.

PROCESS: Remove all fat tissue and skin from veal; remove skin from pork. Pass both through meat grinder twice, add crumbs and seasonings, except tomato, onion and green pepper; mix thoroughly and bind together with egg. Shape in balls the size of a small egg. Roll in flour and sauté a rich brown in Cottolene made hot in an iron frying pan. Heat tomato pulp, add one-eighth teaspoon soda, one-half teaspoon salt and one-half tablespoon Worcestershire Sauce. Turn into a warm casserole, add chopped pepper and onion. Dispose balls over sauce, rinse frying pan with a little boiling water or Brown Stock and pour over balls. Cover and let simmer in a moderate oven two hours. Serve from casserole, or arrange on a hot platter and surround with a border of boiled rice sprinkled with finely chopped parsley; place a spray of parsley in each meat ball.[129]

## **STUFFED POTATOES**

Wash six medium-sized, smooth potatoes. Bake, and cut off a lengthwise slice from each; scoop out potato with a spoon using care that the shells are not broken. Pass through ricer, add two tablespoons butter, season with salt and pepper, one-half cup hot milk or cream. Add two egg yolks well beaten, then fold in the stiffly beaten whites. Refill shells with this mixture, using pastry bag and rose tube or pile it lightly with spoon (do not spread smoothly). Bake in a hot oven until potatoes are well puffed and browned.

## **TURNIPS IN CREAM SAUCE**

Wash, pare and cut purple-top turnips in one-fourth inch cubes. Cook in boiling salted water until tender (from forty minutes to one hour). Drain well and reheat in White Sauce using cream in place of milk in sauce. (For Cream Sauce see <u>Page 151</u>.)

## **STEWED CORN AND TOMATOES**

Cut the corn from six ears of tender, sweet, green corn; scrape the cobs with back of knife. Cook until tender in as little water as possible, then add an equal quantity of stewed tomatoes. Add one-third cup butter and one tablespoon sugar. Season with salt and pepper, heat to boiling point and turn into hot serving dish.

## **DRESSED ENDIVE**

Marinate the bleached leaves of crisp endive with French Dressing, adding one and one-half tablespoons finely chopped chives and one-half tablespoon Nasturtium seed cells finely chopped, to the dressing just before pouring over Endive.

## PEACH DUMPLINGS

2 cups flour.

4 teaspoons baking powder.

½ teaspoon salt.

1½ cups granulated sugar.

2 tablespoons Cottolene.

<sup>7</sup>/<sub>8</sub> cup cream.

Peaches.

2½ cups cold water.

PROCESS: Mix and sift flour, baking powder and salt; rub in Cottolene with tips of fingers, add cream gradually, cutting it in with[130] a knife. Turn on a floured board, knead slightly, pat and roll out to one-half inch thickness. Shape with a large biscuit cutter. Pare juicy, ripe peaches, cut in halves lengthwise, remove stones, cut in quarters and place three-quarters of a peach on each circle of dough, enclose them, pressing the edges together. Place in a buttered, granite dripping pan one and one-half inches apart, sift sugar around dumplings and pour cold water over sugar. Bake in a hot oven twenty minutes, basting three times. Serve with Hard or

#### **SHERRY SAUCE**

3 tablespoons butter.


½ cup sugar.

2 egg yolks well beaten.

3/4 cup cream.

3 tablespoons sherry wine. Few grains salt.  $^{1}/_{8}$  teaspoon nutmeg.

PROCESS: Cream butter, add sugar, egg yolks, salt and gradually the cream, stirring constantly. Cook over hot water until mixture coats the spoon; add sherry and beat again. Turn in a sauce boat and sprinkle with nutmeg.



[131]

September Fourth Sunday



TOMATO SOUP

FRIED CHICKEN—CREAM GRAVY

BAKED POTATOES

**CORN FRITTERS** 

CAULIFLOWER SALAD

PEACH CAKE WITH CREAM

Coffee

## **TOMATO SOUP**

(For recipe see <u>Page 40</u>.)

#### FRIED CHICKEN

Dress, clean and disjoint two chickens. Rub chicken over with a half lemon cut in half lengthwise, sprinkle with salt, pepper and dredge with flour. Sauté in hot Cottolene until richly browned, turning often. Reduce heat, cover and let cook slowly until tender. It may be necessary to add a little moisture (about ¼ cup of hot stock or water). Remove to serving platter and surround with Corn Fritters. Pass Cream Gravy.

#### **CREAM GRAVY**

½ cup butter.

1 slice onion.

½ cup flour.

11/2 cups well-seasoned chicken stock.

½ cup hot cream.

½ teaspoon salt.

<sup>1</sup>/<sub>8</sub> teaspoon pepper.

PROCESS: Cook butter in a sauce-pan with onion until onion is delicately browned. Remove onion, add flour mixed with seasonings; stir to a smooth paste and brown lightly. Add hot stock gradually, stirring constantly. Add hot cream and beat until smooth and glossy. The color of this sauce is that of Café au Lait.[132]

## **CORN FRITTERS**

2 cups grated corn.

½ cup milk.

 $1^{1}/_{3}$  cup flour.

2 teaspoons sugar.

<sup>1</sup>/<sub>3</sub> cup melted butter.

1 teaspoon salt.

 $^{1}/_{8}$  teaspoon pepper.

3 eggs well beaten.

PROCESS: Mix corn, milk, flour, sugar and salt, add eggs. Drop by tablespoonfuls on a hot well-greased griddle and cook as griddle cakes until browned on one side; then turn and brown the other side.

#### **CAULIFLOWER SALAD**

Marinate a prepared cauliflower (see recipe on <u>Page 95</u>) with French Dressing, to which add one tablespoon finely chopped chives. Dispose in a nest of peppergrass, water cress, endive or lettuce heart leaves. Sprinkle with grated Edam cheese.

## PEACH CAKE WITH SWEETENED CREAM

2 cups flour.
4 teaspoons baking powder.
½ teaspoon salt.
3 tablespoons Cottolene.
¾ cup rich milk.
5 peaches.
Sultana raisins.
Mace and sugar.

PROCESS: Mix and sift the first three ingredients. Rub in Cottolene with tips of fingers, add milk, mixing it in with a knife. This dough must be soft enough to spread in a shallow, well-buttered pan to the depth of one inch. (Add more milk if necessary.) Pare ripe, juicy peaches; cut in halves lengthwise, remove stones and press halves into dough (cut side up) in parallel rows, leaving a little space between rows. Brush peaches over with melted butter, sprinkle with raisins, granulated sugar and lightly with mace. Serve hot with Hard Sauce, or with cream sweetened and flavored with nutmeg.

[133]

Oh! You who have been a-fishing will endorse me when I say,
That it always is the biggest fish you catch that gets away.
—Eugene Field.

[134]

October First Sunday



SHRIMP COCKTAILS

POTATO SOUP—CROUTONS

BOILED COD—EGG SAUCE

BOILED POTATOES—SCALLOPED TOMATOES

PICKLED BEETS

STEAMED PEACH PUDDING—VANILLA SAUCE

AFTER-DINNER COFFEE

## **SHRIMP COCKTAILS**

Allow one-fourth cup shrimps broken in pieces for each Cocktail. Season with two tablespoons each tomato catsup, Sherry wine, one tablespoon lemon juice, a few drops Tobasco Sauce, one-fourth teaspoon finely chopped chives and salt to taste. Serve thoroughly chilled in Cocktail glasses.

## **POTATO SOUP**

4 cups potatoes.

1 large purple-top turnip.

3 cups boiling water.

3½ cups scalded milk.

1 onion sliced.

½ cup butter.

<sup>1</sup>/<sub>3</sub> cup flour.

2 teaspoons salt.

<sup>1</sup>/<sub>8</sub> teaspoon pepper.

½ cup hot cream.

Parsley.

PROCESS: Wash, pare and cut potatoes in one-fourth inch slices. Wash, pare and cut turnip the same. Cover with boiling water and cook ten minutes; drain, add onion and three cups boiling water. Cook until vegetables are tender; drain and reserve water. Rub vegetables through strainer, add water, add milk. Reheat and bind with butter and flour cooked together. Add hot cream and seasonings. Turn into hot tureen and sprinkle with finely chopped parsley.[135]

## **BOILED FRESH COD**

Wash and wipe a four-pound cut of fresh cod. Tie it loosely in a piece of cheese cloth just large enough to cover fish. Place on a trivet in a kettle, cover with boiling water, and add three slices onion, three slices carrot, one spray parsley, a bit of bay leaf, three cloves, a tablespoon salt and one-half cup vinegar. Bring quickly to the boiling point, then reduce heat and simmer gently from twenty to thirty minutes. Hard boiling breaks up the flakes of fish and toughens the fibre. Drain from liquor, place fish on serving platter, remove the skin and pour a few spoonfuls of Egg Sauce over the fish and the remainder around it. Sprinkle finely chopped parsley over all, and garnish with hard-cooked eggs cut to resemble pond lilies.

#### **EGG SAUCE**

4 tablespoons butter.

3 tablespoons flour.

1 cup boiling water.

½ cup hot cream.

½ teaspoon salt.

<sup>1</sup>/<sub>8</sub> teaspoon pepper.

4 hard-cooked eggs. Parsley finely chopped.

PROCESS: Melt one-half the butter in a sauce-pan, add flour mixed with seasonings, pour on slowly hot water, stirring constantly. Boil five minutes, then add remaining butter in small bits. Continue stirring. Add hot cream and two eggs chopped moderately. Garnish with remaining eggs. Pour sauce around fish and sprinkle with parsley.

## **BOILED POTATOES**

Wash, scrub and pare one dozen medium-sized potatoes. If old, let them stand in cold water for several hours before paring, to freshen them. Cover with cold water, heat to boiling point, cover and boil fifteen minutes, then add salt, replace cover and cook until potatoes are soft (about fifteen minutes longer). Drain perfectly dry and shake the potatoes in a current of cold air. Place sauce-pan in a warm place, cover with a crash towel until ready to serve. Serve as soon as possible, if you would have a mealy potato.

## **SCALLOPED TOMATOES**

Season one quart of canned tomatoes with one and a fourth teaspoons salt, one-eighth teaspoon pepper, two tablespoons sugar,[136] one-half tablespoon grated onion and a few grains cayenne. Moisten one and one-half cups of soft bread crumbs with one-half cup melted butter. Butter a deep baking dish, sprinkle with a thick layer of crumbs. Pour in tomato mixture and cover with remaining crumbs. Bake in the oven until cooked throughout and crumbs are browned.

#### PICKLED BEETS

Prepare beets as for Buttered Beets (see <u>Page 143</u>). Cut them in slices and lay them in a stone or glass jar. Allow one slice of onion for each beet, one tablespoon grated horseradish, eight cloves and vinegar enough to cover. Let stand twenty-four hours and they will be ready for use. Beets thus prepared will not keep longer than a week. If vinegar is too strong, dilute with one-fourth part cold water.

#### STEAMED PEACH PUDDING

Fill a two-quart mold two-thirds full of pared, stoned and sliced peaches. Butter the inside edge of mold, also the inside of cover. Cover with a soft dough made by mixing and sifting two cups flour, one-half teaspoon salt and four teaspoons baking powder. Rub one tablespoon Cottolene into flour mixture with tips of fingers, add sufficient rich milk to make a soft dough. Sprinkle peaches with one-half cup sugar, one-fourth teaspoon salt and dot over with one tablespoon butter cut in small bits. Spread soft dough over all, cover closely and steam one hour. Serve at once with

#### **VANILLA SAUCE**

1 tablespoon corn-starch.

1 cup sugar.

 $\frac{1}{8}$  teaspoon salt.

2 cups boiling water.

1½ teaspoons vanilla.2 tablespoons butter.

PROCESS: Mix corn-starch, sugar and salt, add water slowly, stirring constantly. Boil gently eight minutes, remove from range, add vanilla, and butter in small bits; stir until well blended.

[137]

October Second Sunday



VEGETABLE SOUP

FRIED CHICKEN—BÉCHAMEL SAUCE

BROWNED SWEET POTATOES

STUFFED TOMATOES

KOLE SLAW

BAKED APPLES STUFFED WITH FIGS

Coffee

## **VEGETABLE SOUP**

½ cup carrot.

½ cup turnip.

½ cup celery.

2 cups potato.

 $^{1}/_{3}$  cup onion.

1½ quarts beef broth.

 $\frac{1}{3}$  cup butter.

½ tablespoon finely chopped parsley.

1½ teaspoons salt.

<sup>1</sup>/<sub>8</sub> teaspoon pepper.

PROCESS: Wash and scrape carrot, cut in tiny cubes; wash and pare turnip, cut same as carrot; wash, scrape and cut celery in thin slices; wash, pare and cut potatoes in one-fourth inch cubes; peel and cut onion in thin slices, mix vegetables, except potatoes, and cook ten minutes in butter, stirring constantly. Add potatoes, cover and cook three or four minutes, add beef broth which was previously strained and all fat removed. Cover and simmer one hour. Put parsley, salt and pepper in bottom of soup tureen and turn in hot soup.

### **FRIED CHICKEN**

Separate two young chickens in pieces for serving; dip in milk, sprinkle with salt, pepper and dredge with flour, or dip in crumbs, egg and crumbs and fry in deep hot Cottolene. Cottolene should not be too hot the latter half of cooking chicken. Drain on brown paper; serve on hot buttered toast with Béchamel Sauce. Double the recipe for Béchamel Sauce (see Page 85.)[138]

## **BROWNED SWEET POTATOES**

Boil sweet potatoes, remove skins and cut lengthwise in one-half inch slices. Cool. Dip each slice in melted butter, sprinkle with salt, pepper and thickly with brown sugar. Lay in a well-greased dripping pan and brown in a hot oven. Dispose around rim of platter containing Fried Chicken.

#### **STUFFED TOMATOES**

Select six firm, smooth tomatoes. Cut a thin slice from the blossom end. Carefully scoop out the pulp and mix it with an equal quantity of cooked corn, rice or bread crumbs. Season with salt, pepper, a few grains cayenne, three tablespoons melted butter and a few drops of onion juice. Refill tomato cups, replace the tops, place them in a buttered baking dish and bake thirty minutes.

#### **KOLE SLAW**

Shred half a head of cabbage very fine. Soak in cold, acidulated water to cover (add one tablespoon vinegar to one quart water). Drain and mix thoroughly with Cream Dressing. (See Page 50.) Chill and serve in lemon cups arranged in nests of cress or parsley.

## **BAKED APPLES STUFFED WITH FIGS**

Select fine-flavored, tart apples, wipe, core and pare. Fill cavities with washed figs cut in pieces. Bake until tender in a hot oven, basting with hot sugar syrup. Serve cold with thick cream sweetened, and flavored with nutmeg.

#### **SUGAR SYRUP**

Cook one cup sugar and one and one-half cups water ten minutes. Add two thin shavings of orange rind to syrup while cooking.

October Third Sunday



TOMATO SOUP—TOASTED WAFERS

PICKLES CELERY

BRAISED BEEF—BROWN GRAVY

BAKED POTATOES—FRIED EGG PLANT

SCALLOPED CABBAGE

ROMAINE—FRENCH DRESSING

**CHEESE FINGERS** 

PEACH DUFF—FOAMY SAUCE

CAFÉ NOIR

#### TOMATO SOUP

(For recipe see Page 40).

# **BRAISED BEEF**

Select five pounds of beef from the round or rump. Sprinkle with salt, pepper and dredge with flour. Brown richly in a hot frying-pan in some of its own fat; or with fat salt pork tried out, turning often. Place meat in a Dutch oven or an earthen casserole on three thin slices of salt pork, surround with two-thirds cup each of fat salt pork cut in small cubes, carrot, onion and celery, a spray each of parsley, thyme and marjoram. Add two cups Brown Stock or water, the half of a small bay leaf, two small red pepper-pods, or one-half teaspoon pepper-corns, four cloves. Sprinkle all with salt and strew top of meat with cubes of salt pork. Cover closely and cook in a slow oven from four to five hours, basting occasionally. Remove meat and strain the liquor.

Rinse the vessel in which meat was browned with stock or water, reserve the liquor. Prepare a Brown Sauce with this liquor following recipe for Plain Brown Sauce (see <u>Page 82</u>).

Serve in a sauce-boat, or turn around meat after placing on hot serving platter. A cup of hot, stewed and strained tomatoes may be[140] added to the sauce, also one and one-half tablespoons of freshly grated horseradish root and one tablespoon of Worcestershire Sauce; all of which improves the flavor.

## **BAKED POTATOES**

Wash and scrub with a vegetable brush eight uniform-sized potatoes. Place in dripping pan, and bake in hot oven forty-five minutes, turning when half done. Take up each potato with a towel and press gently to crack the skins. Put a half teaspoon butter in each potato and serve at once.

### FRIED EGG PLANT

Pare a medium-sized egg plant, cut in one-fourth inch slices and soak in cold salt water over night. Drain and cover with cold water one hour, drain again and dry between towels. Sprinkle with salt and pepper, dip in batter and fry in deep, hot Cottolene.

## FRITTER BATTER

1 cup bread flour.

½ teaspoon salt.

Few grains white pepper.

<sup>2</sup>/<sub>3</sub> cup milk.

2 eggs well beaten.

2 teaspoons olive oil.

PROCESS: Mix and sift flour, salt and pepper; add milk slowly, stirring until batter is smooth; add olive oil and well beaten eggs.

## **SCALLOPED CABBAGE**

Cut one-half large head or one small head boiled cabbage, in pieces. Cover with one cup White Sauce, sprinkle with one-third cup grated cheese, two tablespoons finely chopped pimentos; season with salt, pepper, mix well. Turn into a well-greased baking dish and cover with buttered crumbs; place on grate in oven and bake until heated throughout and crumbs are browned.

#### ROMAINE WITH FRENCH DRESSING

Remove the wilted leaves from two heads of romaine, trim off the stalk and cut the heads in halves lengthwise (if heads are large,[141] they may be cut in quarters); lay in cold water, cut side down, until crisp. Drain well, dispose on salad plates and pour over French Dressing. Serve two Cheese Fingers with each portion of Salad.

#### **CHEESE FINGERS**

Mix one Cream Cheese with an equal quantity of finely chopped English walnut meats; season with salt, black pepper and a few grains cayenne. Moisten with Cream Salad Dressing. Spread between thin slices of white bread and cut in strips the width of fingers.

## **PEACH DUFF**

1 quart thinly sliced peaches.

2 cups sugar.

1 tablespoon Cottolene.

3/4 cup milk.

2 cups flour.

4 teaspoons baking powder.

1 teaspoon salt.

PROCESS: Mix and sift flour, baking powder and salt; rub in Cottolene with tips of fingers, add milk gradually, mixing ingredients with a knife. Turn on a slightly floured board, knead slightly, pat and roll to fit top of pudding dish. Butter bottom and sides of dish, put in peaches and sugar in layers. Cover with dough; press edges over edge of dish and steam one hour. Serve in dish in which it was steamed. Serve with

### **FOAMY SAUCE**

½ cup butter. 1 cup powdered sugar. Yolk 1 egg. 2 tablespoons sherry wine. Whites 2 eggs. Nutmeg.

PROCESS: Cream butter; add sugar gradually, stirring constantly, yolk of egg and sherry; continue stirring. Cook over hot water until mixture thinly coats wooden spoon. Remove from range and pour over stiffly beaten whites of eggs. Turn in serving pitcher and sprinkle with nutmeg.

I	142	1

October Fourth Sunday



WALNUT AND OLIVE CANAPÉ

CLAM AND TOMATO CONSOMMÉ

#### **BROWNED CRACKERS**

SWEET GHERKINS

**PICCALILLI** 

VEAL POT PIE WITH BAKED DUMPLINGS

BUTTERED BEETS BAKED SQUASH

STUFFED TOMATO SALAD

MOCK CHERRY PIE CHEESE

COFFEE CIDER

**NUT AND OLIVE CANAPÉ** 

Cut stale white bread in crescents. Fry a delicate brown in deep hot Cottolene. Drain on brown paper. Mix equal parts of finely chopped olives and English walnuts, season with a few grains cayenne and moisten with Mayonnaise or Boiled Salad Dressing to the consistency to spread. Spread fried bread with mixture and garnish with very thin strips of pimentos; set pimolas in center of each canapé.

# CLAM AND TOMATO CONSOMMÉ

To four cups of Consommé add two cups each clam water and tomato pulp. Clear, and add soft part of clams. Heat to boiling point and serve in Bouillon cups.

## TO PREPARE CLAMS

Wash and scrub (in several waters) with a stiff vegetable brush two quarts of clams. Place in an agate stew pan, add one-half cup cold water, cover and let simmer until shells open. Remove clams from shells and strain liquor through a napkin. Use only the soft parts of clams.[143]

## **BROWNED CRACKERS**

Spread one dozen Saltines with butter; sprinkle with a few grains cayenne. Brown delicately in a hot oven; serve at once.

## **PICCALILLI**

- 3 quarts green tomatoes.
- 2 heads celery.
- 4 mild red peppers.
- 2 mild green peppers.

2 large white onions.

2 large ripe cucumbers.

1 cup salt.

1½ quarts cider vinegar.

2 pounds brown sugar.

1/4 cup white mustard seed.

1 teaspoon mustard.

1½ teaspoons black pepper.

PROCESS: Chop the vegetables, sprinkle with salt and let stand over night. In the morning drain and press in a coarse crash towel to remove all the acrid juice possible. Add vinegar, sugar and spices and simmer until vegetables are tender and clear. Sterilize fruit jars and fill to overflowing. Seal and store.

## **VEAL POT PIE WITH BAKED DUMPLINGS**

Cut two pounds of veal from the leg in one-inch cubes. Add a fourth-inch thick slice of salt pork, cut in very small cubes. Cover with boiling water. Add one small carrot sliced, one stalk celery broken in pieces, and two slices onion. When half done add one-half tablespoon salt. Cook until meat is tender. Remove the meat and strain the broth; thicken broth with flour diluted with cold water. Put meat into a baking dish and pour over enough of the thickened broth to barely cover the meat. Sprinkle with salt and pepper. Make a soft dough by mixing and sifting one and one-half cups pastry flour, one-half teaspoon salt, two and one-half teaspoons baking powder; rub in three tablespoons Cottolene with tips of fingers, then add milk enough to make a soft dough and drop by tablespoonfuls upon meat—(dumplings should set upon the meat and not sink into gravy) close together to cover the surface. Bake thirty minutes in a hot oven. Serve remaining gravy in a sauce-boat.

#### **BUTTERED BEETS**

Wash and scrub beets with a vegetable brush, being careful not to break the skin. Cook in boiling water to cover (about an hour[144] for small young beets, and old beets until tender). Drain and rub off the skins at once; slice, sprinkle with salt and pepper and dot over with bits of butter. Serve hot.

#### **BAKED SQUASH**

Cut Hubbard squash in pieces for serving. Remove seeds and stringy portion. Put one-half teaspoon molasses in each portion and sprinkle with salt and pepper. Bake in a hot oven until tender. Put a piece of butter on each portion and serve in the shell.

## **STUFFED TOMATO SALAD**

Select six smooth, ripe tomatoes. Scald quickly and remove skins. Cut a slice from stem ends, scoop out pulp and chill tomato cups. Drain the pulp and add an equal quantity of crisp celery cut in small pieces, cucumber cut in small dice, and shrimp broken in four pieces. Moisten with Mayonnaise Dressing. Refill tomato cups, put a rose of Mayonnaise on top of each, using pastry bag and rose tube. Serve in lettuce heart leaves.

## **MOCK CHERRY PIE**

Mix one and one-half cups cranberries chopped moderately, three-fourths cup seeded and shredded raisins, one cup sugar, one tablespoon flour and a sprinkle of salt. Pile this mixture in a pie pan lined with Plain Paste. Dot over with one tablespoon butter. Add two tablespoons orange juice. Cover with Rich Paste and bake as other pies.

[145]

An odor rich comes stealing, From out the oven bright, That sets my pulse a-reeling, And gives my heart delight. —R. R. [146]

November First Sunday



OYSTERS ON THE HALF SHELL

CONSOMMÉ DUCHESS—IMPERIAL STICKS

CUCUMBER PICKLES CELERY

ROLLED RIB ROAST OF BEEF—BROWN GRAVY

Franconia Potatoes Baked Tomatoes

SPICED CRAB APPLES

ESCAROLLE SALAD

GRAHAM PLUM PUDDING WITH BROWN SUGAR SAUCE

**CHEESE** 

Coffee

CONSOMMÉ DUCHESS

## **ROLLED RIB ROAST OF BEEF**

Have the ribs removed, meat rolled and skewered in shape, from a five-pound rib roast of beef, at the market, (have ribs and trimmings sent with roast). Wipe meat, sprinkle with salt, pepper, dredge with flour and arrange on rack in dripping pan. Place in a hot oven and, when slightly brown, reduce heat and baste every ten minutes for the first half hour with fat in pan, afterwards every fifteen minutes during cooking. (If cooked rare it will require one hour and fifteen minutes.)

## **BROWN GRAVY**

Drain and strain fat in the pan—return three tablespoons to dripping pan, add four and one-half tablespoons flour and brown richly (do not burn flour), add slowly one and one-half cups of Brown Stock or boiling water, stirring constantly. Season with salt, pepper, and one-half teaspoon Kitchen Bouquet.[147]

## **FRANCONIA POTATOES**

Wash and pare six medium-sized potatoes; parboil five minutes. Drain dry. Place on grate around roast beef. Baste with fat in pan when basting roast. Bake from thirty to thirty-five minutes, turning often or when basting roast. Sprinkle with salt and serve surrounding rolled roast, alternating with Stuffed Tomatoes.

# **BAKED TOMATOES**

Select six smooth, firm, ripe tomatoes. Wash, wipe and cut a slice from the stem end; scoop out the seeds and soft pulp. Mix with the pulp an equal amount of corn cut from the cob, one tablespoon finely chopped green pepper, half tablespoon finely chopped onion. Season with salt and pepper, add one and one-half tablespoons melted butter and a teaspoon salt. Mix well and refill tomato cups; sprinkle tops with buttered crumbs. Place tomatoes in a granite dripping pan and bake until tomatoes are soft and crumbs are brown. Remove to serving dish with a broad knife and serve.

## **SPICED CRAB APPLES**

Pick over, wash and drain firm crab apples, do not remove the stems. (Apples must not be too ripe). For eight pounds of fruit allow four pounds of sugar, one quart vinegar, one-fourth cup whole cloves, one-fourth cup stick cinnamon broken in pieces. Boil sugar, vinegar and spices ten minutes. Strain and tie spices loosely in a piece of cheese cloth. Put fruit in strained liquor, also bag of spices, and cook slowly until fruit can be easily pierced with a small wooden skewer (tooth-pick). Remove fruit and fill a sterilized stone jar. Simmer liquor slowly until reduced to half the original quantity; pour over fruit. Lay bag of spices on top; seal and store.

## **ESCAROLLE SALAD**

Marinate the bleached leaves of two heads of escarolle with French Dressing. Chill one hour before serving that it may be crisp. Sprinkle thickly with finely chopped chives and a sweet, red, bell pepper chopped very fine or cut in fine thread-like rings.[148]

## **GRAHAM PLUM PUDDING**

1½ cups Graham flour.

1 cup N. O. molasses.

½ cup milk.

1 cup seeded raisins.

1 teaspoon cinnamon.

½ teaspoon cloves.

2 eggs well beaten.

½ teaspoon soda.

½ teaspoon salt.

2 tablespoons Cottolene.

PROCESS: Sift flour, spices, salt and soda; add raisins, molasses, milk and eggs, beat thoroughly, then add melted Cottolene. Turn into well-greased brown bread molds and steam four hours. Serve with

## **BROWN SUGAR SAUCE**


5 tablespoons butter.

1 cup soft brown sugar.

½ tablespoon vanilla.

<sup>1</sup>/<sub>3</sub> cup thick cream.

PROCESS: Roll sugar, sift and add gradually to cream, stirring constantly. Cream butter and add first mixture slowly, continue stirring. Add vanilla and beat thoroughly with a whip.



[149]

November Second Sunday



## CONSOMMÉ—BREAD STICKS

CELERY HEARTS MUSTARD PICKLES

ROAST VENISON WINE SAUCE

MASHED SWEET POTATOES CREAMED CELERY

SPICED PEACHES

PEPPER AND GRAPE FRUIT SALAD

MAYONNAISE DRESSING

**NUT BREAD SANDWICHES** 

FROZEN RICE PUDDING

COMPOTE PINEAPPLE

STUFFED DATES SALTED NUTS

CAFÉ NOIR

# **CONSOMMÉ**

4 lbs. thickest part of hind beef shin.

1 lb. marrow-bone.

3 lbs. knuckle of veal.

4 cups chicken stock.

Carrot }

Celery } ½ cup each, cut in cubes.

Turnip }

1 medium-sized onion sliced.

3 tablespoons butter.

1 tablespoon salt.

1 teaspoon peppercorns.

½ dozen cloves.

1 small bay leaf.

2 sprays parsley.

3 sprays thyme.

- 2 sprays marjoram.
- 4 quarts cold water.

PROCESS: Wipe the meat and bone with a piece of cheese-cloth wrung from cold water. Remove the meat from beef shin and cut it in one-inch cubes. Remove the marrow from bone and brown one-half the meat in the marrow, stirring constantly. Put remaining half in stock pot with cold water, add veal cut in small cubes, browned beef and bones. Let stand thirty-five minutes. Bring slowly to boiling point, skim and let simmer—closely covered—for[150] three hours. Add chicken stock and continue simmering for two hours. Melt butter in frying pan, add the vegetables and cook five minutes, stirring constantly; then add to soup with remaining ingredients. Cook one and one-half hours. Strain, cool, remove fat and clear.

## **BREAD STICKS**

1 cup scalded milk or water.

1/4 cup Cottolene.

1 teaspoon salt.

1 tablespoon sugar.

1 yeast cake dissolved in

1/4 cup lukewarm water.

White 1 egg well beaten.

3-3/4 to 4 cups of flour.

PROCESS: Put butter, salt and sugar in mixing bowl. Add milk. When lukewarm add dissolved yeast cake, white of egg, and flour, reserving one-half cup. Knead until smooth and elastic; cover and set to rise until light, then shape first in small balls, then roll on the board (without flour) with the hands until about seven inches in length, using care that they are of a uniform size, rounding the ends. They should be about the size of a lead pencil. Cover and let rise. Just before putting them in the oven, brush them over lightly with melted butter and sprinkle them with salt. Bake in a slow oven, browning them delicately.

## **ROAST VENISON**

Wipe meat with a piece of cheese-cloth wrung from cold water, spread meat generously with soft Cottolene and sprinkle with salt and pepper. Place on rack in dripping pan, and dredge meat and bottom of pan with flour. Add three slices of onion, six slices of carrot, three stalks of celery cut in inch pieces. Bake one hour in a hot oven, basting every ten minutes for the first half-hour, afterwards occasionally. Serve with the following Wine Sauce. (Mutton may be prepared in same manner).

#### WINE SAUCE

Put four tablespoons butter in a sauce-pan, brown richly; add five tablespoons flour and continue browning, stirring constantly. Pour on slowly one and one-half cups Brown Stock. Heat to boiling point and add one-third cup Madeira Wine and one-third cup currant[151] jelly previously whipped. When jelly is well blended with sauce, strain and serve piping hot.

#### MASHED SWEET POTATOES

Wash, pare thinly sweet potatoes, cover with boiling salted water and cook until soft. Press them through potato ricer. There should be two cups. Add four tablespoons butter, salt if necessary, and two tablespoons hot cream or milk. Beat with a slotted spoon until very light. Press again through potato ricer into hot dish.

### **CREAMED CELERY**

Wash, scrape and cut celery in one-half inch pieces; there should be two cups. Cover with boiling salted water and cook until tender. Drain and reheat in one and one-fourth cups of

## **CREAM SAUCE**

2 tablespoons Cottolene. 2½ tablespoons flour. ½ teaspoon salt. ½ teaspoon pepper. 1¼ cups hot milk or thin cream.

PROCESS: Melt Cottolene in a sauce pan, add flour, salt and pepper, stir to a smooth paste and pour on slowly hot milk or cream, stirring constantly. Beat with a wire whip until smooth and glossy.

## PEPPER AND FRUIT SALAD

Select the desired number of uniform-sized peppers, having half red and half green. Cut a slice from the stem ends, remove the seeds and veins; arrange them on beds of water cress, pepper grass, chicory or lettuce. Fill peppers with the pulp of grapefruit cut in large cubes, Malaga grapes skinned, seeded and cut in halves lengthwise, and butter nut meats broken in pieces, allowing twice the quantity of grapefruit as grapes and one cup of nut meats. Moisten with Mayonnaise Dressing. Fill peppers. Place a rosette of Mayonnaise on top of each pepper, using pastry bag and rose tube. Sprinkle the green peppers with finely chopped green peppers, and the red peppers with chopped red peppers. Garnish top of each with the half of a butternut meat.[152]

# **NUT BREAD SANDWICHES**

1 cup scalded milk.
1 tablespoon Cottolene.
1½ teaspoons salt.
2 tablespoons sugar or molasses.
1 yeast cake dissolved in
¼ cup lukewarm water.
1 cup white flour.
Entire wheat flour.
1 cup pecan meats broken in pieces.

PROCESS: Put Cottolene, salt and sugar (or molasses) in a large mixing bowl and pour on scalded milk; when lukewarm add dissolved yeast cake, white flour, two cups entire wheat flour and nut meats. Mix well and turn on a well-floured board. Add more flour and knead until dough is smooth and elastic. Return to bowl, cover with a cloth; set to rise in a warm place. When more than double its bulk, turn on slightly floured board, knead and shape in a loaf. Place in a well-

greased, brick-shaped pan (pan should be half full). Cover, let rise again to top of pan and bake in a moderate oven fifty minutes to one hour. When twenty-four hours old, cut in thin slices, remove crusts, spread one-half the slices generously with cream cheese, cover with remaining slices and cut in triangles.

# FROZEN RICE PUDDING WITH COMPOTE OF PINEAPPLE

<sup>1</sup>/<sub>3</sub> cup rice well washed.

1 cup cold water.

1½ cups milk.

Yolks 3 eggs.

<sup>3</sup>/<sub>4</sub> cup sugar.

2 cups whipping cream.

¼ teaspoon salt.

PROCESS: Add cold water to rice and cook in double boiler thirty minutes. Drain, return to double boiler, add milk and cook until rice is tender, then rub through purée strainer. Beat egg yolks very light, add sugar and salt, then pour slowly on hot rice. Cook until mixture thickens, cool and half freeze. Then fold in the cream, whipped until stiff. Fill a round mould, pack in salt and ice, let stand two or three hours. Drain slices of canned pineapple; add one-half cup sugar to liquor and two shavings orange peel. Place on range and reduce slowly to a thick syrup. Cut slices of pineapples in half crosswise, lay them in syrup for two hours. Unmould pudding and garnish with the pineapple, placing cut side down.

[153]

#### **EDITOR'S NOTE:**

This menu would also prove very acceptable for a Thanksgiving Day Dinner.

November Third Sunday



\_\_\_\_\_\_

OYSTER SOUP

CRISP OYSTER CRACKERS

CELERY PEPPER MANGOES

**ROAST TURKEY** 

Bread Stuffing Giblet Sauce

#### CRANBERRY JELLY

#### MASHED POTATOES—BAKED HUBBARD SQUASH

SWEET CORN, NEW ENGLAND STYLE CREAMED ONIONS

SPICED PEARS HOT SLAW

THANKSGIVING PUDDING DRAWN BUTTER SAUCE

PUMPKIN PIE APPLE PIE

FRUITS—NUTS—RAISINS—STUFFED DATES

WATER BISCUIT—CHEESE

CAFÉ NOIR

OYSTER SOUP

(For recipe see <u>Page 162</u>.)

## **ROAST TURKEY**

Select a plump, ten-pound young turkey; dress, clean, stuff and truss in shape; place it on thin slices of fat pork laid in the bottom of dripping pan; rub the entire surface with salt, sprinkle with pepper and dredge with flour. Place in a hot oven and brown delicately. Turn and brown back of turkey; then turn breast side up; continue browning and basting every ten minutes until bird is evenly and richly browned. Add two cups water to fat in pan; continue basting every fifteen minutes until bird is tender, which may be determined by piercing leg with small wooden skewer. It will require from three to three and one-half hours, depending upon the age of the bird. If the turkey is browning too rapidly, cover with a piece of heavy paper[154] well-buttered, placed over turkey buttered side down. Remove the skewer and strings before placing it on serving platter.

#### **GIBLET SAUCE**

Drain the liquid from the pan in which the turkey was roasted. Take six tablespoons of the fat, strain the latter through a fine sieve. Return the strained fat to the dripping pan and place on the range. Add seven tablespoons of flour, stir to a smooth paste and brown richly, being careful not to burn the mixture. Then pour on slowly while stirring constantly, three cups of stock (in which

the neck, pinions and giblets were cooked). Bring it to the boiling point, and season to taste. Chop the giblets very fine, first removing the tough parts of the gizzard; then reheat them in sauce, and serve.

#### **GRANDMA'S BREAD STUFFING**

Remove the crust from two small baker's loaves; slice and pick in small bits; season with one-half teaspoon pepper, two and one-half teaspoons salt, one-half teaspoon powdered sage, and one medium-sized onion finely chopped; mix well, using two forks; melt two-thirds cup of butter in three-fourths cup boiling water; add to first mixture; toss lightly with forks; add two eggs slightly beaten, mix well, and fill well the body and breast of turkey. If bread is very stale, more moisture may be added. If a crumbly stuffing is desired, omit eggs.

# **CRANBERRY JELLY**

Pick over and wash one quart cranberries. Seed two-thirds cup raisins; add to cranberries; add one cup boiling water and boil twenty minutes. Rub through a sieve, and add to pulp two cups sugar and two-thirds cups scalded seeded raisins; cook five minutes, stirring constantly. Turn into a mold previously wet with cold water. Chill and serve.

## **SWEET CORN NEW ENGLAND STYLE**

Chop one can of corn or two cups of green corn fine. Add three eggs slightly beaten, one-half tablespoon sugar, one teaspoon salt, one-eighth teaspoon pepper, one tablespoon melted butter and two cups scalded milk. Turn into a buttered baking dish or into individual[155] ramekins, and bake in a slow oven until solid or custard-like. Serve in baking dish.

#### **CREAMED ONIONS**

Remove the skins from one dozen medium-sized onions, under water—to prevent the odor from penetrating the fingers—or grease the fingers before beginning to peel them. Drain, place them in a sauce-pan, and cover with cold water; bring quickly to the boiling-point and boil five minutes. Drain and cover with boiling salted water; let cook uncovered until tender (about one hour), but not broken. Prepare a thin cream sauce made as follows:

### **CREAM SAUCE**

Melt three tablespoons butter in a sauce-pan; add three tablespoons flour; stir to a smooth paste. Add one and one-half cups hot thin cream or milk; season with salt and pepper. Reheat onions in sauce; turn in hot serving-dish, and sprinkle with one-half teaspoon finely chopped parsley.

## **HOT SLAW**

Shave one-half head white cabbage as fine as possible, using a sharp knife. Serve with a dressing made of yolks of two eggs slightly beaten; add one-fourth cup each of hot water and hot vinegar, slowly beating constantly, four tablespoons butter, a few drops onion juice, one-half teaspoon salt, and sift in one-half teaspoon ground mustard and one-eighth teaspoon pepper. Stir this mixture over hot water until it thickens to the consistency of cream; add to cabbage; mix

well; place on range, stirring constantly until mixture is heated throughout. Two tablespoons of sugar may be added.

### THANKSGIVING PUDDING

½ cup Cottolene creamed.

1 cup molasses.

1 cup buttermilk.

3 cups flour.

1 teaspoon soda.

1½ teaspoons salt.

1 teaspoon cinnamon.

½ teaspoon cloves.

½ teaspoon allspice.

½ teaspoon nutmeg.

1½ cups seeded and shredded raisins.

<sup>3</sup>/<sub>4</sub> cup currants.

3 tablespoons flour for dredging fruit.

[156]

PROCESS: Cream Cottolene. Add molasses and milk. Sift flour, soda, salt and spices together; add gradually to first mixture; beat thoroughly. Mix raisins and currants; dredge them with flour and add to batter; mix well. Turn into a well-buttered tube mold; fill two-thirds full; place on buttered cover; set on trivet; surround with boiling water and steam three hours. Serve with

# **DRAWN BUTTER SAUCE**

<sup>1</sup>/<sub>3</sub> cup butter.

3 tablespoons flour.

11/4 cups boiling water.

<sup>1</sup>/<sub>3</sub> teaspoon salt.

½ cup sugar.

½ cup brandy.

<sup>1</sup>/<sub>8</sub> teaspoon nutmeg.

PROCESS: Divide the butter into two equal parts. Melt one part in a sauce-pan; add flour, and stir to a smooth paste; add boiling water slowly, stirring constantly; let come to boiling point. Remove to side of range, and add remaining butter in small bits; continue beating. Then add salt, sugar, brandy and nutmeg. Beat again, and serve very hot.

## **PUMPKIN PIE**

1½ cups steamed and strained pumpkin.

2 tablespoons flour.

1 cup soft brown sugar.

1 tablespoon rose water.

1 tablespoon brandy.

Juice 1 lemon.

Grated rind ½ lemon.

½ teaspoon ginger.

½ teaspoon salt.

½ teaspoon cinnamon.2 eggs slightly beaten.½ cups milk.

PROCESS: Mix ingredients in the order given. Turn in pie-pan lined with pastry. Bake in a hot oven for the first five minutes to set pastry; then reduce heat and bake slowly twenty-five minutes.

[157]

November Fourth Sunday



CREAM OF ONION SOUP

CELERY MIXED PICKLES

STEWED CHICKEN—TEA BISCUIT

MASHED POTATOES

SPICED WATERMELON RIND

NOVEMBER SALAD

SQUASH PIE—WHIPPED CREAM

COFFEE SWEET CIDER

## **CREAM OF ONION SOUP**

6 medium-sized onions sliced.

- 1 quart cold water.
- 1 green pepper chopped.
- 2 cups scalded milk.

3 tablespoons butter.

4 tablespoons flour.

1 egg yolk.

Parmesan cheese.

Salt and cayenne.

PROCESS: Cook onion and pepper in two tablespoons butter five minutes, without browning; add water and cook until onions are soft (about forty minutes). Rub through a sieve. Melt remaining butter, add flour and stir to a paste; add gradually scalded milk, stirring constantly. Combine mixtures, add seasonings. Heat to boiling point, remove from range, add yolk of egg slightly beaten. Pass Parmesan cheese and hot, crisp crackers. Two tablespoons cheese may be added to soup when adding egg yolk. Serve very hot.

# **CHICKEN STEW WITH TEA BISCUIT**

Dress, clean and cut up a fowl. Place in stew pan, cover with boiling water. Add three slices onion, one stalk celery broken in pieces, six slices carrot, spray of parsley, one-half teaspoon peppercorns and a small bit bay leaf. Heat to boiling point, skim, cover[158] and simmer slowly until meat is tender; the last hour of cooking add one tablespoon salt. Remove chicken, add one cup thin cream, strain stock and thicken with flour diluted with cold milk or water. Add one-half tablespoon finely chopped parsley. Serve with Tea Biscuit. If a richer sauce is desired, butter may be added to stock.

### **TEA BISCUIT**

2 cups flour.

4 tablespoons Cottolene.

3/4 teaspoon salt.

4 teaspoons baking powder.

3/4 cup milk.

PROCESS: Mix and sift flour, salt and baking powder, add Cottolene and rub it in lightly with tips of fingers. Add milk and mix to a soft dough with a knife. Toss on a floured board, pat and roll to one-half inch thickness. Shape with a small biscuit cutter, place close in buttered pan and bake 15 minutes in hot oven.

#### NOVEMBER SALAD

Arrange thin slices of crisp Spanish onion in nests of bleached chicory leaves. Pile on onion Jonathan apples pared and cut in one-half inch cubes, celery hearts cut in small pieces and fresh English walnut meats cut in quarters. There should be an equal quantity of apples and celery, and one cup of nut meats to two cups each of the others. Moisten with Mayonnaise, sprinkle each portion with finely chopped green pepper.

#### **SQUASH PIE**

1 cup squash steamed and strained.

1 cup cream or rich milk.

1 cup sugar.

3 eggs slightly beaten.

4 tablespoons brandy or Sherry. 1 teaspoon cinnamon. 1¼ teaspoons nutmeg. 1 teaspoon ginger. Salt.

PROCESS: Mix the ingredients in the order given, stir until ingredients are well blended. Line a deep, perforated pie pan with Rich Paste; brush over with slightly beaten white of egg. Turn in squash mixture and bake in a moderate oven. Serve cold with whipped cream sweetened and flavored with mace.

[159]

"Merry Christmas to friends!
Merry Christmas to foes!
The world's bright with joy, so
Forget all your woes.
The earth's full of beauty, of
Love and good cheer.
Merry Christmas to all and a
Happy New Year."
—Anon.

[160]

December First Sunda



SCOTCH POTATO SOUP

PORK TENDERLOIN LYONNAISE

BAKED APPLES

SCALLOPED POTATOES

FRIED EGG PLANT

BERMUDA SALAD

APRICOT DUMPLINGS—HARD SAUCE

**C**OFFEE

# **SCOTCH POTATO SOUP**

#### **PORK TENDERLOIN LYONNAISE**

Wipe and split two large pork tenderloins in halves lengthwise; sprinkle with salt, pepper and dredge with flour. Melt two tablespoons each of Cottolene and butter in an iron frying pan, and brown tenderloin richly on both sides in the hot fat. Remove to well-greased dripping pan and add to fat three onions thinly sliced; cook until delicately browned, stirring often. Sprinkle over onions two tablespoons flour, stir well. Put two tablespoons vinegar into one-half cup hot water, add slowly to onions, mix thoroughly. Lay tenderloins over onions, cover closely and cook in the oven until meat is tender. Dispose tenderloin on hot serving platter and pour over contents of frying pan. Vinegar may be omitted and more water added.

#### **BAKED APPLES**

Wipe and core eight tart apples; arrange them in a granite dripping pan. Fill cavities with sugar and drop one-fourth teaspoon butter on top of each, sprinkle with cinnamon, sprinkle round one-half cup sugar and pour on one cup cold water. Bake in a slow oven until soft, basting often with syrup in pan. Dispose on serving dish and sprinkle with granulated sugar.

# **SCALLOPED POTATOES**

Wash, pare and slice six medium-sized potatoes. Butter a quart baking dish, lay in a layer of potatoes, sprinkle with salt,[161] pepper, and dot over with bits of butter, dredge with flour and sprinkle lightly with chives. Repeat until potatoes are used and two tablespoons each of butter, flour and chives. Pour over one and one-half cups milk. Cover and bake one hour in the oven. Remove cover and brown top. Serve in baking dish.

#### **BERMUDA SALAD**

Slice thinly three or four Bermuda onions. Sprinkle with one tablespoon sugar, one teaspoon salt and cover with ice water. Let stand three hours. Drain and serve with French Dressing.

# APRICOT DUMPLINGS

2 cups flour.
½ teaspoon salt.
4 teaspoons baking powder.
1 tablespoon Cottolene.
1 cup thick cream.
Apricots.

PROCESS: Mix and sift flour, salt and baking powder, rub in Cottolene with tips of fingers, add cream, cutting it into flour mixture with a knife. Mix well. Turn on a floured board, knead slightly and roll out to one-half inch thickness. Shape with a large biscuit-cutter and place two halves of peeled apricots (drained from the syrup in the can) on each circle. Enclose them, pressing edges of dough together. Place them in a well-buttered granite dripping pan, one and one-half inches apart; sprinkle round them one cup granulated sugar, pour around two and one-half cups cold water. Bake in a hot oven twenty minutes, basting three times during cooking. Serve with

# **HARD SAUCE**

½ cup butter. Sherry wine, brandy or vanilla. 1 cup powdered sugar. Nutmeg.

PROCESS: Cream butter, add sugar slowly, stirring constantly (this gives sauce a fine, smooth grain). Flavor as desired and pass through pastry bag and rose tube onto serving dish. Sprinkle with nutmeg.

[162]

December Second Sunday



......

OYSTER SOUP

BOILED LEG OF MUTTON—CAPER SAUCE

SAVORY RICE—STEAMED SQUASH

STUFFED EGG PLANT

LIMA BEAN SALAD

GRAHAM BREAD SANDWICHES

FIG PUDDING

CAFÉ NOIR

# **OYSTER SOUP**

1 quart select oysters.

4 cups scalded milk.

1 stalk celery broken in pieces.

½ cup butter.

3/4 teaspoon salt.

<sup>1</sup>/<sub>8</sub> teaspoon pepper.

PROCESS: Place oysters in a colander; pour over one cup cold water. Take up each oyster with the fingers to remove bits of shells, reserve the liquor. Heat to boiling point and strain through double cheese cloth, set aside. Scald milk with celery, remove celery and add strained oyster liquor to milk. Plump oysters in their own liquor, take up with a perforated skimmer and lay over butter and seasonings, place in a hot soup tureen. Strain liquor into milk mixture and pour the latter over oysters. Serve at once with crisp, hot oyster crackers.

### **BOILED LEG OF MUTTON**

Wipe meat; pound gently all over with a cleaver. Place in a kettle and cover with cold water, add one small carrot sliced, one turnip sliced, four slices onion, two sprays parsley, a bit of bay leaf and one-half teaspoon peppercorns. Cover and bring quickly to boiling point; boil five minutes. Skim. Reduce heat and simmer[163] until meat is tender (from two to three hours). Add one tablespoon salt the last hour of cooking. Serve with

### **CAPER SAUCE**

3 tablespoons butter.

3 tablespoons flour.

1½ cups strained mutton broth (or hot water).

½ teaspoon salt.

<sup>1</sup>/<sub>8</sub> teaspoon pepper.

½ cup capers

PROCESS: Melt butter in a sauce-pan, add flour mixed with seasonings. Stir to a paste and pour on slowly broth in which mutton was boiled, first removing fat. Beat until smooth and glossy, add capers and heat to boiling point. Serve in sauce-boat.

#### **SAVORY RICE**

Cook one cup well-washed rice in three quarts of boiling water until partially softened. Drain; add to rice two cups of well-seasoned White Stock; turn into double boiler and steam until rice is soft and stock absorbed. Stir in one-fourth cup butter, one tablespoon finely chopped chives or parsley. Mix well with a fork and turn into hot serving dish. Sprinkle with pepper.

#### STEAMED SQUASH

Cut a marrow squash in slices, remove the seeds and stringy portions, pare and lay in a steamer. Cook over boiling water until tender. Drain perfectly dry. Mash and season with butter, salt, pepper and a little sugar. Serve hot with tiny dots of butter over top.

#### STUFFED EGG PLANT

Cut a slice from the stem end of a large egg plant. Remove the inside, leaving a shell one-eighth inch thick. Cut pulp in one-half inch cubes, and cook in boiling salted water until tender; drain. Cook two tablespoons butter with one onion finely chopped, until delicately colored (not brown), add one tablespoon finely chopped parsley. Mix with egg plant, season with salt and pepper, and refill shell. Cover with one-half cup buttered crumbs and bake in the oven until heated throughout and crumbs are brown. Serve in shell.[164]

# **LIMA BEAN SALAD**

2 cups or
1 can lima beans.
French dressing.
Cream Dressing.
2 hard-cooked eggs.
1 tablespoon finely chopped chives.

PROCESS: Cook beans in boiling salted water until tender; drain. If canned French lima beans are used, drain from liquor in can and rinse in cold water. Cover beans with French Dressing, let stand one hour. Drain and sprinkle with chives (onion juice may be used). Mix with Cream Dressing and arrange in nests of lettuce heart leaves. Garnish with eggs cut in quarters lengthwise; dip sharp edge in French Dressing, then in finely chopped chives or parsley.

### **GRAHAM BREAD SANDWICHES**

Rub one cream cheese to a paste, add six olives finely chopped and one-half cup finely chopped pecans. Spread thin slices of graham bread with chive butter. Spread an equal number slices of bread with cheese mixture. Lay one of each together, press edges, trim off crusts and cut diagonally across in triangles.

### **GRAHAM BREAD**

4 cups boiling water. 2 tablespoons sugar.

1 tablespoon salt.

2 tablespoons Cottolene.

1 yeast cake dissolved in

½ cup lukewarm water.

8 cups Graham flour.

6 cups white flour.

PROCESS: Put sugar, salt and Cottolene in large mixing bowl. Pour on boiling water; when lukewarm add dissolved yeast cake. Sift together Graham and white flour, reserving one cup white flour for kneading. Add flour gradually to water mixture, stirring constantly; beat as mixture becomes stiff. Turn on a well-floured board and knead until dough is smooth and elastic. Return dough to bowl, cover and set to rise in a warm place. When dough has doubled its bulk, cut it down with a knife without removing from bowl; cover and set to rise again. When double in bulk, knead slightly, weigh dough and divide into one-pound loaves. Shape loaves, place two loaves in each well-greased, brick-shaped bread[165] pan, brush between loaves with melted Cottolene. (There will be six loaves.) Cover and set to rise; when light, bake one hour in a "bread oven."

# **CHIVE BUTTER**

Cream one-fourth cup butter; add two tablespoons very finely chopped chives. Season with a few grains salt and cayenne.

# **FIG PUDDING**

1 cup chopped washed figs.

<sup>1</sup>/<sub>3</sub> cup Cottolene.

3 eggs well beaten.

2½ cups soft bread crumbs.


<sup>1</sup>/<sub>3</sub> cup milk.

1 cup soft brown sugar.

1 teaspoon salt.

Grated rind of half an orange.

PROCESS: Cover bread crumbs with milk. Mix Cottolene with figs. To the milk mixture add eggs, sugar, salt and orange rind; combine mixtures. Beat thoroughly and turn into a well-greased tube mold; cover and steam three hours. Serve with Brandy or Vanilla Sauce.



|--|

December Third Sunday



CREAM OF CARROT SOUP

POT ROAST OF BEEF—MUSHROOM SAUCE

BROWNED POTATOES

PARSLEY ONIONS

#### PARSNIP FRITTERS

#### CREAM COLD SLAW

#### STEAMED SNOW BALLS—SAUCE SOUFFLÉ

COFFEE—TEA

# **CREAM OF CARROT SOUP**

2 cups chopped carrots.

1 small onion sliced.

2 sprays parsley.

½ cup washed rice.

2 cups water.

2 cups scalded milk.

½ cup hot cream.

½ cup butter.

2 tablespoons flour.

Salt, pepper.

PROCESS: Cook carrots in water until tender. Rub through sieve, reserving the liquor. Cook rice in milk in double boiler until soft. Sauté onion a delicate brown in butter, add flour and stir to a paste. Add carrot mixture to milk and pour slowly over flour paste, stirring constantly; heat to boiling point and add cream. Strain into hot soup tureen and sprinkle with finely chopped parsley.

#### **POT ROAST**

Wipe five pounds beef cut from top of round; put bits of fat in an iron frying pan, shake over fire until tried out (there should be about one-fourth cup fat). Rub meat over with salt, dredge with flour and sear quickly over in hot fat turned into the pot in which meat is to roast. Add one cup boiling water, cover closely and cook slowly until meat is tender (about four or five hours), turn occasionally, add only sufficient water to prevent meat burning. The last hour of[167] cooking sprinkle well with salt and pepper. Serve with brown gravy made from liquor in pot.

# **MUSHROOM SAUCE**

4 tablespoons butter.

5½ tablespoons flour.

2 cups brown stock.

½ can small mushrooms.

1 egg yolk slightly beaten.

2 teaspoons butter. ½ tablespoon Worcestershire Sauce. ½ teaspoon Kitchen Bouquet. Salt, pepper.

PROCESS: Brown butter richly (without burning) in a sauce-pan; add flour and continue browning, stirring constantly. Pour on stock slowly, continue stirring until sauce is smooth. Drain mushrooms from the liquor and sauté them delicately in butter. Remove from range, add egg yolk and Worcestershire Sauce; add Brown Sauce slowly, stirring constantly. Reheat over hot water and season with salt, pepper and Kitchen Bouquet.

#### **BROWNED POTATOES**

Pare the desired number of medium-sized potatoes; parboil ten minutes in boiling salted water. Drain, dry and place in pan around roast beef, veal or pork, fifty minutes before meat is done. Baste with the liquor in pan and turn often to brown evenly.

#### **PARSLEY ONIONS**

Select the desired number of silver skin onions, medium size. Peel and cover with boiling water, bring to boiling point, boil five minutes. Drain and cover again with boiling salted water. Cook until tender, drain and remove to serving dish. Melt one-third cup butter (for one dozen onions) in same sauce-pan, add one teaspoon finely chopped parsley. Pour butter over onions and sprinkle with black pepper.

## **PARSNIP FRITTERS**

Wash and scrub parsnips. Cover with boiling water and cook until tender. Drain, plunge in cold water and rub off skins with the hands. Mash and rub them through a coarse sieve. Season with salt and pepper, moisten with a little cream and butter. Flour the [168] hands and shape mixture in small, flat, oval cakes. Dredge them with flour and sauté a golden brown in melted butter, turning them as griddle cakes. Serve very hot.

#### **CREAM COLD SLAW**

Cut a firm, crisp, small head of cabbage in quarters. Cut out the stalk and shave in very thin slices crosswise. Cover with ice water and when crisp drain dry. Mix with the following Cream Dressing. Pile pyramid-like in a glass serving dish, and serve very cold. If cabbage is large, use half a head.

# **CREAM DRESSING**

One cup thick sour cream (not old sour cream). Chill and stir in one teaspoon salt, a few grains cayenne, three tablespoons fine sugar and three tablespoons vinegar, diluted with one tablespoon cold water. Beat well and pour over cabbage, toss lightly with a fork and sprinkle with one teaspoon finely chopped parsley.

### STEAMED SNOW BALLS

<sup>1</sup>/<sub>3</sub> cup Cottolene. 1 cup fine sugar. ½ cup milk.
½ cups pastry flour.
3 teaspoons baking powder.
Whites 4 eggs beaten until stiff.
½ teaspoon salt.
½ teaspoon orange extract.

PROCESS: Cream Cottolene, add sugar gradually, stirring constantly. Mix and sift flour, baking powder and salt; add to first mixture alternately with milk. Add extract. Cut and fold in whites of eggs. Fill buttered pop-over cups two-thirds full, place in steamer, cover steamer with a folded crash tea towel, cover closely and steam forty-five minutes. Serve with orange sauce or in nests of Whipped Cream, sweetened and flavored with Vanilla.

[169]

#### **EDITORS NOTE:**

This will also be found a very acceptable menu for a Christmas Dinner.

December Fourth Sunday



OYSTER COCKTAILS

CREAM OF ALMOND SOUP EN TASSE—BREAD STICKS

CELERY RIPE OLIVES

BRACE OF DUCKS—STUFFING

OLIVE SAUCE

GLAZED SWEET POTATOES—"THORN" APPLES

HAWAIIAN SALAD

PLUM PUDDING—BRANDY SAUCE

CHOCOLATE CAKE

BON BONS—NUTS AND RAISINS—FRUITS

CAFÉ NOIR—WATER BISCUIT—CHEESE

# **OYSTER COCKTAILS**

1 tablespoon fresh grated horseradish.

1 tablespoon vinegar.

2 tablespoons lemon juice.

1 tablespoon Worcestershire Sauce.

3 tablespoons tomato catsup.

1 teaspoon salt.

Few drops Tobasco Sauce.

PROCESS: Mix ingredients in the order given. Chill thoroughly and pour over oyster cocktails. Place six small oysters in each cocktail glass, add sauce and serve very cold. This sauce is sufficient for six cocktails. Oyster Cocktails may be served very attractively in tomato cups.

# **CREAM OF ALMOND SOUP**

2 quarts chicken or white stock.

1½ tablespoons butter.

3/4 cup blanched almonds.

2 tablespoons cornstarch.

1 cup hot cream.

Salt, pepper.

Few grains nutmeg.

PROCESS: Cook the butter and flour together in a sauce-pan; add gradually hot stock until of the consistency to pour; then add remaining[170] stock, let cook gently twenty minutes. Chop almonds fine, then pound them to a paste, add to first mixture and beat until thoroughly blended. Add hot cream and seasoning. Serve en tasse; sprinkle each portion with finely chopped parsley.

### **ROAST BRACE OF DUCKS**

Dress and clean a brace (two) young domestic or wild ducks. Truss same as goose. If domestic ducks are used they may be stuffed. In the wild ducks place in each a head of celery; this is thought to improve their flavor. Domestic ducks should always be cooked "well done" and twice as long as wild ducks. Place the ducks on rack in dripping pan, sprinkle with salt and pepper, cover breast and legs with very thin slices of fat salt pork. Place in a hot oven and roast one and one-quarter hours, basting every five minutes (with fat in pan) for the first half hour, afterwards every ten minutes. Domestic ducks require a hotter oven than wild ducks or fowl.

When tender, remove string and skewers. Place on hot serving platter, surround with Thorn Apples and serve with Olive sauce.

#### **STUFFING**

2 cups cracker crumbs.

1 cup English walnut meats broken in small bits.

1 cup thick cream.

½ cup butter.

1 onion finely chopped.

1 teaspoon finely chopped parsley.

½ teaspoon celery salt.

¼ teaspoon salt.

<sup>1</sup>/<sub>8</sub> teaspoon black pepper.

PROCESS: Crush crackers with the hands, not too fine. Add nut meats, butter melted, cream, onion and parsley; mix well with a fork; add seasonings. If stuffing appears too dry add more cream (a cup of chopped apple or celery may be added). This is sufficient stuffing for one duck.

### **OLIVE SAUCE**

4 tablespoons butter.

1 slice onion.

5½ tablespoons flour.

2 cups Brown Stock.

½ teaspoon salt.

½ teaspoon pepper.

1 dozen olives.

PROCESS: Melt butter in sauce-pan, add onion and cook until[171] delicately browned; remove onion and stir butter until well browned; add flour sifted with seasonings, stir to a smooth paste and continue browning. Add stock gradually, beating constantly. Pare the meat from olive pits, leaving it in one continuous curl. Cover with boiling water and cook six or seven minutes. Drain and add to Sauce.

#### **GLAZED SWEET POTATOES**

Wash and pare six medium-sized sweet potatoes. Parboil ten minutes in boiling salted water; drain and cut lengthwise in halves. Arrange them in a well-buttered granite dripping pan. Make a syrup by boiling one cup sugar with one-half cup water and two tablespoons butter three or four minutes. Dip each piece of potato into syrup and arrange in dripping pan. Bake until potatoes are tender (about forty minutes) basting two or three times with remaining syrup. Oven should not be too hot as these potatoes will scorch easily.

# "THORN" APPLES

Prepare a syrup by boiling two cups sugar and one and three-fourths cups water ten minutes. Wash, wipe, core and pare the desired number of apples (about eight for this quantity of syrup). Drop apples into syrup when pared, to prevent discoloration. Cook until tender, skimming syrup when necessary. Use a deep sauce-pan for this purpose, as apples cook better when covered with syrup. Better cook four apples at a time. Drain from syrup and fill the cavities with quince jelly

and stick apples thickly with blanched and shredded almonds slightly toasted. Cut the almonds lengthwise in three pieces, then divide, making six "thorns." It is best to toast them in the oven until they are a golden brown.

#### **HAWAIIAN SALAD**

Arrange slices of canned Hawaiian pineapple, drained from the liquor in the can, in nests of crisp lettuce heart leaves. Pile on these Malaga grapes peeled, cut in halves lengthwise and seeds removed, mixed with an equal quantity of English walnut meats broken in pieces. Sprinkle thickly with candied cherries, cut in fine shreds or chopped. Moisten with French Dressing No. 2.[172]

# **FRENCH DRESSING NO. 2**

½ teaspoon salt.

¼ teaspoon paprika.

Few grains cayenne.

6 tablespoons olive oil.

2 tablespoons lemon juice or

1 tablespoon Tarragon vinegar and

1 of lemon juice.

PROCESS: Put dry ingredients in bowl, add oil, mix well, then add lemon juice slowly while stirring constantly. Chill thoroughly and use on Fruit Salad.

# **PLUM PUDDING**

½ lb. stale bread crumbs.

1 cup scalded milk.

 $\frac{1}{3}$  cup soft brown sugar.

5 eggs.

1 cup raisins seeded and shredded.

3/4 cup English currants.

½ cup English walnut meats chopped.

 $^{2}/_{3}$  cup figs chopped fine.

½ cup citron cut in thin shreds.

<sup>2</sup>/<sub>3</sub> cup Cottolene.

½ cup brandy.

½ grated nutmeg.

1 teaspoon cinnamon.

½ teaspoon mace.

½ teaspoon cloves.

1½ teaspoons salt.

PROCESS: Add crumbs to milk and let soak one or more hours. Add sugar, yolks of eggs beaten very light, fruits mixed with nut meats and citron. Cream Cottolene and add to first mixture, then brandy and spices sifted together. Fold in whites of eggs beaten stiff; mix thoroughly and turn into a well-greased tube mold and steam five to six hours. Remove from mold to hot serving platter. Garnish with sprays of holly, pour around brandy, light with a taper and send to table en flambeau (in a flame). Serve with Brandy Sauce.

# **BRANDY SAUCE**

½ cup butter.
 1 cup confectioners' sugar.
 Whites 2 eggs beaten stiff.
 ½ teaspoon salt.
 ½ cup heavy cream whipped stiff.
 2 tablespoons brandy.
 1 tablespoon Jamaica rum.
 Grating nutmeg.

PROCESS: Cream butter, add sugar gradually, stirring constantly. Place over hot water, add eggs and beat with a Gem whip until evenly blended, cool slightly and add brandy, rum and salt. Fold in cream and sprinkle with nutmeg.

[173]

December Fifth Sunday



\_\_\_\_\_\_

CONSOMMÉ WITH BARLEY

ROAST LOIN OF PORK—BROWN GRAVY

APPLE RINGS

**BAKED SWEET POTATOES** 

SPICED PEACHES

APPLE AND DATE SALAD

CRANBERRY TARTS—CHEESE

Coffee

# **CONSOMMÉ WITH BARLEY**

2 quarts consommé.2 tablespoons pearl barley.2 quarts boiling water.Salt.Chives or Parsley.

PROCESS: Soak barley in cold water over night; drain and cook in boiling salted water until soft. Drain and reheat in consommé. Sprinkle in one-half tablespoon finely chopped chives or parsley. Serve with crisp crackers.

#### **ROAST LOIN OF PORK**

Wipe a five-pound loin of pork (little pig if possible); sprinkle with salt, pepper, powdered sage and dredge with flour. Place in dripping pan, surround with some of the fat cut in small cubes. Set to cook in a moderate oven for four hours, basting every ten minutes for the first half hour and afterwards every fifteen minutes, with dripping in pan. Remove to serving platter, surround with Apple Rings and make a gravy same as for other roast meats.

# **APPLE RINGS**

Pare, core and cut apples that are not too sour, in rings one-half inch thick. Sprinkle them with lemon juice. Make a syrup by[174] cooking one cup sugar with one cup water, ten minutes. Drop in three or four Cassia buds or pieces of stick cinnamon. Cook three or four apple rings at a time in syrup until soft, turning often to preserve their shape. Drain and arrange them around roast loin of pork. The syrup may be used for stewing apples or prunes.

#### **BAKED SWEET POTATOES**

Select smooth sweet potatoes of uniform size. Wash and scrub with a vegetable brush. Bake same as white potatoes. When soft, break the skins, put into each a teaspoon butter and serve hot.

# APPLE AND DATE SALAD

Pare and core three Jonathan apples. Cut them Julienne style (in straws); there should be two cups. Sprinkle apples with lemon juice to prevent discoloration. Clean one-half pound of dates, remove skins and stones; let them dry off in the oven. When cold cut each date in strips, same as apples. Mix apples and dates and marinate them with French Dressing. Let stand one hour. Then add one-half cup almonds cut in shreds lengthwise. Mix well and serve in nests of lettuce heart leaves. Mask with Mayonnaise Dressing.

### **CRANBERRY TARTS**

Roll Rich Paste one-eighth inch thick; cut in three-inch squares. Put one or two teaspoons Cranberry mixture on one side of square, moisten the edges with water, fold in triangle shape.

Crimp the edges and prick over top with fork. Bake same as pies. Sprinkle with fine sugar. Serve hot with cheese.

# **CRANBERRY MIXTURE**

2 cups cranberries chopped moderately.

½ cup raisins seeded and chopped.

1½ cups sugar.

 $^{1}/_{3}$  cup water.

Few grains salt.

1 tablespoon butter.

PROCESS: Mix ingredients in the order given (except butter). Cook until soft, stirring constantly. Add butter, chill mixture. Use for pie with one crust and decorate, when baked, with pastry cut in fancy shapes and baked on a tin sheet, or use for filling tarts.

[175]

# Supplementary Recipes

Including recipes for a few cakes for special occasions, a variety of cookies suitable for use at any time, together with a selection of breakfast cakes, muffins, rolls, etc., that would not usually come within the compass of a dinner menu.

# **BRIDE'S CAKE**

½ cup Cottolene.

2 cups fine granulated sugar.

½ cup milk.

2½ cups pastry flour.

3 teaspoons baking powder.

½ teaspoon salt.

1 teaspoon orange extract

Whites of 8 eggs.

PROCESS: Cream Cottolene, add sugar gradually, beating constantly. Mix and sift flour with baking powder and salt; add alternately to first mixture with milk, continue beating. Add extract, and cut and fold in the whites of eggs beaten until stiff and dry. Fill a tube cake pan well-greased with Cottolene, two-thirds full, and bake fifty minutes in a moderate oven. When slightly cool, spread with Ornamental Frosting.

### TWELVE POUND FRUIT CAKE

"GROOM'S CAKE"

½ pound Cottolene.

1 pound brown sugar rolled.

Yolks 12 eggs well beaten.

2 cups N. O. Molasses.

1 pound flour.

½ tablespoon cinnamon.

1 teaspoon cloves.

½ tablespoon mace.

1 teaspoon salt.

1 teaspoon soda.

Whites 12 eggs beaten stiff.

2½ pounds seeded raisins.

3 pounds currants.

1 pound citron thinly sliced and cut in shreds.

½ pound candied cherries cut in quarters.

½ pound candied orange peel finely chopped.

½ pound candied lemon peel finely chopped.

½ cup brandy.

[176]

PROCESS: Cream Cottolene, add sugar gradually, stirring constantly; add egg yolks, continue stirring and beating, add molasses, flour mixed and sifted with spices, salt and soda; fold in the whites of eggs and lastly add the fruit except citron. Turn mixture into a well-greased pan lined with several thicknesses of heavy paper, put citron into mixture in layers, having a layer of batter on top. Divide the mixture equally in two tube pans, eight inches in diameter, filling pans two-thirds full. Bake two and three-quarter hours.

# **NEW ENGLAND ELECTION CAKE**

1 cup bread dough slightly rounded.

<sup>1</sup>/<sub>3</sub> cup Cottolene.

2 eggs.

1 cup soft brown sugar.

½ cup sour milk.

<sup>2</sup>/<sub>3</sub> cup seeded and shredded raisins.

6 large figs chopped fine.

11/4 cups flour.

½ teaspoon soda.

½ teaspoon cloves.

½ teaspoon nutmeg.

½ teaspoon cinnamon.

1 teaspoon salt.

PROCESS: Cream Cottolene and work it in the dough with the hand. Add eggs well beaten, sugar, soda dissolved in milk, fruit dredged with one-fourth cup flour, remainder flour mixed and sifted with spices and salt. Beat thoroughly with the hand. Turn mixture into a well-buttered, brick-shaped bread pan, cover and let rise for one and a quarter hours in a warm place. Bake one hour in a moderate oven. Spread with

#### **MILK FROSTING**

1½ cups granulated sugar.

½ cup rich milk.

1 teaspoon butter.

<sup>1</sup>/<sub>4</sub> teaspoon each vanilla and lemon extract.

PROCESS: Melt butter in sauce-pan; add sugar and milk. Stir constantly that sugar may not stick to saucepan, bring to boiling point and cook without stirring twelve to fourteen minutes. Remove from range and beat until of the consistency to spread; add flavoring and pour over cake, spread evenly with spatula. When frosting is firm, crease at once with the dull edge of a silver knife. When eggs are high in price, this frosting will prove very acceptable.[177]

# **CHOCOLATE LAYER CAKE**

4 squares chocolate.

3 tablespoons boiling water.

<sup>1</sup>/<sub>3</sub> cup Cottolene.

1½ cups sugar.

½ cup milk.

2 cups pastry flour.

2 teaspoons baking powder.

½ teaspoon salt.

3 eggs.

½ teaspoon Vanilla.

PROCESS: Melt chocolate over hot water, add boiling water and cook over hot water until smooth, stirring constantly. Cream Cottolene, add sugar gradually, stirring constantly; add chocolate mixture. Add yolks of eggs well beaten. Mix and sift flour, baking powder and salt, add alternately to first mixture with milk. Add flavoring, and cut and fold in the stiffly beaten whites of eggs. Turn into buttered layer cake pans and bake fifteen minutes in a hot oven. Spread with Boiled Frosting (for recipe see <a href="Page 56">Page 56</a>) and sprinkle with shredded toasted almonds before frosting sets.

#### VALENTINE CAKES

<sup>2</sup>/<sub>3</sub> cup Cottolene.

2 cups sugar.

4 eggs.

1 cup milk.

31/4 cups flour.

4½ teaspoons baking powder.

1 teaspoon rose water.

½ teaspoon mace.

½ teaspoon salt.

PROCESS: Cream Cottolene, add gradually one cup sugar. Beat egg yolk thick and light, add gradually remaining cup sugar. Combine mixtures. Mix and sift flour, baking powder, mace and salt. Add alternately to first mixture with milk, add rose water. Then cut and fold in the stiffly beaten whites of eggs. Bake in small heart-shaped individual tins. Cover with frosting and outline the edge with tiny red candies.

# **SEED CAKES**

<sup>2</sup>/<sub>3</sub> cup Cottolene.

2 cups sugar.

2 eggs well beaten.

1 teaspoon soda.

1 cup buttermilk.

1 teaspoon salt.

Flour.

1½ tablespoons caraway seeds.

Raisins.

PROCESS: Cream Cottolene, add sugar gradually, add well beaten egg, soda dissolved in milk, salt, seeds, and flour to make a soft[178] dough. Chill the dough and shape as other cookies. Place a seeded raisin or the half of a pecan nut meat in center of each before baking.

# **CHOCOLATE NUT AND FRUIT COOKIES**

<sup>1</sup>/<sub>3</sub> cup Cottolene.

1 cup sugar.

½ cup grated chocolate.

2 extra tablespoons sugar.

2 tablespoons boiling water.

2 eggs well beaten.

1 cup nut meats chopped.

1 cup raisins seeded and shredded.

2½ cups flour.

3 tablespoons baking powder.

½ teaspoon salt.

PROCESS: Cream Cottolene, add sugar gradually, stirring constantly. Melt chocolate over hot water, add the two extra tablespoons sugar and boiling water. Cook one minute; when cool add to first mixture. Add beaten eggs. Mix and sift flour (reserving one-fourth cup), baking powder and salt. Add to cake mixture. Add fruit and nut meats dredged with remaining flour. Chill mixture. Drop from spoon onto a well-greased baking sheet one and one-half inches apart; press a raisin or the half a nut meat in center of each cake and bake in a moderate oven.

# RAISIN CAKELETS

<sup>1</sup>/<sub>3</sub> cup Cottolene.

1 cup fine sugar.

2 eggs well beaten.

Yolk 1 egg.

½ cup milk.

2 cups flour.

3 teaspoons baking powder.

¼ teaspoon salt.

1 cup raisins seeded and cut in pieces.

1 tablespoon flour.

Blanched and shredded almonds.

PROCESS: Cream Cottolene, add sugar gradually, stirring constantly. Add beaten egg yolk and eggs. Mix and sift flour, baking powder and salt. Add to first mixture alternately with milk; add raisins dredged with tablespoon flour. Beat thoroughly and fill small, buttered individual tins two-thirds full. Strew tops with almonds, sprinkle with powdered sugar and bake twelve to fifteen minutes in a moderate oven.[179]

#### PLAIN GINGER CAKES

1 cup N. O. molasses.

2 teaspoons soda.

½ cup Cottolene.

½ cup boiling water.

4 cups flour.

1 teaspoon salt.

1 tablespoon ginger.

1 teaspoon cinnamon.

1/4 teaspoon cloves.

PROCESS: Add soda to molasses. Melt Cottolene in boiling water; combine in mixing bowl. Mix and sift flour, salt and spices, add to first mixture and beat thoroughly. Chill dough and roll a small portion at a time to one-half inch thickness, shape with a round cutter. Press a seeded raisin in top of each, sprinkle with coarse granulated sugar. Bake in a moderate oven. It may be necessary to add more flour, as flour varies in thickening properties.

# **BROWNIES**

3 tablespoons Cottolene.

1 egg well beaten.

½ cup powdered sugar.

<sup>1</sup>/<sub>3</sub> cup bread flour.

<sup>1</sup>/<sub>3</sub> cup N. O. molasses.

3/4 cup pecan nut meats broken in small bits.

½ teaspoon salt.

½ teaspoon ginger.

PROCESS: Cream Cottolene and sugar gradually, add molasses, beaten egg, flour sifted with salt, ginger and nut meats. Bake in very small well-greased, iron gem or brownie cups. Place one-half pecan nut meat on top of each cake.

#### **BRANDY SNAPS**

½ cup molasses.

½ cup Cottolene.

<sup>7</sup>/<sub>8</sub> cup flour.

<sup>2</sup>/<sub>3</sub> cup granulated sugar.

1 tablespoon ginger.

½ teaspoon nutmeg.

<sup>1</sup>/<sub>8</sub> teaspoon salt.

PROCESS: Put molasses in sauce-pan, bring to boiling point; add Cottolene and, when melted, add flour sifted with sugar, ginger, nutmeg and salt. Drop from tip of spoon in small portions on

a buttered tin sheet, about three inches apart. Bake in a slow oven. When slightly cool, remove from sheet with a spatula and roll over the handle of a wooden spoon. Lay on cake cooler until crisp.[180]

# **BAKING POWDER BISCUITS**

2 cups pastry flour.

4 teaspoons baking powder.

½ teaspoon salt.

2 tablespoons Cottolene.

3/4 cup milk or water.

PROCESS: Sift together flour, baking powder and salt. Add shortening and rub into flour with tips of fingers, using a light touch. Add milk or water, mix with a knife to a soft dough. Turn on a lightly floured board; knead slightly. Pat and roll to one-half inch thickness. Shape with small biscuit cutter. Place close together in a buttered pan and bake in a hot oven fifteen minutes.

# **CREAM FRUIT ROLLS**

2 cups pastry flour.

½ teaspoon salt.

4 teaspoons baking powder.

1 tablespoon Cottolene.

1 cup cream.

Dates.

PROCESS: Sift together flour, salt and baking powder; add shortening and rub in with tips of fingers. Add cream, mix with knife to a soft dough. Turn on a lightly floured board; pat and roll to one-third inch thickness. Cut with biscuit cutter, place one-half of a stoned date on half of biscuit, brush edges with milk and fold as Parker House Rolls. Press edges together, brush top of rolls with milk and place one-half date on top of each. Bake on a buttered sheet in a hot oven fifteen minutes.

### LITTLE CREAM BISCUIT

2 cups pastry flour.

4 teaspoons baking powder.

¼ teaspoon salt.

1 tablespoon Cottolene.

3/4 cup of rich cream.

PROCESS: Mix and sift flour, salt and baking powder. Rub in Cottolene with tips of fingers. Cut the cream into mixture with a silver knife. When well mixed, toss on a well-floured board, pat and roll one-half inch thick. Shape with very small biscuit cutter (size of silver dollar), brush the top over with milk and bake twelve to fifteen minutes in a hot oven.[181]

### WHEAT MUFFINS

3 tablespoons Cottolene.

½ cup sugar.

3/4 cup thin cream or milk.

4 teaspoons baking powder.

2 cups flour.

½ teaspoon salt.

1 egg beaten very light.

PROCESS: Cream the Cottolene with a wooden spoon. Add sugar gradually, then alternately cream and flour sifted with baking powder and salt. Add well-beaten egg. Bake in hot, well-buttered gem cups. A cup of blueberries may be added to this mixture for blueberry tea cakes or one-fourth pound dates may be stoned, chopped and added to the butter and sugar for date muffins.

# **GRAHAM MUFFINS**

1 cup Graham flour.

1 cup white flour.

1/4 cup sugar or molasses.

1 teaspoon salt.

1 cup milk.

1 egg beaten very light.

2 tablespoons Cottolene.

4 teaspoons baking powder.

PROCESS: Sift together flours, sugar, salt and baking powder. Add milk gradually, egg beaten very light and melted Cottolene. Beat mixture thoroughly. Bake in hot, buttered, iron gem cups twenty-five minutes in a hot oven.

# **CORN MUFFINS**

1 cup corn meal.

1 cup white flour.

4 teaspoons baking powder.

½ cup sugar.

½ teaspoon salt.

1 cup thin cream or milk.

2 eggs beaten very light.

2 tablespoons Cottolene.

PROCESS: Sift together corn meal, flour, baking powder, sugar and salt. Add cream or milk and stir to a smooth batter. Add well beaten eggs and melted butter. Beat thoroughly and bake in hot buttered gem cups in a hot oven twenty minutes.

# **POPOVERS**

1 cup flour.

¼ teaspoon salt.

<sup>7</sup>/<sub>8</sub> cup milk.

1 teaspoon melted Cottolene.

2 eggs beaten very light.

[182]

PROCESS: Sift flour and salt together, add milk gradually, beating continuously. Add melted Cottolene and beaten eggs. Beat batter with a Dover egg beater three or four minutes until it is

perfectly smooth, creamy and full of bubbles. Pour into hissing-hot, well-greased gem cups and bake in a hot oven thirty to thirty-five minutes. They may also be baked in earthen custard cups. When baked in the latter vessel they will have a glazed appearance.

# **SOUR MILK GRIDDLE CAKES**

2½ cups flour.

1 teaspoon salt.

1 tablespoon Cottolene.

2 cups rich sour milk.

11/4 teaspoons soda.

1 egg lightly beaten.

PROCESS: Mix and sift flour, salt and soda. Add sour milk and beat to a smooth batter. Add Cottolene and well-beaten egg; continue beating until ingredients are thoroughly blended. Batter should be smooth and creamy. Drop by spoonsful on well-greased, hot griddle; grease griddle with melted Cottolene. Cook on one side and, when light and covered with bubbles, turn and cook on the other side.

# **WAFFLES**

3½ cups flour.

2 tablespoons baking powder.

1 teaspoon salt.

2 cups milk.

Yolks 4 eggs.

Whites 4 eggs.

1 tablespoon melted Cottolene.

PROCESS: Mix and sift dry ingredients, add milk gradually, beating constantly. Add Cottolene, yolks of eggs well-beaten and whites of eggs beaten stiff. Beat mixture thoroughly. Cook in well-greased, hot waffle iron (use melted Cottolene for greasing waffle iron), browning first on one side, then turn iron and brown on the other. Serve with maple or lemon syrup.

# **GERMAN COFFEE CAKE**

1 cup scalded milk.

3 tablespoons Cottolene.

<sup>1</sup>/<sub>3</sub> cup sugar.

½ teaspoon salt.

1 compressed yeast cake dissolved in ¼ cup lukewarm water.

1 egg well beaten.

½ cup seeded and shredded raisins.

Flour.

[183]

PROCESS: Put Cottolene, sugar and salt in mixing bowl; add scalded milk. When lukewarm add dissolved yeast cake, beaten egg and sufficient flour to make a very thick batter. Beat thoroughly until mixture is smooth. Add raisins, cover closely and set to rise. When light, spread dough in buttered dripping pan one inch in thickness; cover and let rise again. Before placing in the oven, brush over with beaten egg and cover with the following mixture:

Melt one-third cup butter in a sauce-pan, add one-half cup sugar, mix with one and one-half teaspoons cinnamon. When sugar is partially melted add one and one-half tablespoons flour. Mix well and spread on cake, strew top with blanched and shredded almonds, bake twenty-five minutes in a moderate oven.

# **SALAD ROLLS**

1 cup scalded milk.
1½ cups flour.
3 tablespoons sugar.
½ cup melted Cottolene.
1 teaspoon salt.
2 eggs well beaten.
1 compressed yeast cake dissolved in
¼ cup lukewarm water.
¾ teaspoon grated lemon rind.
Flour.

PROCESS: Put sugar and salt in mixing bowl, pour on scalded milk. When lukewarm add dissolved yeast cake and one and one-half cups flour, beat thoroughly; cover and let rise; when light add melted Cottolene, well beaten eggs, grated lemon rind and just enough flour to knead. Cover and set to rise again; when light turn on a floured board, knead slightly; roll to one-half inch thickness, shape with very small biscuit cutter, then roll each biscuit in the shape of a finger roll. Place on a buttered sheet an inch and one-half apart; set to rise, and bake fifteen minutes in a hot oven. Five minutes before removing from oven, brush over tops with white of one egg slightly beaten, diluted with one tablespoon milk.

### **CINNAMON ROLLS**

2 cups scalded milk.

 $^{2}/_{3}$  cup sugar.

1 compressed yeast cake in ½ cup lukewarm water.

1 teaspoon salt.

4 tablespoons granulated sugar.

3 eggs lightly beaten.

½ teaspoon cinnamon.

<sup>1</sup>/<sub>3</sub> cup Cottolene.

Flour.

[184]

PROCESS: Prepare a sponge when scalded milk is lukewarm by adding two cups flour and dissolved yeast cake; beat thoroughly; cover and set to rise. When light, add well beaten eggs, Cottolene worked to a creamy consistency, sugar, salt and flour enough to knead (about six and one-half cups). Knead until smooth and elastic. Roll out to one-fourth inch thickness, spread generously with soft butter, sprinkle thickly with sugar and cinnamon, mixed and sifted. Roll like jelly roll; cut off slices one-half inch thick; set them close together, cut side down, in a greased dripping pan. Brush between rolls with melted Cottolene, cover and set to rise. When light, bake thirty minutes in a moderate oven, remove from oven and brush over with white of egg diluted with two tablespoons cold milk. Return to oven to brown; repeat, to make them glossy.

# **BLUEBERRY TEA CAKE**

3 tablespoons Cottolene.

½ cup sugar.

1 egg.

 $2^2/_3$  cups bread flour.

4 teaspoons baking powder.

1 teaspoon salt.

1 cup milk.

3/4 cup berries.

PROCESS: Cream Cottolene, add sugar gradually, stirring constantly. Add egg beaten thick and light. Mix and sift flour (except three tablespoons), baking powder and salt; add to first mixture alternately with milk. Sprinkle remaining flour over berries and fold them in quickly. Bake in well greased shallow pan thirty minutes in a moderate oven. Serve hot with Hard Sauce or cream, or with butter.

# **DOUGHNUTS**

3 eggs.

 $1^{1}/_{3}$  cups sugar.

3 tablespoons Cottolene.

5 cups bread flour.

1 teaspoon nutmeg.

2 teaspoons salt.

11/4 cups sour cream.

1½ teaspoons soda.

PROCESS: Beat eggs very light without separating the whites and yolks; add sugar gradually, beating constantly; add Cottolene and continue beating. Mix and sift flour, nutmeg, salt, and soda, add alternately to first mixture with sour cream. Chill dough, then toss on a slightly floured board, roll to one-half inch thickness; shape[185] with cutter and fry in deep, hot Cottolene. Drain on soft brown paper. When cool, sprinkle with powdered sugar.

# **CRULLERS**

4 tablespoons Cottolene.

1¼ cup sugar.

2 eggs.

4 cups flour.

½ teaspoon nutmeg.

4 teaspoons baking powder.

½ teaspoon salt.

3/4 cup milk.

1/4 cup Sherry wine.

Cinnamon and powdered sugar.

PROCESS: Cream the Cottolene, add sugar gradually, beating constantly. Add yolks beaten thick and light, and whites beaten stiff and dry. Mix and sift flour, salt, nutmeg and baking powder, add to first mixture alternately with milk; add Sherry wine. Turn onto a well-floured board and pat and roll to one-eighth inch thickness. Cut in pieces three inches long by two and

one-half inches wide, make four parallel gashes lengthwise of each cruller, at equal distances apart; lift each by running fingers through gashes and drop carefully into hot Cottolene; turn when they rise to top of fat. When cooked, drain on brown paper and sprinkle with powdered sugar mixed with a little cinnamon.

# FRIED OYSTERS (IN CRACKER MEAL)

Wash the desired number of New York Counts, using one cup cold water to a quart of oysters. Drain and dry them between crash towels. Sprinkle with salt and pepper, dredge with flour and dip them, one at a time, in egg, diluted with two tablespoons cold water to each egg. Then dip in fine cracker meal. It is very important that each oyster is well covered with crumbs. Fry in deep hot Cottolene to a golden brown. Drain on brown paper, garnish with stuffed olives and sprays of parsley.

# **FRIED OYSTERS (IN BATTER)**

Follow directions in the foregoing recipe, and dip oysters in batter (see next page). Fry in deep hot Cottolene, turn occasionally. Drain and serve on folded napkin, garnished with curled celery and slices of lemon rind dipped in finely chopped parsley.[186]

#### **BATTER**

1 cup bread flour.

½ teaspoon salt.

½ teaspoon celery salt.

<sup>1</sup>/<sub>8</sub> teaspoon pepper.

2 eggs.

3/4 cup milk.

PROCESS: Mix and sift dry ingredients; add milk slowly, beating constantly until batter is smooth. Beat eggs thick and light, cut and fold them into batter. Beat thoroughly and dip the drained and dried oysters into batter, one by one, and fry in deep, hot Cottolene.

#### **COD FISH BALLS**

1 cup "picked up" codfish.

 $2^2/_3$  cups potatoes.

1 egg well beaten.

1 tablespoon butter.

Few grains pepper.

PROCESS: Wash fish and cover with cold water; let stand several hours, "pick up" in small pieces. Wash, pare and cut potatoes in small cubes, measure them, soak in cold water for an hour; cook with fish in boiling water until potatoes are soft. Drain through a sieve until quite dry; return to sauce-pan in which they were cooked, mash thoroughly that there may be no lumps left in potatoes. Add butter, egg and pepper. Beat with a slotted wooden spoon until very light. Season with salt if necessary. Take up by rounded tablespoons, place in croquette basket and fry one minute in deep hot Cottolene (frying six fish balls at a time); drain on brown paper. Allow fat to reheat between fryings.

# MAÎTRE D'HÔTEL BUTTER

PROCESS: Cream four tablespoons butter with a wooden spoon; add one-half teaspoon salt, one-eighth teaspoon pepper and a few grains cayenne, in the order given; also one-half tablespoon finely chopped parsley, and three-fourths tablespoon lemon juice, drop by drop, beating constantly. This is used as a dressing for certain kinds of fish.

[187]

# **INDEX**

```
Alabama Salad 50
Ambrosia 27
Anise Seed Wafers 27
Apple, Baked 160
Baked and Stuffed with Figs 138
Cake with Lemon Sauce 37
Crab, Spiced 147
and Date Salad 174
Pie (Plain Paste) 124
Rings <u>173</u>
Sauce, Chantilly 17
Sauce, Spiced 38
Thorn <u>171</u>
Apricot Dumplings <u>161</u>
Frozen 117
Sauce, Dried 46
Asparagus, Cream of 66
Salad 72
Tips in Croustades 85
with Butter Sauce 70
Banana Baked (Sultana Sauce) 60
Fritters 126
Sauce 24
Beans, Boiled, White <u>39</u>
String, Buttered 36
```

```
String, Salad 91
Stringless, with Bacon 67
Béchamel Sauce 85
Beef, Boiled 23
Corned, boiled with Vegetables 73
Braised 139
Fillets, Pan Broiled 108
Fillet Roast 125
Pot Roast 166
Rolled Rib Roast 146
Spiced 114
Tongue, Braised 29
Beets, Buttered 143
in Drawn Butter 92
Pickled 136
Biscuit, Baking Powder 180
Little Cream 180
Tea 158
Blackberry Roly-Poly 112
Blueberry Pie 99
Steamed Pudding 96
Tea Cake 184
Bluefish à la Creole 66
Bouillon, Chicken 54
Clam 57
Tomato <u>32</u>, <u>97</u>
Brandy Snaps 179
Sauce <u>172</u>
Bread, Biscuit Tea 158
Corn, Thin 95
Croutons <u>87</u>
Crusts 44
Graham 164
Rings, Imperial 100
Sandwiches (Nut Bread) 152
Sticks <u>15</u>, <u>150</u>
```

```
Broth, Standard 32
Brussels Sprouts <u>34</u>
Cabbage, Cream Cold Slaw 168
New Salad 102
Peggy's Sour 58
Relish 20, 63
Salad 36
Scalloped <u>140</u>
Cakes, Anise Seed Wafers 27
Apple Cake 37
Bride's Cake 175
Chocolate Jumbles 42
Chocolate Layer 177
Chocolate Nut 18
Chocolate, Rich 106
Cocoanut 56
Cocoanut Cubes 18
Coffee Cake, German 182
Corn Starch Loaf 68
Fruit Cake, Twelve Pound <u>175</u>
Griddle (Sour Milk) 182
Marble 64
New England Election 176
Nut and Raisin 92
Peach, with Sweetened Cream 132
Raisin Cakelets 178
Seed Cakes 177
Spanish Layer 74
Strawberry Shortcake 59
Sultana 118
Tea Cake, Blueberry 184
Twelve Pound Fruit 175
Valentine Cakes 177
White Nut 102
Cake Frostings (see Frostings)
Canapés, Cheese 81
Nova Scotia 108
Nut and Olive 142
Shrimp Cocktail 134
```

```
Smoked Sturgeon <u>57</u>
Tomato <u>119</u>
Caramel Frosting with Nuts 93
Carrot, Cream of 166
Carrots in Cream Sauce 72
Cauliflower à la Béchamel 111
Salad 132
with Cheese Sauce 95, 132
Celery, Creamed 29, 151
Salads (See under Heading Salad)
Cheese, Balls <u>52</u>, <u>99</u>, <u>114</u>
Butter Thins 97
Canapé 81
Cottage 124
[188]Fingers 141
and Pimento Salad 26
Sauce 96
Soufflé 58
Cherry, Duff 88
Pie <u>80</u>
Punch 83
Roly-Poly 85
Sauce 86
Chicken Bouillon Chantilly <u>54</u>
Broiled 110
Consommé (See under Heading Consommé)
Dumplings 47
Fricassee 54
Fried <u>131</u>, <u>137</u>
Pressed 104
Stewed 47
Stew with Tea Biscuits 157
Chili Sauce 98
Chive Sauce (See under Heading Sauce)
Chocolate Cake (See under Cakes)
```

```
Hot Sauce (Ice Cream) 18
Chowder, Corn 25
Clam, Bouillon 57
and Tomato Consommé 142
Cocktail, Grape Fruit 32
Oyster <u>49</u>, <u>169</u>
Shrimp 134
Cocoanut Cake 56
Cubes 18
Cod, Boiled Fresh 135
Fish Balls 186
Coffee, Boiled 30
Cake, German 182
Café au Lait (Iced) 99
Iced 93
Noir 21
Consommé, Chicken (Cold) 90
Chicken, with Macaroni Rings and Tomatoes 35
Chicken, with Poached Egg Yolks 84
Clam and Tomato 142
Clear 149
Duchess 15
with Barley 173
with Egg Balls 19
Princess 78
Printaniere 100
with Rice Balls 149
au Riz 113
with Vegetables 94
Cookies <u>178</u>, <u>179</u>
Corn, Bread, Thin 95
Chowder 25
Fritters <u>63</u>, <u>132</u>
Green, Pudding 105
Stewed Dried 48
Stewed with Tomatoes 129
Sweet, Boiled 117
```

```
Sweet, New England Style 154
Corned Beef, with Vegetables 73
Cottage Cheese 124
Peach Pudding 115
Pudding, Steamed <u>24</u>
Cottolene, How to Use <u>6</u>, <u>7</u>
What It Is 5
Crab Meat 15
Cranberry Jelly <u>154</u>
Tarts <u>174</u>
Cream Biscuit 180
Dressing 50, 168
Fruit Rolls 180
Gravy <u>131</u>
Salad Dressing 105
Sauce <u>151</u>, <u>155</u>
Croquettes, Sweet Potato <u>52</u>
Croutons <u>44</u>, <u>87</u>
Crullers 185
Cucumber Baskets 117
Culinary Hints 12
Currant Jelly Sauce <u>36</u>
Pie 83
Pudding, Steamed 46
Custard Pie 72
Dandelion, Greens <u>76</u>
Salad 73
Desserts (See under Heading Fruits)
Doughnuts 184
```

```
Drawn Butter Sauce 92, 156
Dressing, Cream 50, 168
French <u>79</u>, <u>83</u>, <u>172</u>
Mayonnaise 79
Relish 64
Salad (Boiled) 98
Salad (Cream) 105
Duck, Roast (with stuffing) 170
Dumplings, Apricot 161
Chicken 47
Peach 129
Egg Balls 19
Sauce <u>95</u>, <u>135</u>
and Watercress Salad 48
Egg Plant, Fried 140
Sauté with Fine Herbs 41
Stuffed 163
Endive, Celery and Green Pepper Salad 17
Dressed 129
French 34
Fig Pudding 165
Figs in Sherry Jelly 92
Fish, Bass, Black, Baked 94
Bass, Sea, Breaded 19
Blue, à la Creole 66
Cod, Boiled, Fresh 135
Codfish Balls 186
Finnan Haddie, Broiled 58
Halibut, Baked 62
Halibut, Boiled (Cold) 116
Lake Trout, in Paper Bag 33
Perch, Fried 84
Sauce, a l'Italienne 33
Sauce, Tartare 84
```

```
[189]White, Planked 49
French Dressing 79, 83, 172
French Fried Potatoes 117
Fricassee of Chicken <u>54</u>
Tomato <u>50</u>
Fritter, Banana 126
Corn 63, 132
Batter (Egg Plant) 140
Parsnip 167
Pineapple 45
Frostings, Boiled 56
Caramel with Nuts 93
Maple 103
Milk <u>176</u>
Fruits, Ambrosia 27
Apples (See under Heading Apples)
Apricots, Frozen 117
Cantaloupe à la Mode 113
Crab Apples, Spiced 147
Cranberry Jelly 154
Figs in Sherry Jelly 92
Grape Fruit Cocktail 32
Peaches (Sliced) 120
Pineapple Fritters 45
Raspberry Whip 102
Rhubarb, Stewed 64
Rhubarb Tarts 52
Strawberries, Frozen 67, 74
Watermelon with Sherry Sauce 100
Ginger Cakes, Plain 179
Goose, Roast 16
Graham Bread and Sandwiches 164
Muffins 181
Plum Pudding 148
Pudding, Steamed 61
```

```
Grandma's Bread Stuffing 154
Grape Fruit Cocktails 32
Salad 52
Gravy, Cream 131
Brown <u>146</u>
Griddle Cakes 182
Guinea Fowl, Roast 40
Halibut, Baked 62
Boiled (Cold) 116
Ham, Baked 51
Hamburg Roast 81
Hard Sauce 161
Hints, Culinary 11, 12
Horse-Radish Sauce 51, 120
Ices, Orange 42
Raspberry 113
Ice Cream, Peach <u>106</u>, <u>109</u>
Sauce, (Hot Chocolate) 18
Vanilla <u>17</u>
Imperial Rings 100
Sticks 15
Introductory 3, 4
Lake Trout in Paper Bag 33
Lamb, Breast of, Stuffed and Roasted 35
Chops, Breaded 78
Shoulder of, Roast 87
Stuffing 36
```

```
Lemon Pie 20
Sauce 37
Lettuce, Head, Dressed 41, 111
Cream of 104
Garden Cress and Onion Salad 120
with Cream Dressing 85
Peppergrass and Onion Salad 109
Radish and Onion Salad 123
Liver, Calf's, Braised 71
Loaf Cake, Corn Starch <u>68</u>
Macaroni with Tomato Sauce 23
Maître D'Hôtel Butter 186
Marble Cake <u>64</u>
Mayonnaise Dressing 79
Measure, How to 10
Meats, Beef (See under Heading Beef)
Calf's Liver Braised 71
Ham, Baked 51
Hamburg Roast 81
Hearts Stuffed with Vegetables 101
Lamb (See under Heading Lamb)
Mutton Chops, Breaded 60
Mutton, Boiled Leg 162
Ox Joints en Casserole 25
Pork (See under Heading Pork)
Poultry (See Poultry)
Sausage, Summer (Appetizer) 125
Steak, Flank, Stuffed and Braised 75
Tongue, Braised Beef 29
Tongue, Boiled 97
Veal (See under Heading Veal)
Venison, Roast 150
Meringue, (Lemon Pie) 21
```

```
Mint Sauce 88
Muffins, Corn 181
Graham <u>181</u>
Popovers 181
Wheat <u>181</u>
Mushroom Sauce 167
Mutton, Leg, Boiled 162
Chops, Breaded 60
Noodle Soup 22
Nut and Olive Canapé 142
and Prune Salad 55
Bread Sandwiches 152
Cakes <u>18</u>, <u>92</u>, <u>102</u>
Olive and Nut Canapés 142
Sauce <u>170</u>
Onion, Bermuda with Buttered Sauce 29
Cream of 157
Creamed 155
and Pepper Salad 127
au Gratin 17
with Cream 48
[190]Parsley <u>167</u>
Orange Ice 42
Sauce <u>126</u>
Ox Joints en Casserole 25
Oysters, Cocktail 49, 169
Fried (in Batter) 185
Fried (in Cracker Meal) 185
on Half Shell 14
Soup <u>162</u>
Parsnip Fritters <u>167</u>
Mashed 45
```

```
Sautéd in Butter 26
Paste, Plain 124
Rich <u>127</u>
Pea, Cream of 122
Green, and Carrots in Cream Sauce 82
Green 79
and Onions, French Style 109
Peach Cake with Sweetened Cream 132
Cottage Pudding 115
Duff 141
Dumplings 129
Ice Cream <u>106</u>, <u>109</u>
Pudding, steamed 136
Sliced 120
Pear Salad 115
Perch, Fried 84
Picalilli 143
Pie, Apple <u>124</u>
Blueberry 99
Cherry 80
Cranberry Tarts 174
Currant 83
Custard 72
Lemon 20
Mock Cherry 144
Mock Mince 127
Plain Paste 124
Pumpkin 156
Raisin 50
Rhubarb 48
Rich Paste 127
Squash 39, 158
Pigeon, Young, Stuffed and Braised 69, 70
Pineapple Fritters 45, 46
Plum Pudding 172
Pudding, Graham 148
```

```
Pudding, Yankee 30
Popovers 181
Pork, Roast 173
Shoulder of, Roast 38
Tenderloin, Lyonnaise 160
Potato, Aurora 63
Baked <u>140</u>
Balls 123
Boiled 135
Browned 167
Carlsbad 108
Chateau 67
Erin 39
Franconia 147
French Fried 117
Fried Whole 61
on Half Shell 58
à l'Italienne 114
Lattice 105
New, Creamed 120
New, with Chive Sauce 78
New, with New Peas 88
Norwegian 20
Parsley <u>95</u>, <u>125</u>
Puff 101
Roast, New 82
Roses 111
Salad 98
Saratoga Chips 91
Scalloped <u>160</u>
Shredded 85
Soufflé 41
Soup 38, 134
Stuffed 129
Potatoes, Sweet, Baked 174
Browned 138
Croquettes <u>52</u>
Glazed 171
Mashed 151
Southern Style <u>36</u>
```

Poultry, Chicken (See under Heading Chicken)

```
Duck, Roast 170
Goose, Roast 16
Guinea Fowl, Roast 40
Pigeon, Young (Stuffed and Braised) 69
Turkey, Roast 153
Prune and Nut Salad <u>55</u>
Pudding, Apricot Dumplings 161
Blackberry, Roly-Poly 112
Blueberry, Steamed 96
Cherry Duff 88
Cherry Roly-Poly 85
Cottage Pudding, Steamed 24
Currant, Steamed 46
Fig 165
Graham, Steamed 61
Green Corn 105
Peach (See under Heading Peach)
Plum (See under heading Plum)
Raspberry Whip 102
Rice, Eggless 34
Rice, with Pineapple, Frozen 152
Steamed Snow Balls 168
Thanksgiving 155
Pumpkin Pie 156
Punch, Cherry 83
Raisin Cakelets 178
and Nut Cake 92
Pie 50
Raspberry Ice 113
Whip <u>102</u>
Relish, Cabbage 20, 63
Dressing 64
Rhubarb Pie 48
Sauce 41
[191]Stewed 64
Tarts 52
```

```
Rice, Balls 28
Boiled 26
Cream of 75
Pudding, Eggless 34
au Gratin 71
Frozen, with Pineapple 152
Savory 163
Spanish 45
Rich Paste 127
Rolls, Cinnamon 183
Cream Fruit 180
Salad <u>183</u>
Romaine with French Dressing 140
Salads, Alabama 50
Apple and Date 174
Asparagus 72
Bean (String) 91
Bermuda 161
Cabbage 36
Cauliflower <u>132</u>
Celery 39
Cheese and Pimento <u>26</u>
Chiffonade 23
Dandelion <u>73</u>
Endive, Celery and Green Pepper 17
Escarolle 147
Florida 29
Garden Cress with Orange 82
Grape Fruit 52
Hawaiian 171
June 79
Lettuce (See under Heading Lettuce)
Lima Bean 164
New Cabbage 102
November 158
Pear 115
Pepper and Fruit <u>151</u>
Pepper and Onion 127
Potato 98
Prune and Nut 55
Red Cabbage, Celery and Onion 46
```

```
Rolls 183
Spinach 70
Stuffed Tomato 144
Tomato 105
Tomato and Onion 96
Watercress and Egg 48
Salad Dressing (see Dressing)
Sandwiches, Graham Bread 164
Nut Bread 152
Saratoga Chips 91
Sauce, Apple, Spiced 38
Apricot, Dried 46
Banana 24
Béchamel 85
Brandy 172
Brown Gravy 146
Brown 82
Brown Sugar <u>148</u>
Caper 163
Cheese 96
Cherry 86
Chili 98
Chive 79
Chive Butter <u>165</u>
Cream Gravy 131
Cream 151, 155
Creamy 112
Creole 122
Currant Jelly 36
Drawn Butter 92, 156
Egg 95, 135
Foamy <u>96</u>, <u>141</u>
Giblet 154
Golden 102
Hard 161
Hot Chocolate (Ice Cream) 18
Hot Horse Radish 51
Horse Radish (Whipped Cream) 120
Italienne 33
Lemon 37
Mint <u>88</u>
```

```
Mushroom 167
Olive <u>170</u>
Orange 126
Rhubarb 41
Sherry <u>100</u>, <u>130</u>
Signora <u>60</u>
Strawberry 74
Sultana 61
Tartare 84
Tomato 23
Vanilla 136
Viennaise 110
Vinaigrette 116
Wine 150
Sausage, Summer (Appetizer) 125
Sherry Sauce 100, 130
Short Cake, Strawberry <u>58</u>
Shrimp Cocktails 134
Slaw, Hot 155
Kole <u>138</u>
Cream, Cold 168
Snow Balls, Steamed <u>168</u>
Soufflé, Cheese 58
Potato 41
Soups, Almond, Cream of 169
Asparagus, Cream of 66
Carrot, Cream of 166
Chicken Bouillon, Chantilly 54
Clam Bouillon <u>57</u>
Consommés (See under Heading Consommés)
Corn Chowder 25
Lettuce, Cream of 104
Noodle 22
Onion, Cream of 157
Oyster 162
Pea, Cream of 122
Potato 134
Potato, Scotch 38
```

```
Rice, Cream of 75
Spanish <u>62</u>
[192]Spinach, Cream of 69
Spring 44
Tomato Bouillon 32, 97
Tomato <u>40</u>
Vegetable 137
Spinach Cream of 69
with Cream 123
with Deviled Eggs <u>55</u>
Salad <u>70</u>
Squash, Baked 144
Pie <u>39</u>, <u>158</u>
Steamed 120, 163
Steak, Flank, Stuffed and Braised 75
Stew, Chicken, with Tea Biscuits 157
Strawberries, Frozen 67, 74
Sauce <u>74</u>
Short Cake <u>59</u>
Stuffing, Bread, Grandma's 154
Black Bass 94
Fish 34
Hearts <u>101</u>
Lamb 36
Pigeon 70
Potato and Nut 16
Roast Duck 170
Sturgeon, Canapé, Smoked 57
Succotash 114
Sultana Cake 118
Sauce 61
Sweet Potatoes, Southern Style 36
Croquettes <u>52</u>
Swiss Chard, with Bacon 88
```

```
Table of Measures 10
Time, for Cooking 11
Tartare Sauce <u>84</u>
Tarts, Cranberry 174
Rhubarb 62
Tea Biscuit <u>158</u>
Iced 80
Spiced (Iced) 106
Thanksgiving Pudding <u>155</u>
Timbales, Swedish 15
Time-tables for Cooking, Baking, Frying, etc. 11
Tomato, Baked 147
Bouillon <u>32</u>, <u>97</u>
Broiled <u>98</u>, <u>126</u>
Canapé 119
and Clam Consommé 142
Fricassee 50
Salad (See Heading Salad)
Sauce 23
Scalloped 135
Soup <u>40</u>
Stewed 20
Stuffed 138
Tongue, Boiled 97
Braised Beef 29
Turkey, Roast 153
Turnips in Cream Sauce 129
Valentine Cake <u>177</u>
Vanilla Ice Cream <u>17</u>
Sauce 136
Veal Breast of, Roasted 45
```

```
Loaf 91, 119
Pot Pie with Baked Dumplings <u>143</u>
Shoulder, Braised 122
Spanish Style 128
Vegetables, Asparagus 70, 85
Beans (See Heading Beans)
Beets (See Heading Beets)
Brussels Sprouts 34
Cabbage (See under Heading Cabbage)
Carrots and Turnips in Cream Sauce 72
Cauliflower (Cheese Sauce) 95
Cauliflower à la Béchamel 111
Celery, Creamed 29, 151
Corn (See under Heading Corn)
Cucumber Baskets 117
Dandelion Greens 76
Egg Plant (See under Heading Egg Plant)
Endive 34, 129
Garden Cress with Orange 82
Lettuce with Cream Dressing 85
Lettuce, Dressed, Head 41, 111
Onions (See under Heading Onions)
Parsnips, Mashed 45
Parsnips, Sautéd in Butter 26
Peas (See Heading Peas)
Picalilli 143
Potatoes (See under Heading Potatoes)
Rice (See under Heading Rice)
Romaine with French Dressing 140
Slaw (See Cabbage)
Soup 137
Spinach (See Spinach)
Squash (See Squash)
Succotash 114
Swiss Chard, with Bacon 88
Tomatoes (See under Heading <u>Tomatoes</u>)
Turnips in Cream Sauce 129
Venison, Roast 150
Wafers, Anise Seed 27
Waffles 182
```

Watermelon with Sherry Sauce 100
Wheat Muffins 181
Whitefish, Planked 49
Yankee Plum Pudding 30

## **Transcriber's Notes:**

Obvious punctuation errors repaired.

Varied spacing and hyphenation retained. This includes "shortcake" and "short cake," "peppergrass" and "pepper grass," "grapefruit," "grape-fruit" and "grape fruit," etc.

Page 189, Index, "Mint Sauce" was moved from after "Measure, How to" to after "Meringue"

The remaining corrections made are indicated by dotted lines under the corrections. Scroll the mouse over the word and the original text will <u>appear</u>.